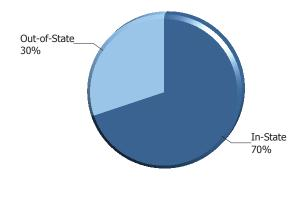
The Citadel: Enrollment by Residency



Out-of-State

In-State

Residency	In-State	Out-of-State	Total
Active Duty Students	40		40
Cadets	298	119	417
CSI Students	79	134	213
Evening Undergraduate Students	170	40	210
Fifth Year Day Students	14	9	23
Freshman Athletes	7	12	19
Graduate Students	609	197	806
Transient Students	5	25	30
Veteran Students (Day)	21		21
Total of Residency	1243	536	1779

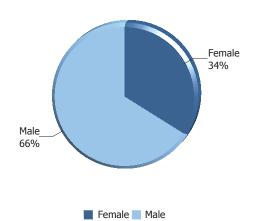
	SC Resident	17
Total		40
In-State	Resident Exception: Covered Individuals Receiving Veterans GI Bill Chapter 30 and 33 Education Benefits	13
	Resident Exception: Full-time Employee and their Dependents	1
	Resident Exception: Military Personnel and their Dependents	3
	Resident Exception: Retired Persons and their Dependents	1
	Resident Exception: Scholarships Approved by Boards of Trustees	14
	SC Resident	26
Out-of- State	Non SC Resident	11
Total		41
In-State	SC Resident	79
Out-of- State	Non SC Resident	13
Total		21
In-State	Resident Exception: Covered Individuals Receiving Veterans GI Bill Chapter 30 and 33 Education Benefits	4
	Resident Exception: Full-time Employee and their Dependents	1
	SC Resident	16
Out-of- State	Non SC Resident	40
Total		21
In-State	SC Resident	14
Out-of- State	Non SC Resident	9
Total		23
T. CL.L.	SC Resident	7
In-State	SC Resident	/
	Out-of-State Total In-State Out-of-State Total In-State Out-of-State Total In-State Out-of-State Total In-State	Total In-State Resident Exception: Covered Individuals Receiving Veterans GI Bill Chapter 30 and 33 Education Benefits Resident Exception: Full-time Employee and their Dependents Resident Exception: Retired Persons and their Dependents Resident Exception: Scholarships Approved by Boards of Trustees SC Resident Out-of-State Non SC Resident In-State SC Resident Non SC Resident In-State Resident Exception: Covered Individuals Receiving Veterans GI Bill Chapter 30 and 33 Education Benefits Resident Exception: Full-time Employee and their Dependents SC Resident Out-of-State Non SC Resident In-State SC Resident Out-of-State Non SC Resident Non SC Resident

The Citadel: Enrollment by Residency

Freshman Athletes	Total		19		
Graduate Students	In-State	Resident Exception: Covered Individuals Receiving Veterans GI Bill Chapter 30 and 33 Education Benefits	2		
		Resident Exception: Faculty and Administration Employees and their Dependents	4		
		Resident Exception: Full-time Employee and their Dependents	4		
		Resident Exception: Military Personnel and their Dependents	1		
		Resident Exception: Scholarships Approved by Boards of Trustees	2		
		SC Resident	596		
Out-of- State					
	Total		806		
Transient Students	In-State	SC Resident	5		
	Out-of- State	Non SC Resident	25		
	Total		30		
Veteran Students (Day)	In-State	Resident Exception: Covered Individuals Receiving Veterans GI Bill Chapter 30 and 33 Education Benefits	5		
		SC Resident	16		
	Total		21		
Total			1779		

^{*} Off campus cadets include cadets studying abroad, studying away in the US, and those serving an internship.

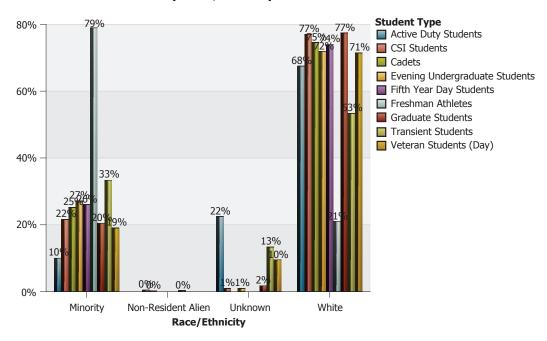
The Citadel: Enrollment by Gender



Gender	Female	Male	Total
Active Duty Students	3	37	40
Cadets	41	376	417
CSI Students	41	172	213
Evening Undergraduate Students	64	146	210
Fifth Year Day Students	1	22	23
Freshman Athletes		19	19
Graduate Students	437	369	806
Transient Students	15	15	30
Veteran Students (Day)	1	20	21
Total of Gender	603	1176	1779

^{*} Off campus cadets include cadets studying abroad, studying away in the US, and those serving an internship.

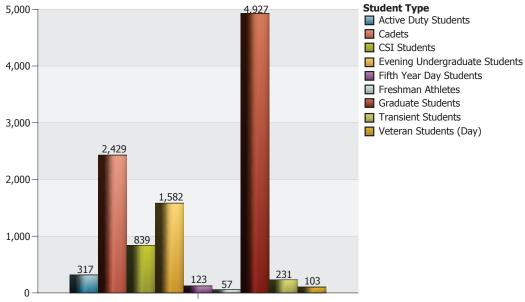
The Citadel: Enrollment by Race/Ethnicity



Race/Ethnicity	American Indian or Alaskan Native	Asian	Black or African American	Hispanic	More Than 1 Race	Native Hawaiian or Pacific Islander	Non- Resident Alien	Unknown	White	Total
Active Duty Students			1	1	2			9	27	40
Cadets		7	39	37	22		1		311	417
CSI Students	2	4	10	20	10		1	2	164	213
Evening Undergraduate Students	2	7	19	18	10	1		2	151	210
Fifth Year Day Students			1	3	2				17	23
Freshman Athletes			10	4	1				4	19
Graduate Students	1	15	87	34	27	1	3	14	624	806
Transient Students		2	2	5	1			4	16	30
Veteran Students (Day)			1	3				2	15	21
Total of Race/Ethnicity	5	35	170	125	75	2	5	33	1329	1779

^{*} Off campus cadets include cadets studying abroad, studying away in the US, and those serving an internship.

The Citadel: Credit Hours and Full-time Equivalency (FTE) Data by Student Type

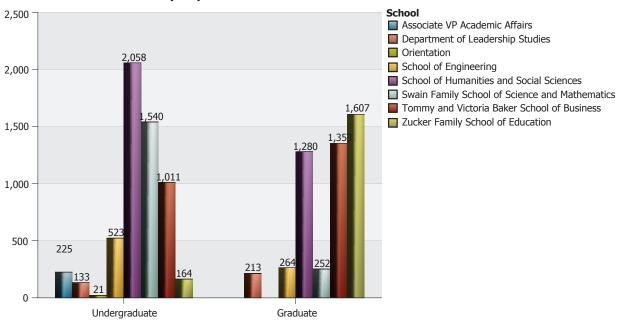


Credit Hours

	Credit Hours	FTE
Active Duty Students	317	26.42
Cadets	2,429	202.42
CSI Students	839	69.92
Evening Undergraduate Students	1,582	131.83
Fifth Year Day Students	123	10.25
Freshman Athletes	57	4.75
Graduate Students	4,927	547.44
Transient Students	231	19.25
Veteran Students (Day)	103	8.58
Total	10,608	1,020.86

^{*} Off campus cadets include cadets studying abroad, studying away in the US, and those serving an internship.

The Citadel: Credit Hours by Department



Department and Subject Area		1 Lower Division	2 Upper Division	3 Graduate	Total
Accounting and Finance	Accounting	108			108
	Finance, General		120		120
	Total of Department	108	120		228
Associate VP Academic Affairs	Multi/Interdisciplinary, Other		78		78
	Natural Sciences		147		147
	Total of Department		225		225
Biology	Biology and Biological Science	1	4	27	32
	Total of Department	1	4	27	32
Chemistry	Chemistry	35			35
	Total of Department	35			35
Civil and Environ Engineering	Civil Engineering	63	254	33	350
	Total of Department	63	254	33	350
Criminal Justice	Crim Just and Law Enf Admin	99	312	87	498
	Homeland Secuity		48		48
	Sociology	84			84
	Total of Department	183	360	87	630
Cyber and Computer Sciences	Computer and Info Sciences	102		84	186
	Total of Department	102		84	186
Elect and Computer Engineering	Electrical & Electronics Eng	2	36	9	47
	Total of Department	2	36	9	47
Engineer Leadrshp and Prg Mgmt	Project Management			201	201
	Total of Department			201	201
English	Communication, General	114			114
	English Language and Lit	36	6	45	87
	Film/Cinema Studies	24			24
	Fine Arts & Art Studies, Other		261		261
	Total of Department	174	267	45	486

The Citadel: Credit Hours by Department

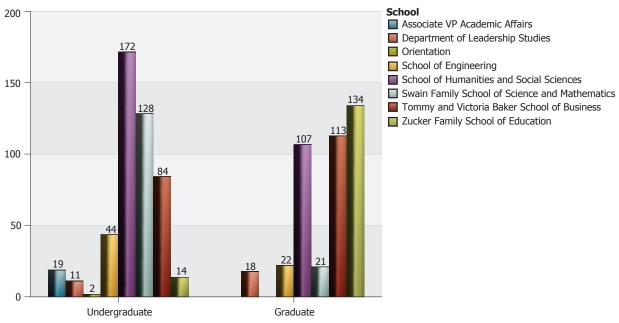
Department and Subject Area		1 Lower Division	2 Upper Division	3 Graduate	Total
Health and Human Performance	Kinesiology and Exer Science	216	10	141	367
	Phys Ed Teaching and Coaching		105		105
	Total of Department	216	115	141	472
History	History		9	3	12
	History Other	78			78
	Military History			114	114
	Total of Department	78	9	117	204
ntelligence and Security Stud	Intelligence, General	105	177	174	456
	Total of Department	105	177	174	456
eadership	Liberal Arts and Sciences	133			133
	Organizational Leadership			213	213
	Total of Department	133		213	346
Management & Entrepreneurship	Business Admin & Mgmt, General	186	258		444
	Entrepreneurship/Entre Studies		75		75
	Total of Department	186	333		519
Marketing Supply Chain & Econo	Business/Managerial Economics	87			87
	Logistics, Materials, and Supp		105		105
	Marketing/Marketing Mgmt, Gen		72		72
	Total of Department	87	177		264
Mathematical Sciences	Mathematics	988			988
	Total of Department	988			988
Mechanical Engineering	General Engineering			3	3
	Mechanical Engineering	33	135	18	186
	Total of Department	33	135	21	189
Modern Language Lit and Cult	Chinese Language and Lit	114	102		216
	French Language and Lit	33			33
	Spanish Language and Lit	156			156
	Total of Department	303	102		405
Orientation	Liberal Arts and Sciences	21			21
	Total of Department	21			21
Physics	Physics	37			37
	Total of Department	37			37
Political Science	Anthropology	66		9	75
	Political Sci and Government		126	105	231
	Total of Department	66	126	114	306
Psychology	Psychology	108		743	851
	Total of Department	108		743	851
Swain Family Department of Nursing	Registered Nursing/Reg Nurse	42			42
	Total of Department	42			42
Fommy and Victoria Baker School of Business	Business Admin & Mgmt, General			1,353	1,353
	Total of Department			1,353	1,353

The Citadel: Credit Hours by Department

Department and Subject Area		1 Lower Division	2 Upper Division	3 Graduate	Total
Zucker Family School of Education	Earth Science Teacher Educ	104			104
	Educational/Instructional Tech			57	57
	Higher Education			9	9
	Secondary Ed and Teaching	21	39	1,491	1,551
	STEM Education			50	50
	Total of Department	125	39	1,607	1,771
Total Overall		3,196	2,479	4,969	10,644

^{*} Data includes consortium hours.

The Citadel: Full-time Equivalency (FTE) Data by Department



Department and Subject Area		1 Lower Division	2 Upper Division	3 Graduate	Total
Accounting and Finance	Accounting	9.00			9.00
	Finance, General		10.00		10.00
	Total of Department	9.00	10.00		19.00
Associate VP Academic Affairs	Multi/Interdisciplinary, Other		6.50		6.50
	Natural Sciences		12.25		12.25
	Total of Department		18.75		18.75
Biology	Biology and Biological Science	0.08	0.33	3.00	3.42
	Total of Department	0.08	0.33	3.00	3.42
Chemistry	Chemistry	2.92			2.92
	Total of Department	2.92			2.92
Civil and Environ Engineering	Civil Engineering	5.25	21.17	3.67	30.08
	Total of Department	5.25	21.17	3.67	30.08
Criminal Justice	Crim Just and Law Enf Admin	8.25	26.00	9.67	43.92
	Homeland Secuity		4.00		4.00
	Sociology	7.00			7.00
	Total of Department	15.25	30.00	9.67	54.92
Cyber and Computer Sciences	Computer and Info Sciences	8.50		9.33	17.83
	Total of Department	8.50		9.33	17.83
Elect and Computer Engineering	Electrical & Electronics Eng	0.17	3.00	1.00	4.17
	Total of Department	0.17	3.00	1.00	4.17
Engineer Leadrshp and Prg Mgmt	Project Management			22.33	22.33
	Total of Department			22.33	22.33
English	Communication, General	9.50			9.50
	English Language and Lit	3.00	0.50	5.00	8.50
	Film/Cinema Studies	2.00			2.00
	Fine Arts & Art Studies, Other		21.75		21.75
	Total of Department	14.50	22.25	5.00	41.75

The Citadel: Full-time Equivalency (FTE) Data by Department

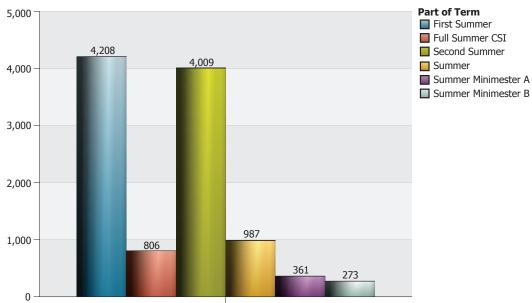
Department and Subject Area		1 Lower Division	2 Upper Division	3 Graduate	Total
Health and Human Performance	Kinesiology and Exer Science	18.00	0.83	15.67	34.50
	Phys Ed Teaching and Coaching		8.75		8.75
	Total of Department	18.00	9.58	15.67	43.25
listory	History		0.75	0.33	1.08
	History Other	6.50			6.50
	Military History			12.67	12.67
	Total of Department	6.50	0.75	13.00	20.25
Intelligence and Security Stud	Intelligence, General	8.75	14.75	19.33	42.83
	Total of Department	8.75	14.75	19.33	42.83
Leadership	Liberal Arts and Sciences	11.08			11.08
	Organizational Leadership			23.67	23.67
	Total of Department	11.08		23.67	34.75
Management & Entrepreneurship	Business Admin & Mgmt, General	15.50	21.50		37.00
	Entrepreneurship/Entre Studies		6.25		6.25
	Total of Department	15.50	27.75		43.25
Marketing Supply Chain & Econo	Business/Managerial Economics	7.25			7.25
	Logistics, Materials, and Supp		8.75		8.75
	Marketing/Marketing Mgmt, Gen		6.00		6.00
	Total of Department	7.25	14.75		22.00
Mathematical Sciences	Mathematics	82.33			82.33
	Total of Department	82.33			82.33
Mechanical Engineering	General Engineering			0.33	0.33
	Mechanical Engineering	2.75	11.25	2.00	16.00
	Total of Department	2.75	11.25	2.33	16.33
Modern Language Lit and Cult	Chinese Language and Lit	9.50	8.50		18.00
	French Language and Lit	2.75			2.75
	Spanish Language and Lit	13.00			13.00
	Total of Department	25.25	8.50		33.75
Orientation	Liberal Arts and Sciences	1.75			1.75
	Total of Department	1.75			1.75
Physics	Physics	3.08			3.08
	Total of Department	3.08			3.08
Political Science	Anthropology	5.50		1.00	6.50
	Political Sci and Government		10.50	11.67	22.17
	Total of Department	5.50	10.50	12.67	28.67
Psychology	Psychology	9.00		82.56	91.56
	Total of Department	9.00		82.56	91.56
Swain Family Department of Nursing	Registered Nursing/Reg Nurse	3.50			3.50
Tommy and Victoria Baker School of	Business Admin & Mgmt,	3.50		150.33	3.50 150.33
Business	General				

The Citadel: Full-time Equivalency (FTE) Data by Department

Department and Subject Area		1 Lower Division	2 Upper Division	3 Graduate	Total
Zucker Family School of Education	Earth Science Teacher Educ	8.67			8.67
	Educational/Instructional Tech			6.33	6.33
	Higher Education			1.00	1.00
	Secondary Ed and Teaching	1.75	3.25	165.67	170.67
	STEM Education			5.56	5.56
	Total of Department	10.42	3.25	178.56	192.22
Total Overall		266.33	206.58	552.11	1,025.03

^{*} Data includes consortium hours.

The Citadel: Credit Hours by Part of Term



Part of Term		1 Undergraduate	2 Graduate	Total
First Summer	Biology	4	24	28
	Civil and Environ Engineering	240		240
	Criminal Justice	252	60	312
	Cyber and Computer Sciences	48	36	84
	Elect and Computer Engineering	2		2
	English	171	15	186
	Finance and Accounting	105		105
	Health and Human Performance	69	51	120
	History	3	66	69
	Intelligence and Security Stud	99	102	201
	Leadership		72	72
	Management & Entrepreneurship	189		189
	Marketing Supply Chain & Econo	144		144
	Mathematical Sciences	268		268
	Mechanical Engineering	135	18	153
	Nursing	14		14
	Political Science	78	36	114
	Psychology	63	378	441
	School of Business		708	708
	School of Education	122	636	758
	Total of Part of Term	2,006	2,202	4,208
Full Summer CSI	Criminal Justice	60		60
	Health and Human Performance	81		81
	Intelligence and Security Stud	84		84
	Management & Entrepreneurship	78		78
	Mathematical Sciences	370		370
	Orientation/Leadership	133		133

The Citadel: Credit Hours by Part of Term

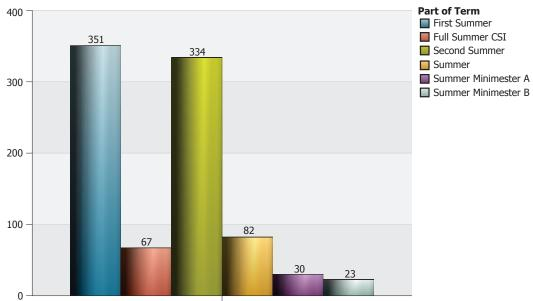
Part of Term		1 Undergraduate	2 Graduate	Total
Full Summer CSI	Total of Part of Term	806		806
Second Summer	Chemistry	35		35
	Civil and Environ Engineering	63		63
	Criminal Justice	201	27	228
	Cyber and Computer Sciences	54		54
	Elect and Computer Engineering	36	9	45
	English	135		135
	Finance and Accounting	123		123
	Health and Human Performance	135	63	198
	History	78	48	126
	Intelligence and Security Stud	99	60	159
	Leadership		141	141
	Management & Entrepreneurship	204		204
	Marketing Supply Chain & Econo	120		120
	Mathematical Sciences	320		320
	Mechanical Engineering	33	3	36
	Misc Courses and Majors	21		21
	Nursing	28		28
	Political Science	93	36	129
	Psychology	45	300	345
	School of Business		645	645
	School of Education	42	812	854
	Total of Part of Term	1,865	2,144	4,009
Summer	Biology		3	3
	Civil and Environ Engineering	14	33	47
	Criminal Justice	30		30
	Cyber and Computer Sciences		48	48
			48 201	
	Cyber and Computer Sciences	3	-	48
	Cyber and Computer Sciences Engineer Leadrshp and Prg Mgmt	3 46	201	48 201
	Cyber and Computer Sciences Engineer Leadrshp and Prg Mgmt English	-	201	48 201 33
	Cyber and Computer Sciences Engineer Leadrshp and Prg Mgmt English Health and Human Performance	46	201 30 27	48 201 33 73
	Cyber and Computer Sciences Engineer Leadrshp and Prg Mgmt English Health and Human Performance History	46	201 30 27 3	48 201 33 73 6
	Cyber and Computer Sciences Engineer Leadrshp and Prg Mgmt English Health and Human Performance History Intelligence and Security Stud	46 3	201 30 27 3	48 201 33 73 6 12
	Cyber and Computer Sciences Engineer Leadrshp and Prg Mgmt English Health and Human Performance History Intelligence and Security Stud Management & Entrepreneurship	46 3	201 30 27 3	48 201 33 73 6 12 48
	Cyber and Computer Sciences Engineer Leadrshp and Prg Mgmt English Health and Human Performance History Intelligence and Security Stud Management & Entrepreneurship Mathematical Sciences	46 3 48 30	201 30 27 3	48 201 33 73 6 12 48 30
	Cyber and Computer Sciences Engineer Leadrshp and Prg Mgmt English Health and Human Performance History Intelligence and Security Stud Management & Entrepreneurship Mathematical Sciences Modern Language Lit and Cult	46 3 48 30	201 30 27 3 12	48 201 33 73 6 12 48 30 216
	Cyber and Computer Sciences Engineer Leadrshp and Prg Mgmt English Health and Human Performance History Intelligence and Security Stud Management & Entrepreneurship Mathematical Sciences Modern Language Lit and Cult Political Science	46 3 48 30	201 30 27 3 12	48 201 33 73 6 12 48 30 216
	Cyber and Computer Sciences Engineer Leadrshp and Prg Mgmt English Health and Human Performance History Intelligence and Security Stud Management & Entrepreneurship Mathematical Sciences Modern Language Lit and Cult Political Science Psychology	46 3 48 30	201 30 27 3 12	48 201 33 73 6 12 48 30 216 36 51
Summer Minimester A	Cyber and Computer Sciences Engineer Leadrshp and Prg Mgmt English Health and Human Performance History Intelligence and Security Stud Management & Entrepreneurship Mathematical Sciences Modern Language Lit and Cult Political Science Psychology School of Education	46 3 48 30 216	201 30 27 3 12 36 51 153	48 201 33 73 6 12 48 30 216 36 51
Summer Minimester A	Cyber and Computer Sciences Engineer Leadrshp and Prg Mgmt English Health and Human Performance History Intelligence and Security Stud Management & Entrepreneurship Mathematical Sciences Modern Language Lit and Cult Political Science Psychology School of Education Total of Part of Term	46 3 48 30 216	201 30 27 3 12 36 51 153	48 201 33 73 6 12 48 30 216 36 51 153 987
Summer Minimester A	Cyber and Computer Sciences Engineer Leadrshp and Prg Mgmt English Health and Human Performance History Intelligence and Security Stud Management & Entrepreneurship Mathematical Sciences Modern Language Lit and Cult Political Science Psychology School of Education Total of Part of Term Associate VP Academic Affairs	46 3 48 30 216 390 129	201 30 27 3 12 36 51 153	48 201 33 73 6 12 48 30 216 36 51 153 987 129
Summer Minimester A	Cyber and Computer Sciences Engineer Leadrshp and Prg Mgmt English Health and Human Performance History Intelligence and Security Stud Management & Entrepreneurship Mathematical Sciences Modern Language Lit and Cult Political Science Psychology School of Education Total of Part of Term Associate VP Academic Affairs Biology	46 3 48 30 216 390 129	201 30 27 3 12 36 51 153	48 201 33 73 6 12 48 30 216 36 51 153 987 129 1
Summer Minimester A	Cyber and Computer Sciences Engineer Leadrshp and Prg Mgmt English Health and Human Performance History Intelligence and Security Stud Management & Entrepreneurship Mathematical Sciences Modern Language Lit and Cult Political Science Psychology School of Education Total of Part of Term Associate VP Academic Affairs Biology English	46 3 48 30 216 390 129 1 75	201 30 27 3 12 36 51 153	48 201 33 73 6 12 48 30 216 36 51 153 987 129 1

The Citadel: Credit Hours by Part of Term

Part of Term		1 Undergraduate	2 Graduate	Total
Summer Minimester A	Political Science	21	6	27
	Psychology		14	14
	School of Education		6	6
	Total of Part of Term	335	26	361
Summer Minimester B	Associate VP Academic Affairs	96		96
	English	57		57
	Modern Language Lit and Cult	99		99
	Physics	21		21
	Total of Part of Term	273		273
Total Overall		5,675	4,969	10,644

^{*} Data includes consortium hours.





Part of Term		1 Undergraduate	2 Graduate	Total
First Summer	Biology	0.33	2.67	3.00
	Civil and Environ Engineering	20.00		20.00
	Criminal Justice	21.00	6.67	27.67
	Cyber and Computer Sciences	4.00	4.00	8.00
	Elect and Computer Engineering	0.17		0.17
	English	14.25	1.67	15.92
	Finance and Accounting	8.75		8.75
	Health and Human Performance	5.75	5.67	11.42
	History	0.25	7.33	7.58
	Intelligence and Security Stud	8.25	11.33	19.58
	Leadership		8.00	8.00
	Management & Entrepreneurship	15.75		15.75
	Marketing Supply Chain & Econo	12.00		12.00
	Mathematical Sciences	22.33		22.33
	Mechanical Engineering	11.25	2.00	13.25
	Nursing	1.17		1.17
	Political Science	6.50	4.00	10.50
	Psychology	5.25	42.00	47.25
	School of Business		78.67	78.67
	School of Education	10.17	70.67	80.83
	Total of Part of Term	167.17	244.67	411.83
Full Summer CSI	Criminal Justice	5.00		5.00
	Health and Human Performance	6.75		6.75
	Intelligence and Security Stud	7.00		7.00
	Management & Entrepreneurship	6.50		6.50
	Mathematical Sciences	30.83		30.83
	Orientation/Leadership	11.08		11.08

The Citadel: Full-time Equivalency (FTE) Data by Part of Term

Part of Term		1 Undergraduate	2 Graduate	Total
Full Summer CSI	Total of Part of Term	67.17		67.17
Second Summer	Chemistry	2.92		2.92
	Civil and Environ Engineering	5.25		5.25
	Criminal Justice	16.75	3.00	19.75
	Cyber and Computer Sciences	4.50		4.50
	Elect and Computer Engineering	3.00	1.00	4.00
	English	11.25		11.25
	Finance and Accounting	10.25		10.25
	Health and Human Performance	11.25	7.00	18.25
	History	6.50	5.33	11.83
	Intelligence and Security Stud	8.25	6.67	14.92
	Leadership		15.67	15.67
	Management & Entrepreneurship	17.00		17.00
	Marketing Supply Chain & Econo	10.00		10.00
	Mathematical Sciences	26.67		26.67
	Mechanical Engineering	2.75	0.33	3.08
	Misc Courses and Majors	1.75		1.75
	Nursing	2.33		2.33
	Political Science	7.75	4.00	11.75
	Psychology	3.75	33.33	37.08
	School of Business	5.75	71.67	71.67
	School of Education	3.50	90.22	93.72
	Total of Part of Term	155.42	238.22	393.64
Summer	Biology		0.33	0.33
	Civil and Environ Engineering	1.17	3.67	4.83
	Criminal Justice	2.50		2.50
	Cyber and Computer Sciences		5.33	5.33
	Engineer Leadrshp and Prg Mgmt		22.33	22.33
	English	0.25	3.33	3.58
	Health and Human Performance	3.83	3.00	6.83
	History	0.25	0.33	0.58
	Intelligence and Security Stud		1.33	1.33
	Management & Entrepreneurship	4.00		4.00
	Mathematical Sciences	2.50		2.50
	Modern Language Lit and Cult	18.00		18.00
	Political Science		4.00	4.00
	Psychology		5.67	5.67
	1 3ychology			
	School of Education		17.00	17.00
		32.50	17.00 66.33	17.00 98.83
Summer Minimester A	School of Education	32.50 10.75		
Summer Minimester A	School of Education Total of Part of Term Associate VP Academic Affairs	10.75		98.83 10.75
Summer Minimester A	School of Education Total of Part of Term Associate VP Academic Affairs Biology	10.75 0.08		98.83 10.75 0.08
Summer Minimester A	School of Education Total of Part of Term Associate VP Academic Affairs Biology English	10.75 0.08 6.25		98.83 10.75 0.08 6.25
Summer Minimester A	School of Education Total of Part of Term Associate VP Academic Affairs Biology	10.75 0.08		98.83 10.75 0.08

The Citadel: Full-time Equivalency (FTE) Data by Part of Term

Part of Term		1 Undergraduate	2 Graduate	Total
Summer Minimester A	Political Science	1.75	0.67	2.42
	Psychology		1.56	1.56
	School of Education		0.67	0.67
	Total of Part of Term	27.92	2.89	30.81
Summer Minimester B	Associate VP Academic Affairs	8.00		8.00
	English	4.75		4.75
	Modern Language Lit and Cult	8.25		8.25
	Physics	1.75		1.75
	Total of Part of Term	22.75		22.75
Total Overall		472.92	552.11	1,025.03

^{*} Data includes consortium hours.