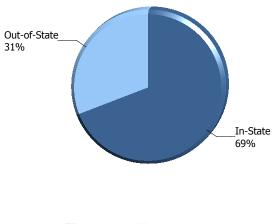
The Citadel: Enrollment by Residency



CHE Residency Classification for Fee Purposes	In-State	Out-of-State	Total
Active Duty Students	36		36
Cadets	1429	797	2226
College Transfer Program Students	257	55	312
Fifth Year Day Students	41	23	64
Graduate Students	715	250	965
Off Campus Students Enrolled in Citadel Courses	7	1	8
Transient Students	12	11	23
Veteran Students (Day)	57	2	59
Total of Residency	2554	1139	3693

📕 In-State 📃 Out

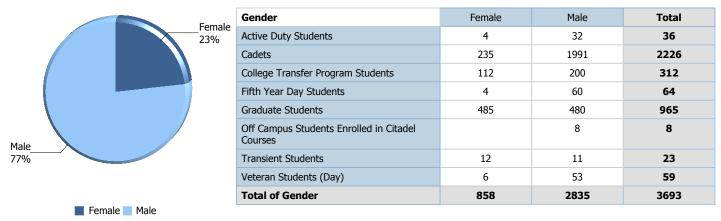
Out-of-State

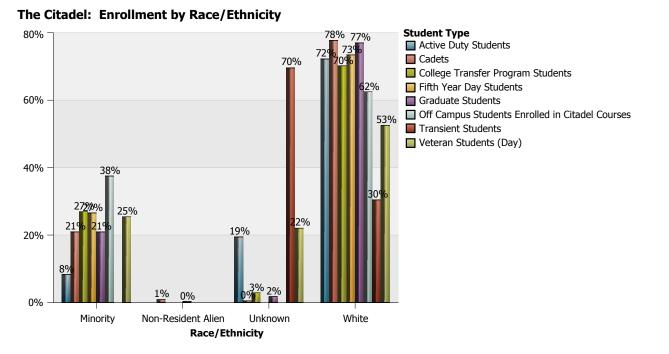
Active Duty Students	In-State	(A) Resident Exception: Military Personnel and their Dependents	19			
- -		SC Resident	17			
	Total		36			
Cadets	In-State	(A) Resident Exception: Military Personnel and their Dependents	7			
		(B) Resident Exception: Faculty and Administration Employees and their Dependents	5			
		(C) Resident Exception: Full-time Employee and their Dependents	7			
		(D) Resident Exception: Retired Persons and their Dependents	5			
		(F) Resident Exception: Scholarships Approved by Boards of Trustees	93			
		(I) Resident Exception: Covered Individuals Receiving Veterans GI Bill Chapter 30 and 33 Education Benefits	54			
		SC Resident				
	Out-of- State	Non SC Resident	797			
	Total	Total				
College Transfer Program Students	In-State	(A) Resident Exception: Military Personnel and their Dependents	3			
		(C) Resident Exception: Full-time Employee and their Dependents	2			
		(I) Resident Exception: Covered Individuals Receiving Veterans GI Bill Chapter 30 and 33 Education Benefits	5			
		SC Resident	247			
	Out-of- State	Non SC Resident	55			
	Total		312			
Fifth Year Day Students	In-State	(A) Resident Exception: Military Personnel and their Dependents	1			
		(F) Resident Exception: Scholarships Approved by Boards of Trustees	3			
		SC Resident	37			
	Out-of- State	Non SC Resident	23			
	Total		64			
Graduate Students	In-State	(A) Resident Exception: Military Personnel and their Dependents	3			
		(B) Resident Exception: Faculty and Administration Employees and their Dependents	4			

The Citadel: Enrollment by Residency

Graduate Students	In-State	(C) Resident Exception: Full-time Employee and their Dependents	2		
		(D) Resident Exception: Retired Persons and their Dependents	1		
		(F) Resident Exception: Scholarships Approved by Boards of Trustees	5		
		(I) Resident Exception: Covered Individuals Receiving Veterans GI Bill Chapter 30 and 33 Education Benefits	5		
		SC Resident	695		
	Out-of- State	Non SC Resident	250		
	Total		965		
Off Campus Students Enrolled in Citadel	In-State	SC Resident	7		
Courses	Out-of- State	Non SC Resident	1		
	Total				
Transient Students	In-State	SC Resident	12		
	Out-of- State	Non SC Resident	11		
	Total		23		
Veteran Students (Day)	In-State	(I) Resident Exception: Covered Individuals Receiving Veterans GI Bill Chapter 30 and 33 Education Benefits	14		
		SC Resident	43		
	Out-of- State	Non SC Resident	2		
	Total		59		
Total			3693		

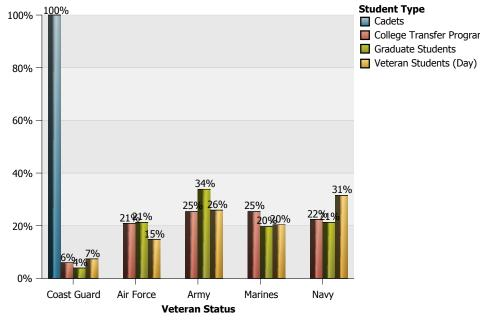
The Citadel: Enrollment by Gender





Race/Ethnicity	American Indian or Alaskan Native	Asian	Black or African American	Hispanic	More Than 1 Race	Native Hawaiian or Pacific Islander	Non- Resident Alien	Unknown	White	Total
Active Duty Students			1	1	1			7	26	36
Cadets	7	41	144	150	121	3	19	11	1730	2226
College Transfer Program Students	2	11	27	28	15	1		9	219	312
Fifth Year Day Students	1	2	6	3	4	1			47	64
Graduate Students	3	22	104	38	34	1	3	17	743	965
Off Campus Students Enrolled in Citadel Courses			2	1					5	8
Transient Students								16	7	23
Veteran Students (Day)	1		6	8				13	31	59
Total of Race/Ethnicity	14	76	290	229	175	6	22	73	2808	3693

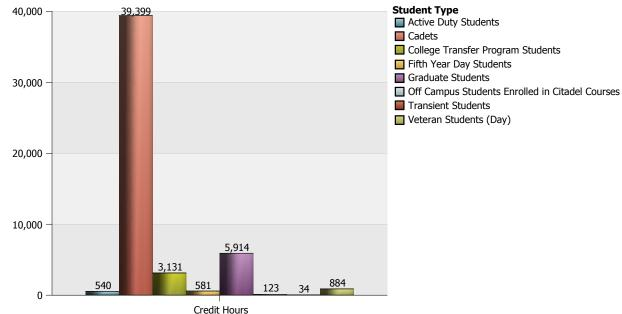




Student Type	Air Force	Army	Coast Guard	Marines	Navy	Total
Cadets			1			1
College Transfer Program Students	14	17	4	17	15	67
Graduate Students	27	43	5	25	27	127
Veteran Students (Day)	8	14	4	11	17	54
Total	49	74	14	53	59	249

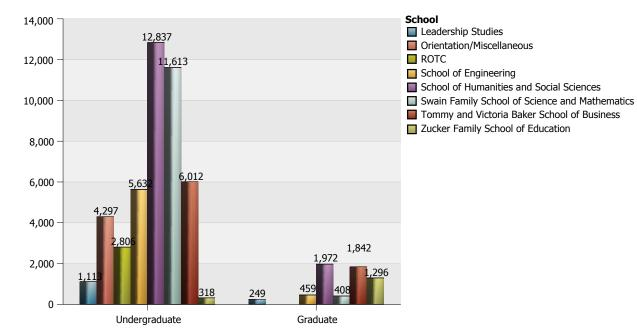
* Veteran status is self-reported.

College Transfer Program Students



The Citadel: Credit Hours and Full-time Equivalency (FTE) Data by Student Type

	0015	
	Credit Hours	FTE
Active Duty Students	540	45.00
Cadets	39,399	3,283.25
College Transfer Program Students	3,131	260.92
Fifth Year Day Students	581	48.42
Graduate Students	5,914	657.11
Off Campus Students Enrolled in Citadel Courses	123	10.25
Transient Students	34	2.83
Veteran Students (Day)	884	73.67
Total	50,606	4,381.44



Department and Subject Area		1 Lower Division	2 Upper Division	3 Graduate	Total
Accounting and Finance	Accounting	411	192		603
	Finance, General		762		762
	Total of Department	411	954		1,365
Aerospace Studies	Air Force ROTC	356	189		545
	Total of Department	356	189		545
Biology	Biology and Biological Science	1,832	304	78	2,214
	Total of Department	1,832	304	78	2,214
Chemistry	Chemistry	1,218	93		1,311
	Total of Department	1,218	93		1,311
Civil and Environmental Engineering	Civil Engineering	779	1,542	60	2,381
	Construction Engineering		422		422
	Total of Department	779	1,964	60	2,803
Criminal Justice	Crim Just and Law Enf Admin	279	1,308	60	1,647
	Sociology	180	72		252
	Total of Department	459	1,380	60	1,899
Cyber and Computer Sciences	Computer & Information Systems		63		63
	Computer and Info Sciences	597	291	51	939
	Total of Department	597	354	51	1,002
Electrical and Computer Engineering	Electrical & Electronics Eng	292	848	30	1,170
	Total of Department	292	848	30	1,170
Engineering Leadership and Program Management	Engineering and Industrial Mgt			123	123
	Project Management		87	198	285
	Total of Department		87	321	408
English, Fine Arts and Communications	Communication, General	894	60		954

Department and Subject Area		1 Lower Division	2 Upper Division	3 Graduate	Total
English, Fine Arts and Communications	English Language and Lit	543	177	72	792
	Fine Arts & Art Studies, Other	321	600		921
	Fine Arts and Art Studies, Other		63		63
	Music Performance	75	45		120
	Philosophy	84			84
	Total of Department	1,917	945	72	2,934
General Education	Behavioral Sciences		156		156
	Liberal Arts and Sciences	1,287			1,287
	Multi/Interdisciplinary Stud		180		180
	Multi/Interdisciplinary, Other		1,533		1,533
	Natural Sciences		897		897
	Total of Department	1,287	2,766		4,053
Health and Human Performance	Gerontology		36		36
	Kinesiology and Exer Science	963	374	270	1,607
	Phys Ed Teaching and Coaching		1,121		1,121
	Total of Department	963	1,531	270	2,764
listory	European History	75			75
	Geography	18		6	24
	History	321	1,212	147	1,680
	History Other	81			81
	Military History			162	162
	Total of Department	495	1,212	315	2,022
Honors	Business Admin and Management		3		3
	Computer Science		3		3
	Crim Just and Law Enf Admin		3		3
	English Language and Lit	12			12
	History	12			12
	Liberal Arts and Sci Other	30	42		72
	Mathematics	48			48
	Physics		3		3
	Psychology		3		3
	Social Sciences		27		27
	Total of Department	102	84		186
ntelligence and Security Studies	Homeland Secuity	414			414
	Intelligence, General	132	1,143	288	1,563
	Total of Department	546	1,143	288	1,977
_eadership Studies	Liberal Arts and Sciences	225	165		390
	Organizational Leadership		723	249	972
	Total of Department	225	888	249	1,362
Management and Entrepreneurship	Business Admin & Mgmt, General	585	1,647		2,232

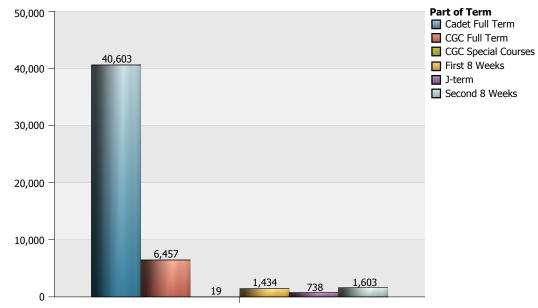
Department and Subject Area		1 Lower Division	2 Upper Division	3 Graduate	Total
Management and Entrepreneurship	Business Admin and Mgmt, General		36		36
	Entrepreneurship/Entre Studies		411		411
	Total of Department	585	2,094		2,679
Marketing, Supply Chain Management and Economics	Business/Managerial Economics	558	105		663
	Logistics, Materials, and Supp		582		582
	Marketing/Marketing Mgmt, Gen		663		663
	Total of Department	558	1,350		1,908
Nathematical Sciences	Mathematics	2,511	132	9	2,652
	Total of Department	2,511	132	9	2,652
Mechanical Engineering	Mechanical Engineering	162	1,500	48	1,710
	Total of Department	162	1,500	48	1,710
Military Science	Army ROTC	813	864		1,677
	Total of Department	813	864		1,677
Modern Languages, Literatures and Cultures	Chinese Language and Lit	57	36		93
	French Language and Lit	288	72		360
	German Language and Lit	291	66		357
	Spanish Language and Lit	1,335	117		1,452
	Total of Department	1,971	291		2,262
Naval Science	Navy and Marine Corps ROTC	371	213		584
	Total of Department	371	213		584
Drientation/Miscellaneous	Liberal Arts and Sciences	58			58
	Total of Department	58			58
Physics	Astronomy	195			195
	Meteorology	36			36
	Physics	1,042	146		1,188
	Total of Department	1,273	146		1,419
Political Science	Anthropology	72			72
	Political Sci and Government	207	1,308	168	1,683
	Total of Department	279	1,308	168	1,755
Psychology	Applied Psychology		-	36	36
	Psychology	393	498	1,033	1,924
	Total of Department	393	498	1,069	1,960
Swain Family Department of Nursing	Registered Nursing/Reg Nurse	72	587		659
	Total of Department	72	587		659
Tommy and Victoria Baker School of Business	Business Admin & Mgmt, General	60		1,842	1,902
	Total of Department	60		1,842	1,902
Zucker Family School of Education	Educational/Instructional Tech			54	54
	Higher Education			78	78

Department and Subject Area		1 Lower Division	2 Upper Division	3 Graduate	Total
Zucker Family School of Education	Secondary Ed and Teaching	108	210	1,110	1,428
	STEM Education			54	54
	Total of Department	108	210	1,296	1,614
Total Overall		20,693	23,935	6,226	50,854

* Data includes consortium hours.

The Citadel Student Enrollment Profile Spring 2021

The Citadel: Credit Hours by Part of Term



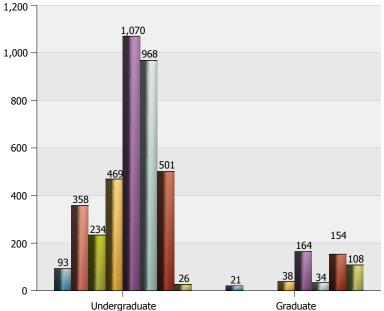
Part of Term		1 Undergraduate	2 Graduate	Total
Cadet Full Term	Aerospace Studies	545		545
	Associate VP Academic Affairs	4,071		4,071
	Biology	2,132		2,132
	Chemistry	1,311		1,311
	Civil and Environ Engineering	2,369		2,369
	Criminal Justice	1,512		1,512
	Cyber and Computer Sciences	954		954
	Elect and Computer Engineering	765		765
	Engineer Leadrshp and Prg Mgmt	87		87
	English	2,706		2,706
	Finance and Accounting	1,173		1,173
	Health and Human Performance	2,251		2,251
	History	1,632		1,632
	Intelligence and Security Stud	1,335		1,335
	Leadership	858		858
	Management & Entrepreneurship	2,265		2,265
	Marketing Supply Chain & Econo	1,593		1,593
	Mathematical Sciences	2,688		2,688
	Mechanical Engineering	1,371		1,371
	Military Science	1,677		1,677
	Misc Courses and Majors	120		120
	Modern Language Lit and Cult	2,262		2,262
	Naval Science	584		584
	Nursing	256		256
	Orientation/Leadership	6		6
	Physics	1,422		1,422
	Political Science	1,494		1,494

The Citadel: Credit Hours by Part of Term

Part of Term		1 Undergraduate	2 Graduate	Total
Cadet Full Term	Psychology	834		834
Cadet Full Term	School of Business	3		3
	School of Education	300		300
	School of Humanities Soc Scien	27		27
	Total of Part of Term	40,603		40,603
CGC Full Term	Biology	4	78	82
	Civil and Environ Engineering	374	60	434
	Criminal Justice	330	60	390
	Cyber and Computer Sciences		51	51
	Elect and Computer Engineering	375	30	405
	Engineer Leadrshp and Prg Mgmt		321	321
	English		72	72
	Health and Human Performance	36	198	234
	History	18	315	333
	Intelligence and Security Stud	330	288	618
	Leadership		249	249
	Marketing Supply Chain & Econo	72		72
	Mathematical Sciences	3	9	12
	Mechanical Engineering	291	48	339
	Misc Courses and Majors	24		24
	Nursing	403		403
	Political Science	24	168	192
	Psychology		1,014	1,014
	School of Business		36	36
	School of Education	18	1,158	1,176
	Total of Part of Term	2,302	4,155	6,457
CGC Special Courses	Psychology		19	19
	Total of Part of Term		19	19
First 8 Weeks	Finance and Accounting	72		72
	Health and Human Performance	96	15	111
	Management & Entrepreneurship	87		87
	Marketing Supply Chain & Econo	117		117
	Psychology		36	36
	School of Business	60	882	942
	School of Education		69	69
	Total of Part of Term	432	1,002	1,434
J-term	Associate VP Academic Affairs	201		201
	English	120		120
	Finance and Accounting	24		24
	History	69		69
	Intelligence and Security Stud	24		24
	Leadership	30		30
	Management and Entrepreneurship	99		99
	Marketing Supply Chain and Econo	42		42
	Political Science	69		69

The Citadel: Credit Hours by Part of Term

Part of Term		1 Undergraduate	2 Graduate	Total
J-term	Psychology	60		60
	Total of Part of Term	738		738
Second 8 Weeks	Finance and Accounting	96		96
	Health and Human Performance	111	57	168
	Management & Entrepreneurship	228		228
	Marketing Supply Chain & Econo	84		84
	Misc Courses and Majors	34		34
	School of Business		924	924
	School of Education		69	69
	Total of Part of Term	553	1,050	1,603
Total Overall		44,628	6,226	50,854





- Orientation/Miscellaneous
- ROTC
- School of Engineering
- School of Humanities and Social Sciences Swain Family School of Science and Mathematics
- Tommy and Victoria Baker School of Business
- Zucker Family School of Education

Undergraduate

Department and Subject Area		1 Lower Division	2 Upper Division	3 Graduate	Total
Accounting and Finance	Accounting	34.25	16.00		50.25
	Finance, General		63.50		63.50
	Total of Department	34.25	79.50		113.75
Aerospace Studies	Air Force ROTC	29.67	15.75		45.42
	Total of Department	29.67	15.75		45.42
Biology	Biology and Biological Science	152.67	25.33	8.67	186.67
	Total of Department	152.67	25.33	8.67	186.67
Chemistry	Chemistry	101.50	7.75		109.25
	Total of Department	101.50	7.75		109.25
Civil and Environmental Engineering	Civil Engineering	64.92	128.50	6.67	200.08
	Construction Engineering		35.17		35.17
	Total of Department	64.92	163.67	6.67	235.25
Criminal Justice	Crim Just and Law Enf Admin	23.25	109.00	6.67	138.92
	Sociology	15.00	6.00		21.00
	Total of Department	38.25	115.00	6.67	159.92
Cyber and Computer Sciences	Computer & Information Systems		5.25		5.25
	Computer and Info Sciences	49.75	24.25	5.67	79.67
	Total of Department	49.75	29.50	5.67	84.92
Electrical and Computer Engineering	Electrical & Electronics Eng	24.33	70.67	3.33	98.33
	Total of Department	24.33	70.67	3.33	98.33
Engineering Leadership and Program Management	Engineering and Industrial Mgt			13.67	13.67
	Project Management		7.25	22.00	29.25
	Total of Department		7.25	35.67	42.92
English, Fine Arts and Communications	Communication, General	74.50	5.00		79.50

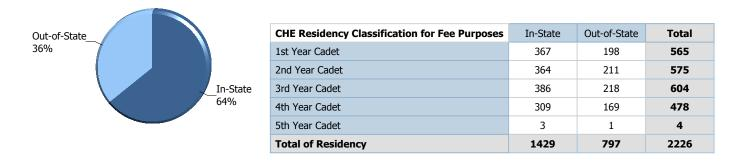
Department and Subject Area		1 Lower Division	2 Upper Division	3 Graduate	Total
English, Fine Arts and Communications	English Language and Lit	45.25	14.75	8.00	68.00
	Fine Arts & Art Studies, Other	26.75	50.00		76.75
	Fine Arts and Art Studies, Other		5.25		5.25
	Music Performance	6.25	3.75		10.00
	Philosophy	7.00			7.00
	Total of Department	159.75	78.75	8.00	246.50
General Education	Behavioral Sciences		13.00		13.00
	Liberal Arts and Sciences	107.25			107.25
	Multi/Interdisciplinary Stud		15.00		15.00
	Multi/Interdisciplinary, Other		127.75		127.75
	Natural Sciences		74.75		74.75
	Total of Department	107.25	230.50		337.75
Health and Human Performance	Gerontology		3.00		3.00
	Kinesiology and Exer Science	80.25	31.17	30.00	141.42
	Phys Ed Teaching and Coaching		93.42		93.42
	Total of Department	80.25	127.58	30.00	237.83
History	European History	6.25			6.25
	Geography	1.50		0.67	2.17
	History	26.75	101.00	16.33	144.08
	History Other	6.75			6.75
	Military History			18.00	18.00
	Total of Department	41.25	101.00	35.00	177.25
Honors	Business Admin and Management		0.25		0.25
	Computer Science		0.25		0.25
	Crim Just and Law Enf Admin		0.25		0.25
	English Language and Lit	1.00			1.00
	History	1.00			1.00
	Liberal Arts and Sci Other	2.50	3.50		6.00
	Mathematics	4.00			4.00
	Physics		0.25		0.25
	Psychology		0.25		0.25
	Social Sciences		2.25		2.25
	Total of Department	8.50	7.00		15.50
Intelligence and Security Studies	Homeland Secuity	34.50			34.50
	Intelligence, General	11.00	95.25	32.00	138.25
	Total of Department	45.50	95.25	32.00	172.75
eadership Studies	Liberal Arts and Sciences	18.75	13.75		32.50
	Organizational Leadership		60.25	27.67	87.92
	Total of Department	18.75	74.00	27.67	120.42
Management and Entrepreneurship	Business Admin & Mgmt, General	48.75	137.25		186.00
	Business Admin and Mgmt,		3.00		3.00

Department and Subject Area		1 Lower Division	2 Upper Division	3 Graduate	Total
Management and Entrepreneurship	General				
	Entrepreneurship/Entre Studies		34.25		34.25
	Total of Department	48.75	174.50		223.25
Iarketing, Supply Chain Management and Economics	Business/Managerial Economics	46.50	8.75		55.25
	Logistics, Materials, and Supp		48.50		48.50
	Marketing/Marketing Mgmt, Gen		55.25		55.25
	Total of Department	46.50	112.50		159.00
Mathematical Sciences	Mathematics	209.25	11.00	1.00	221.25
	Total of Department	209.25	11.00	1.00	221.25
Mechanical Engineering	Mechanical Engineering	13.50	125.00	5.33	143.83
	Total of Department	13.50	125.00	5.33	143.83
Military Science	Army ROTC	67.75	72.00		139.75
	Total of Department	67.75	72.00		139.75
Modern Languages, Literatures and Cultures	Chinese Language and Lit	4.75	3.00		7.75
	French Language and Lit	24.00	6.00		30.00
	German Language and Lit	24.25	5.50		29.75
	Spanish Language and Lit	111.25	9.75		121.00
	Total of Department	164.25	24.25		188.50
Naval Science	Navy and Marine Corps ROTC	30.92	17.75		48.67
	Total of Department	30.92	17.75		48.67
Drientation/Miscellaneous	Liberal Arts and Sciences	4.83			4.83
	Total of Department	4.83			4.83
Physics	Astronomy	16.25			16.25
	Meteorology	3.00			3.00
	Physics	86.83	12.17		99.00
	Total of Department	106.08	12.17		118.25
Political Science	Anthropology	6.00			6.00
	Political Sci and Government	17.25	109.00	18.67	144.92
	Total of Department	23.25	109.00	18.67	150.92
Psychology	Applied Psychology			4.00	4.00
	Psychology	32.75	41.50	114.78	189.03
	Total of Department	32.75	41.50	118.78	193.03
Swain Family Department of Nursing	Registered Nursing/Reg Nurse	6.00	48.92		54.92
	Total of Department	6.00	48.92		54.92
Fommy and Victoria Baker School of Business	Business Admin & Mgmt, General	5.00		204.67	209.67
	Total of Department	5.00		204.67	209.67
Zucker Family School of Education	Educational/Instructional Tech			6.00	6.00
	Higher Education			8.67	8.67
	Secondary Ed and Teaching	9.00	17.50	123.33	149.83

Department and Subject Area		1 Lower Division	2 Upper Division	3 Graduate	Total
Zucker Family School of Education	STEM Education			6.00	6.00
	Total of Department	9.00	17.50	144.00	170.50
Total Overall		1,724.42	1,994.58	691.78	4,410.78

* Data includes consortium hours.

South Carolina Corps of Cadets: Enrollment by Residency



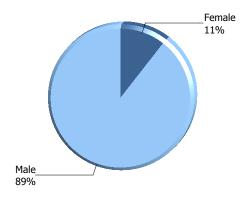
In-State Out-of-State

CHE Residency	Classificatio	n for Fee Purposes	
1st Year Cadet	In-State	(A) Resident Exception: Military Personnel and their Dependents	2
		(B) Resident Exception: Faculty and Administration Employees and their Dependents	2
		(C) Resident Exception: Full-time Employee and their Dependents	2
		(D) Resident Exception: Retired Persons and their Dependents	2
		(F) Resident Exception: Scholarships Approved by Boards of Trustees	22
		(I) Resident Exception: Covered Individuals Receiving Veterans GI Bill Chapter 30 and 33 Education Benefits	20
		SC Resident	317
	Out-of-State	Non SC Resident	198
	Total		565
2nd Year Cadet	In-State	(A) Resident Exception: Military Personnel and their Dependents	2
		(B) Resident Exception: Faculty and Administration Employees and their Dependents	1
		(C) Resident Exception: Full-time Employee and their Dependents	2
		(D) Resident Exception: Retired Persons and their Dependents	2
		(F) Resident Exception: Scholarships Approved by Boards of Trustees	32
		(I) Resident Exception: Covered Individuals Receiving Veterans GI Bill Chapter 30 and 33 Education Benefits	14
		SC Resident	311
	Out-of-State	Non SC Resident	211
	Total		575
3rd Year Cadet	In-State	(A) Resident Exception: Military Personnel and their Dependents	2
		(B) Resident Exception: Faculty and Administration Employees and their Dependents	1
		(C) Resident Exception: Full-time Employee and their Dependents	2
		(F) Resident Exception: Scholarships Approved by Boards of Trustees	27
		(I) Resident Exception: Covered Individuals Receiving Veterans GI Bill Chapter 30 and 33 Education Benefits	14
		SC Resident	340
	Out-of-State	Non SC Resident	218
	Total		604
4th Year Cadet	In-State	(A) Resident Exception: Military Personnel and their Dependents	1
		(B) Resident Exception: Faculty and Administration Employees and their Dependents	1
		(C) Resident Exception: Full-time Employee and their Dependents	1
		(D) Resident Exception: Retired Persons and their Dependents	1

South Carolina Corps of Cadets: Enrollment by Residency

4th Year Cadet In-State		(F) Resident Exception: Scholarships Approved by Boards of Trustees	12
		(I) Resident Exception: Covered Individuals Receiving Veterans GI Bill Chapter 30 and 33 Education Benefits	6
		SC Resident	287
	Out-of-State	Non SC Resident	169
	Total		478
5th Year Cadet	In-State	SC Resident	3
	Out-of-State	Non SC Resident	1
	Total		4
Total			2226

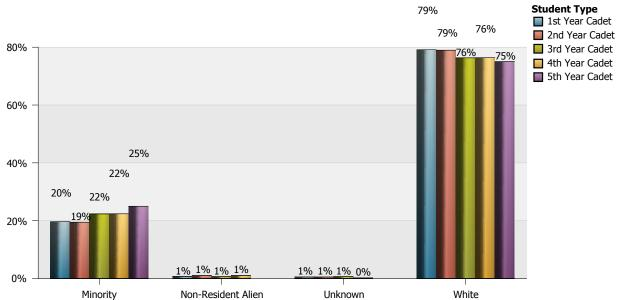
South Carolina Corps of Cadets: Enrollment by Gender



Gender	Female	Male	Total
1st Year Cadet	62	503	565
2nd Year Cadet	74	501	575
3rd Year Cadet	56	548	604
4th Year Cadet	42	436	478
5th Year Cadet	1	3	4
Total of Gender	235	1991	2226

📕 Female 📃 Male

South Carolina Corps of Cadets: Enrollment by Race/Ethnicity



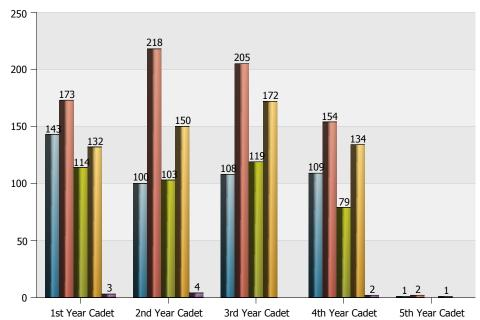
Non-Resident Alien Unknown White Race/Ethnicity

Race/Ethnicity	American Indian or Alaskan Native	Asian	Black or African American	Hispanic	More Than 1 Race	Native Hawaiian or Pacific Islander	Non- Resident Alien	Unknown	White	Total
1st Year Cadet	1	11	33	31	33	2	4	3	447	565
2nd Year Cadet		10	27	45	30		6	3	454	575
3rd Year Cadet	1	10	44	49	30	1	4	4	461	604
4th Year Cadet	5	10	40	25	27		5	1	365	478
5th Year Cadet					1				3	4
Total of Race/Ethnicity	7	41	144	150	121	3	19	11	1730	2226

South Carolina Corps of Cadets: Enrollment by Academic Classification

Academic Classification	1st Year Cadet	2nd Year Cadet	3rd Year Cadet	4th Year Cadet	5th Year Cadet	Total
1) Freshman	439	5				444
2) Sophomore	113	381	13			507
3) Junior	13	157	186	11	1	368
4) Senior		32	405	467	3	907
Total	565	575	604	478	4	2226





SCHOOL

School of Engineering

School of Humanities and Social Sciences

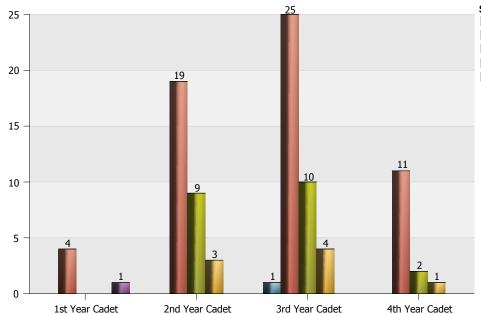
- Swain Family School of Science and Mathematics
- Tommy and Victoria Baker School of Business
- Zucker Family School of Education

Degree Major (1st Concentration, 2nd Concentration)	1st Year Cadet	2nd Year Cadet	3rd Year Cadet	4th Year Cadet	5th Year Cadet	Total
BA Chemistry		1	3	1		5
BA Criminal Justice	47	38	44	43	1	173
BA English	1	2	3	1		7
BA History	17	17	17	10	1	62
BA Intelligence and Security Stu		9	6			15
BA Intelligence and Security Stu (Business Intelligence)	1	7	7	3		18
BA Intelligence and Security Stu (Chinese Area Studies)		2	2			4
BA Intelligence and Security Stu (Counterterrorism)	9	43	31	17		100
BA Intelligence and Security Stu (General Intelligence)	20	20	24	20		84
BA Intelligence and Security Stu (Military Intelligence)	28	29	16	8		81
BA Modern Language (French, Spanish)		1		1		2
BA Modern Language (German)				1		1
BA Modern Language (Spanish)			1	2		3
BA Political Science	1					1
BA Political Science (American Govt)	7	7	8	5		27
BA Political Science (Intl and Mlty Affairs)	19	15	21	20		75
BA Political Science (Law and Legal Studies)	12	11	17	12		52
BA Psychology	11	17	8	11		47
BS Biology	41	23	22	13		99
BS Biology (Pre Education Biology Teaching)	3	2				5
BS Biology (Secondary Biology Teaching)				1		1
BS Chemistry	3		4			7
BS Chemistry (Biochemistry)	3		3	1		7
BS Computer Science	16	17	28	7		68
BS Cyber Operations	14		1			15
BS Education Social Studies				1		1

South Carolina Corps of Cadets: Enrollment by Degree Program

Degree Major (1st Concentration, 2nd Concentration)	1st Year Cadet	2nd Year Cadet	3rd Year Cadet	4th Year Cadet	5th Year Cadet	Total
BS Exercise Science	16	28	20	31		95
BS Mathematics		2	3	3		8
BS Physical Education (Physical Education Teaching)		1	1	2		4
BS Physical Education (Pre Physical Educ Teaching)	4	5	4	1		14
BS Physics	4	7	5	7		23
BS Pre Education Social Studies	3	4		1		8
BS Sport Management	10	7	10	5		32
BSBA Accounting	3	14	19	18		54
BSBA Business Administration	90	101	132	101	1	425
BSBA Finance	19	19	12	10		60
BSBA Management	4	3				7
BSBA Marketing & Business Dev	7		1			8
BSBA Supply Chain Management	9	13	8	5		35
BSCE Civil Engineering	34	23	29	29	1	116
BSCMPE Computer Engineering	9	3				12
BSCONE Construction Engineering	17	15	15	10		57
BSEE Electrical Engineering	10	7	14	12		43
BSME Mechanical Engineering	73	52	50	58		233
BSN Nursing		10	15	7		32
Total	565	575	604	478	4	2226

South Carolina Corps of Cadets: Enrollment by Secondary Program



School

School of Engineering

School of Humanities and Social Sciences

Swain Family School of Science and Mathematics

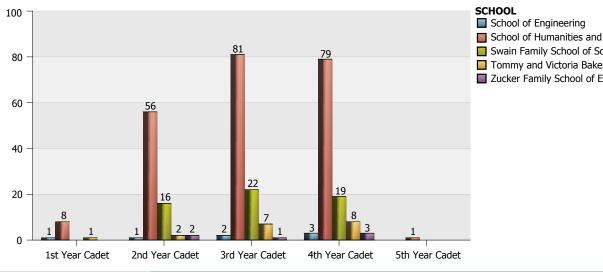
- Tommy and Victoria Baker School of Business
- Zucker Family School of Education

Degree Major (1st Concentration, 2nd Concentration)	1st Year Cadet	2nd Year Cadet	3rd Year Cadet	4th Year Cadet	Total
BA Criminal Justice		4	2	1	7
BA English			5		5
BA History	1	1		3	5
BA Intelligence and Security Stu	1				1
BA Intelligence and Security Stu (Business Intelligence)			1		1
BA Intelligence and Security Stu (Counterterrorism)			2	1	3
BA Intelligence and Security Stu (General Intelligence)		2	1	1	4
BA Intelligence and Security Stu (Military Intelligence)			2		2
BA Modern Language (French)	1	1	1	1	4
BA Modern Language (German)	1		3	2	6
BA Modern Language (Spanish)		4	5	1	10
BA Political Science		2			2
BA Political Science (American Govt)		1			1
BA Political Science (Intl and Mlty Affairs)		2	2	1	5
BA Psychology		2	1		3
BS Biology				1	1
BS Computer Science		1	1		2
BS Cyber Operations		7	2		9
BS Mathematics		1	7	1	9
BS Pre Education Social Studies	1				1
BSBA Accounting		1			1
BSBA Business Administration			2	1	3
BSBA Finance		1	1		2
BSBA Management			1		1
BSBA Marketing & Business Dev		1			1
BSEE Electrical Engineering			1		1

South Carolina Corps of Cadets: Enrollment by Secondary Program

Degree Major (1st Concentration, 2nd Concentration)	1st Year Cadet	2nd Year Cadet	3rd Year Cadet	4th Year Cadet	Total
Total	5	31	40	14	90





School of Humanities and Social Sciences

Swain Family School of Science and Mathematics

- Tommy and Victoria Baker School of Business
- Zucker Family School of Education

1st Year Cadet 2nd	Year Cadet	Brd Year Cadet	4th Year Cadet	5th Year Cad	et	
Minor	1st Year Cadet	2nd Year Cadet	3rd Year Cadet	4th Year Cadet	5th Year Cadet	Total of Minor
Aerospace Science				1		1
African American Studies			1			1
Biology		5	3	1		9
Business Administration			6	4		10
Chemistry			2	2		4
Chinese		1	3	1		5
Civil Engineering			1			1
Computer Science				2		2
Construction Engineering	1	1	1	2		5
Criminal Justice		2	2	1		5
Cyber Interdisciplinary Stud		3	1	2		6
Cybersecurity		2	13	8		23
Data Science		3	2			5
East Asian Studies				2		2
Economics		2	1	4		7
Education		2	1	3		6
English		2	5	3	1	11
Entrepreneurship	1					1
Fine Arts	1	17	15	30		63
French		1	12			13
German	1	3	8	3		15
Health Education			1			1
History Non-Western World			1			1
History United States			3			3
History World			1	1		2
Intelligence and Homeland Secu	1	5	10	7		23
Leadership Studies		5	4	15		24
Management Info Systems				1		1
Mathematics Applied				1		1
Mathematics Applied Stats		1				1

South Carolina Corps of Cadets: Enrollment by Minor

Minor	1st Year Cadet	2nd Year Cadet	3rd Year Cadet	4th Year Cadet	5th Year Cadet	Total of Minor
Mech Eng Mechatronics Track				1		1
Molecular Biol and Biochm Biol		1				1
Philosophy		3	1	1		5
Poli Sci Amer Politics Democ		1	2			3
Poli Sci Intl and Mlty Affairs			2	2		4
Poli Sci Law and Legal Studies		2	1	1		4
Psychology	3	7	1	4		15
Spanish	2	7	9	6		24
Sustainability and Environ Stu		1		1		2
War Studies				2		2
Total	10	77	113	112	1	313

State 1st Year Cadet 2nd Year Cadet 3rd Year Cadet 4th Year Cadet 5th Year Cadet **Total of State** Alabama Alaska Arizona Arkansas California Colorado Connecticut Delaware District of Columbia Florida Georgia Guam Hawaii Idaho Illinois Indiana Iowa Kentucky Louisiana Maine Maryland Massachusetts Michigan Military Europe Military Pacific Minnesota Mississippi Missouri Nebraska Nevada New Hampshire New Jersey New Mexico New York North Carolina Ohio Oklahoma Oregon Pennsylvania Rhode Island South Carolina Tennessee Texas Unknown

South Carolina Corps of Cadets: Enrollment by State at Time of Admission

State	1st Year Cadet	2nd Year Cadet	3rd Year Cadet	4th Year Cadet	5th Year Cadet	Total of State
Vermont			1			1
Virginia	18	20	21	10		69
Washington	4	3	2			9
West Virginia	1	3	3			7
Wisconsin		1	1	1		3
Total	561	569	600	473	4	2207

South Carolina Corps of Cadets: Enrollment by State at Time of Admission

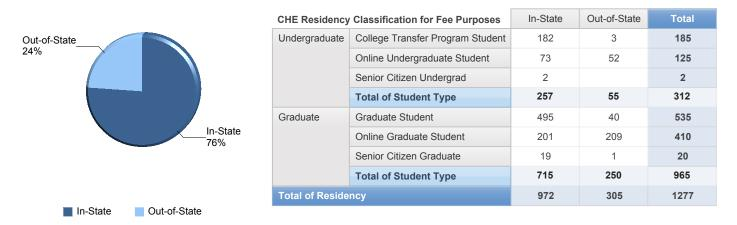
SC County 1st Year Cadet 2nd Year Cadet 3rd Year Cadet 4th Year Cadet 5th Year Cadet Total of County Abbeville Aiken Anderson Bamberg Barnwell Beaufort Berkeley Calhoun Charleston Cherokee Chester Chesterfield Clarendon Colleton Darlington Dillon Dorchester Edgefield Fairfield Florence Georgetown Greenville Greenwood Hampton Horry Jasper Kershaw Lancaster Laurens Lexington Marion Newberry Oconee Orangeburg Pickens Richland Saluda Spartanburg Sumter Union Williamsburg York Total

South Carolina Corps of Cadets: Enrollment by South Carolina County at Time of Admission

South Carolina Corps of Cadets: Enrollment by Country of Citizenship for International Students

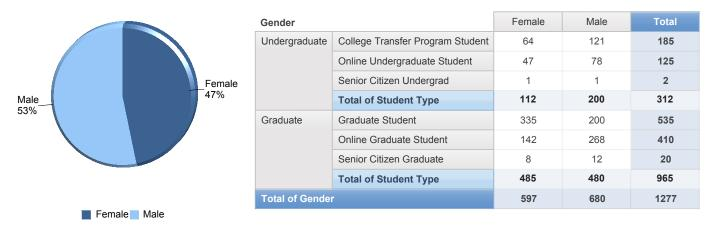
Country	1st Year Cadet	2nd Year Cadet	3rd Year Cadet	4th Year Cadet	Total of Country
CHINA			3		3
GUATEMALA				1	1
JAPAN		1			1
LITHUANIA			1		1
TAIWAN	3	3		3	9
THAILAND	1	1		1	3
UNITED KINGDOM (1S)		1			1
Total	4	6	4	5	19

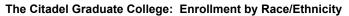
The Citadel Graduate College: Enrollment by Residency

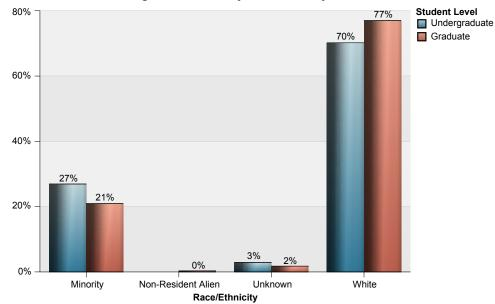


CHE Residency Classification	on for Fee Purp	oses	
College Transfer Program	In-State	(A) Resident Exception: Military Personnel and their Dependents	3
Students		(C) Resident Exception: Full-time Employee and their Dependents	2
		(I) Resident Exception: Covered Individuals Receiving Veterans GI Bill Chapter 30 and 33 Education Benefits	5
		SC Resident	247
	Out-of- State	Non SC Resident	55
	Total		312
Graduate Students	In-State	(A) Resident Exception: Military Personnel and their Dependents	3
		(B) Resident Exception: Faculty and Administration Employees and their Dependents	4
		(C) Resident Exception: Full-time Employee and their Dependents	2
		(D) Resident Exception: Retired Persons and their Dependents	1
		(F) Resident Exception: Scholarships Approved by Boards of Trustees	5
		(I) Resident Exception: Covered Individuals Receiving Veterans GI Bill Chapter 30 and 33 Education Benefits	5
		SC Resident	695
	Out-of- State	Non SC Resident	250
	Total		965
Total			1277

The Citadel Graduate College: Enrollment by Gender

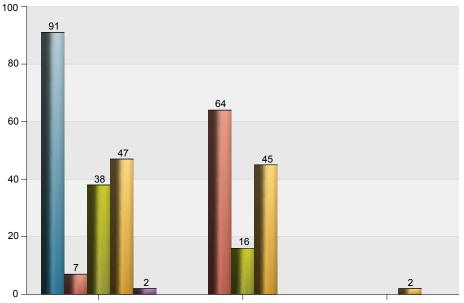






Race/Ethnicity		American Indian or Alaskan Native	Asian	Black or African American	Hispanic	More Than 1 Race	Native Hawaiian or Pacific Islander	Non- Resident Alien	Unknown	White	Total
Undergraduate	College Transfer Program Student	1	9	15	18	8	1		7	126	185
	Online Undergraduate Student	1	2	12	10	7			1	92	125
	Senior Citizen Undergrad								1	1	2
	Total of Student Type	2	11	27	28	15	1		9	219	312
Graduate	Graduate Student		9	73	22	17		3	12	399	535
	Online Graduate Student	3	13	29	16	16	1		5	327	410
	Senior Citizen Graduate			2		1				17	20
	Total of Student Type	3	22	104	38	34	1	3	17	743	965
Total of Race/E	thnicity	5	33	131	66	49	2	3	26	962	1277

The Citadel Graduate College: Enrollment by Degree Program Undergraduate Students



SCHOOL

School of Engineering

School of Humanities and Social Sciences

Swain Family School of Science and Mathematics

- Tommy and Victoria Baker School of Business
- Zucker Family School of Education

College Transfer Pgm Student Online Undergraduate Student Senior Citizen Undergrad

Degree Major (1st Concentration, 2nd Concentration)	College Transfer Program Student	Online Undergraduate Student	Senior Citizen Undergrad	Total
BA Criminal Justice		32		32
BA Intelligence and Security Stu		1		1
BA Intelligence and Security Stu (General Intelligence)	1	31		32
BA Political Science	6			6
BS Education Social Studies	2			2
BS Tac Strength and Conditioning		16		16
BSBA Business Administration	47	45	2	94
BSCE Civil Engineering	25			25
BSCONE Construction Engineering	1			1
BSEE Electrical Engineering	31			31
BSME Mechanical Engineering	34			34
BSN Nursing	38			38
Total	185	125	2	312

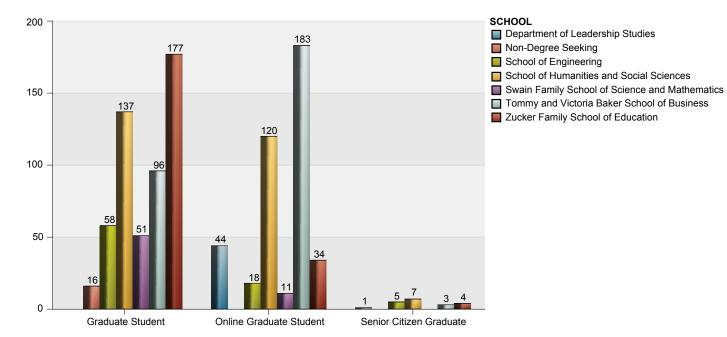
The Citadel Graduate College: Enrollment by Secondary Program Undergraduate Students

Degree Major (1st Concentration, 2nd Concentration)	Online Undergraduate Student	Total
BA Intelligence and Security Stu (General Intelligence)	1	1
Total	1	1

The Citadel Graduate College: Enrollment by Minor Undergraduate Students

Minor	Online Undergraduate Student	Total of Minor
Cyber Interdisciplinary Stud	2	2
Intelligence and Homeland Secu	1	1
Total	3	3

The Citadel Graduate College: Enrollment by Degree Program Graduate Students

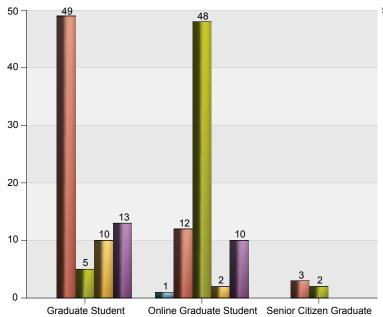


Degree Major (1st Concentration, 2nd Concentration)	Graduate Student	Online Graduate Student	Senior Citizen Graduate	Total
CERT Higher Education Leadership		8	1	9
CERT Intelligence Analysis		13		13
CERT Leadership		15		15
CERT Literacy Education	1			1
CERT Military Leadership		1		1
CERT Sport Management	1			1
CERT Structural Engineering	1	3		4
CERT Student Affairs	2			2
CERT Tac Performance and Resiliency		11		11
CERT Tech Project Mgmt	3		1	4
CERT Technical Program Management	2			2
EDS Educational Ldrshp School Supt	14			14
EDS School Psychology	31			31
MA Biology	13			13
MA English	5			5
MA History	2			2
MA Intelligence and Security Stu		1		1
MA Intelligence and Security Stu (Intelligence General)		25		25
MA Intelligence and Security Stu (Leadership)		15	2	17
MA Military History		26	5	31
MA Poli Sci Intl and Mlty Affairs	2	12		14
MA Psychology (Clinical Counseling)	87			87
MA Social Science	10	13		23
MA Sport Management	7			7

The Citadel Graduate College: Enrollment by Degree Program Graduate Students

Degree Major (1st Concentration, 2nd Concentration)	Graduate Student	Online Graduate Student	Senior Citizen Graduate	Total
MAT Middle Grades (Social Science Concentration)	1			1
MAT Physical Education	8			8
MAT Secondary Educ Social Studies	8			8
MAT Secondary Education Biology	3			3
MAT Secondary Education English	3			3
MAT Secondary Education Math	4			4
MBA Business Administration	96	183	3	282
MED Counselor Education (Elementary)	26		1	27
MED Counselor Education (Secondary)	31			31
MED Educ Ldrshp School Admin (Elementary Administration)	18			18
MED Educ Ldrshp School Admin (Secondary Administration)	39		1	40
MED Higher Education Leadership		11		11
MED Interdisciplinary STEM Educ		13	1	14
MED Literacy Education	14			14
MS Civil Engineering	7	1		8
MS Computer and Informa Sciences (Computer and Informa Sciences)	2			2
MS Computer and Informa Sciences (Cybersecurity)	2			2
MS Computer and Informa Sciences (Software Engineering)	1			1
MS Electrical Engineering	5			5
MS Health Exercise Sport Science	17			17
MS Health Exercise Sport Science (Tac Performance and Resiliency)	8			8
MS Instruct Sys Des & Perf Impro	5	2		7
MS Leadership		43	1	44
MS Mechanical Engineering	6	1		7
MS Project Management	34	13	4	51
NDG Secondary Administration	2			2
NDG Undeclared Graduate	14			14
Total	535	410	20	965

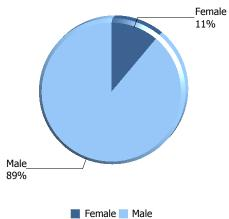
The Citadel Graduate College: Enrollment by Secondary Program Graduate Students



School
Department of Leadership Studies
School of Engineering
School of Humanities and Social Sciences
Swain Family School of Science and Mathematics
Zucker Family School of Education

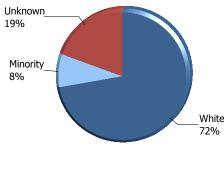
Degree Major (1st Concentration, 2nd Concentration)	Graduate Student	Online Graduate Student	Senior Citizen Graduate	Total
CERT Computer Science Software Eng	1			1
CERT Cybersecurity	3			3
CERT Higher Education Leadership		7		7
CERT Intelligence Analysis	1	7		8
CERT Leadership	4	41	2	47
CERT Literacy Education	11			11
CERT Manufacturing Engineering			1	1
CERT Military Leadership		1		1
CERT Sport Management	6	1		7
CERT Structural Engineering	1			1
CERT Student Affairs	1	2		3
CERT Systems Engineering Management	4			4
CERT Tac Performance and Resiliency		1		1
CERT Technical Program Management	4	1		5
CERT Technical Project Management	38	10	2	50
MED Counselor Education	1			1
MS Instruct Sys Des & Perf Impro		1		1
MS Project Management	2	1		3
Total	77	73	5	155

Active Duty Students: Enrollment by Gender



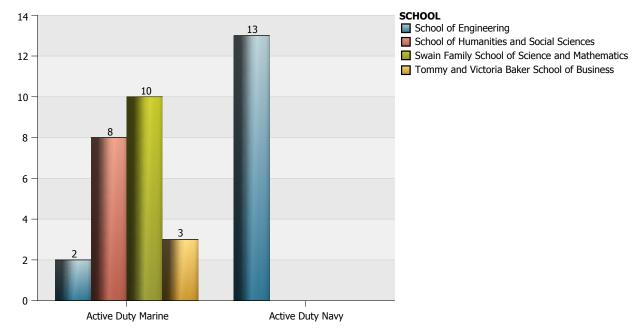
Gender	Female	Male	Total
Active Duty Marine	2	21	23
Active Duty Navy	2	11	13
Total of Gender	4	32	36

Active Duty Students: Enrollment by Race/Ethnicity



	Race/Ethnicity	Black or African American	Hispanic	More Than 1 Race	Unknown	White	Total
	Active Duty Marine	1		1	3	18	23
te	Active Duty Navy		1		4	8	13
6	Total of Race/Ethnicity	1	1	1	7	26	36

White 📕 Minority 📕 Unknown



Active Duty Students: Enrollment by Degree Program

Degree Major (1st Concentration, 2nd Concentration)	Active Duty Marine	Active Duty Navy	Total
BA Criminal Justice	3		3
BA Intelligence and Security Stu	1		1
BA Intelligence and Security Stu (Counterterrorism)	1		1
BA Political Science (American Govt)	2		2
BA Political Science (Intl and Mlty Affairs)	1		1
BS Biology	1		1
BS Computer Science	2		2
BS Exercise Science	5		5
BS Sport Management	2		2
BSBA Finance	1		1
BSBA Supply Chain Management	2		2
BSCONE Construction Engineering	1		1
BSEE Electrical Engineering		7	7
BSME Mechanical Engineering	1	6	7
Total	23	13	36

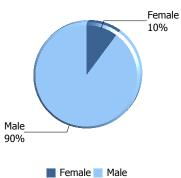
Active Duty Students: Enrollment by Secondary Program

Degree Major (1st Concentration, 2nd Concentration)	Active Duty Marine	Total
BA Criminal Justice	1	1
BA English	1	1
BA History	2	2
BA Intelligence and Security Stu (Military Intelligence)	1	1
BS Cyber Operations	1	1
BSBA Finance	1	1
Total	7	7

Active Duty Students: Enrollment by Minor

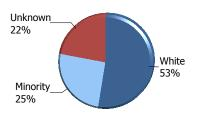
Minor	Active Duty Marine	Total of Minor
Business Administration	1	1
Cybersecurity	1	1
Economics	1	1
English	2	2
Intelligence and Homeland Secu	1	1
Management Info Systems	1	1
Public Policy	1	1
Sport Coaching	1	1
Total	9	9

Veteran Day Students: Enrollment by Gender



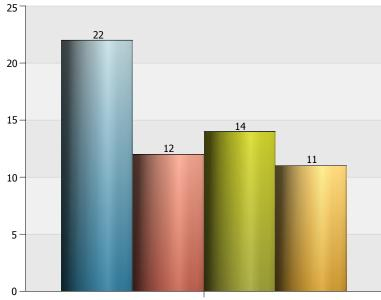
Gender	Female	Male	Total
Veteran Students (Day)	6	53	59
Total of Gender	6	53	59

Veteran Day Students: Enrollment by Race/Ethnicity



White Minority	Unknown					
Race/Ethnicity	American Indian or Alaskan Native	Black or African American	Hispanic	Unknown	White	Total
Veteran Students (Day)	1	6	8	13	31	59
Total of Race/Ethnicity	1	6	8	13	31	59

Veteran Day Students: Enrollment by Degree Program



Veteran Students (Day)

Degree Major (1st Concentration, 2nd Concentration)	Veteran Students (Day)	Total
BA Criminal Justice	3	3
BA History	1	1
BA Intelligence and Security Stu	1	1
BA Intelligence and Security Stu (Counterterrorism)	4	4
BA Intelligence and Security Stu (General Intelligence)	1	1
BA Political Science	1	1
BA Political Science (Law and Legal Studies)	1	1
BS Biology	2	2
BS Chemistry	1	1
BS Computer Science	7	7
BS Exercise Science	3	3
BS Sport Management	1	1
BSBA Accounting	2	2
BSBA Business Administration	7	7
BSBA Finance	2	2
BSCE Civil Engineering	8	8
BSCMPE Computer Engineering	1	1
BSEE Electrical Engineering	4	4
BSME Mechanical Engineering	9	9
Total	59	59

SCHOOL

- School of Engineering
- School of Humanities and Social Sciences
- Swain Family School of Science and Mathematics
- Tommy and Victoria Baker School of Business

Veteran Day Students: Enrollment by Secondary Program

Degree Major (1st Concentration, 2nd Concentration)	Veteran Students (Day)	Total
BA Criminal Justice	1	1
BSBA Accounting	1	1
Total	2	2

Veteran Day Students: Enrollment by Minor

Minor	Veteran Students (Day)	Total of Minor
Cyber Interdisciplinary Stud	1	1
Entrepreneurship	1	1
Fine Arts	2	2
Molecular Biol and Biochm Biol	1	1
Total	5	5