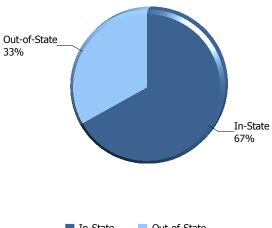
# The Citadel: Enrollment by Residency



CHE Residency Classification for Fee Purposes	In-State	Out-of-State	Total
Active Duty Students	30		30
Cadets	1378	848	2226
College Transfer Program Students	184	47	231
Fifth Year Day Students	18	5	23
Graduate Students	761	303	1064
Off Campus Students Enrolled in Citadel Courses	17	15	32
Transient Students	25	14	39
Veteran Students (Day)	81	1	82
Total of Residency	2494	1233	3727

In-State

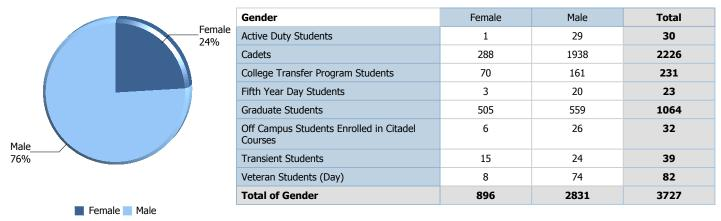
Out-of-State

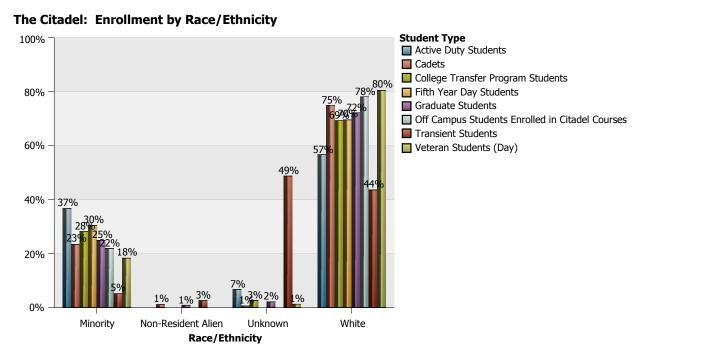
Active Duty Students	In-State	(A) Resident Exception: Military Personnel and their Dependents	10
Active Duty Students	In-State		-
		(I) Resident Exception: Covered Individuals Receiving Veterans GI Bill Chapter 30 and 33 Education Benefits	7
		SC Resident	13
	Total		30
Cadets	In-State	(A) Resident Exception: Military Personnel and their Dependents	6
		(B) Resident Exception: Faculty and Administration Employees and their Dependents	2
		(C) Resident Exception: Full-time Employee and their Dependents	7
		(D) Resident Exception: Retired Persons and their Dependents	7
		(F) Resident Exception: Scholarships Approved by Boards of Trustees	35
		(I) Resident Exception: Covered Individuals Receiving Veterans GI Bill Chapter 30 and 33 Education Benefits	130
		SC Resident	1191
	Out-of- State	Non SC Resident	848
	Total		2226
College Transfer Program Students	In-State	(I) Resident Exception: Covered Individuals Receiving Veterans GI Bill Chapter 30 and 33 Education Benefits	8
		SC Resident	176
	Out-of- State	Non SC Resident	47
	Total		231
Fifth Year Day Students	In-State	(F) Resident Exception: Scholarships Approved by Boards of Trustees	2
		(I) Resident Exception: Covered Individuals Receiving Veterans GI Bill Chapter 30 and 33 Education Benefits	1
		SC Resident	15
	Out-of- State	Non SC Resident	5
	Total		23

# The Citadel: Enrollment by Residency

Graduate Students	In-State	(C) Resident Exception: Full-time Employee and their Dependents	1	
		(I) Resident Exception: Covered Individuals Receiving Veterans GI Bill Chapter 30 and 33 Education Benefits	16	
		SC Resident	741	
	Out-of- State	Non SC Resident	303	
	Total		1064	
Off Campus Students Enrolled in Citadel	In-State	SC Resident	17	
Courses	Out-of- State	Non SC Resident	15	
	Total	Total		
Transient Students	In-State	SC Resident	25	
	Out-of- State	Non SC Resident	14	
	Total		39	
Veteran Students (Day)	In-State	(A) Resident Exception: Military Personnel and their Dependents	1	
		(I) Resident Exception: Covered Individuals Receiving Veterans GI Bill Chapter 30 and 33 Education Benefits	34	
		SC Resident	46	
	Out-of- State	Non SC Resident	1	
	Total		82	
Total			3727	

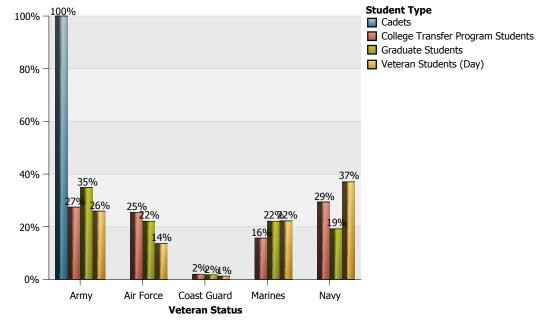
#### The Citadel: Enrollment by Gender





Race/Ethnicity	American Indian or Alaskan Native	Asian	Black or African American	Hispanic	More Than 1 Race	Native Hawaiian or Pacific Islander	Non- Resident Alien	Unknown	White	Total
Active Duty Students			2	4	4	1		2	17	30
Cadets	6	46	163	191	108	7	24	12	1669	2226
College Transfer Program Students		4	26	25	9	1		6	160	231
Fifth Year Day Students		1	2	3	1				16	23
Graduate Students	2	25	139	56	41	2	9	22	768	1064
Off Campus Students Enrolled in Citadel Courses		1	2	4					25	32
Transient Students			1	1			1	19	17	39
Veteran Students (Day)	1	2		9	2	1		1	66	82
Total of Race/Ethnicity	9	79	335	293	165	12	34	62	2738	3727





Student Type	Air Force	Army	Coast Guard	Marines	Navy	Total
Cadets		1				1
College Transfer Program Students	13	14	1	8	15	51
Graduate Students	38	60	3	38	33	172
Veteran Students (Day)	11	21	1	18	30	81
Total	62	96	5	64	78	305

\* Veteran status is self-reported.

# The Citadel: Undergraduate Primary Program Enrollment

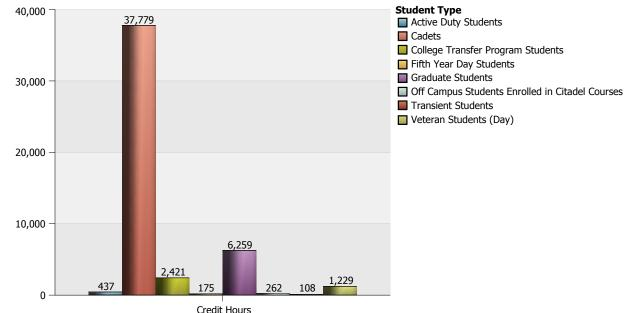
Primary Program	Count
BA Chemistry	6
BA Chemistry (Biochemistry)	1
BA Criminal Justice	163
BA English	9
BA History	54
BA Intelligence and Security Stu	62
BA Intelligence and Security Stu (Business Intelligence)	18
BA Intelligence and Security Stu (Chinese Area Studies)	9
BA Intelligence and Security Stu (Counterterrorism)	74
BA Intelligence and Security Stu (General Intelligence)	90
BA Intelligence and Security Stu (Military Intelligence, Chinese Area Studies)	1
BA Intelligence and Security Stu (Military Intelligence)	115
BA Modern Language (French)	1
BA Modern Language (Spanish)	2
BA Political Science	17
BA Political Science (American Govt)	20
BA Political Science (Intl and Mlty Affairs)	56
BA Political Science (Law and Legal Studies)	40
BA Psychology	53
BS Biology	133
BS Chemistry	10
BS Chemistry (Biochemistry)	15
BS Computer Science	54
BS Computer Science (Computer Information Systems)	1
BS Cyber Operations	81
BS Exercise Science	104
BS Mathematics	11
BS Physical Education (Physical Education Teaching)	2
BS Physical Education (Pre Physical Educ Teaching)	10
BS Physics	22
BS Pre-Secondary Education (Education Biology)	1
BS Pre-Secondary Education (Education Social Studies)	7
BS Secondary Education (Education Biology)	1
BS Secondary Education (Education Social Studies)	18
BS Sport Management	35
BS Strength and Conditioning	10
BS Tac Strength and Conditioning	10
BSBA Accounting	48
BSBA Business Administration	132
BSBA Finance	136
BSBA Management	137
BSBA Marketing & Business Dev	161
BSBA Supply Chain Management	131
BSCE Civil Engineering	128

# The Citadel: Undergraduate Primary Program Enrollment

Primary Program	Count
BSCMPE Computer Engineering	18
BSCONE Construction Engineering	61
BSEE Electrical Engineering	80
BSME Mechanical Engineering	233
BSN Nursing	43
NDG Undeclared Undergraduate	37
Overall - Total	2661

# The Citadel: Undergraduate Secondary Program Enrollment

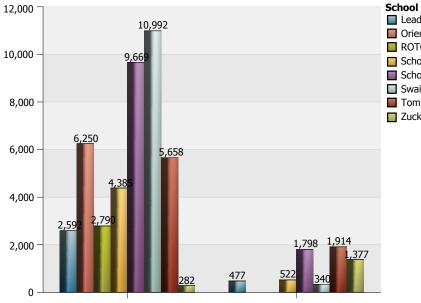
······································	iogic
Perogram	Count
BA Psychology	6
BA Political Science (Intl and Mlty Affairs)	7
BA Intelligence and Security Stu	10
BA Political Science (Law and Legal Studies)	2
BA History	4
BSBA Supply Chain Management	2
BSBA Management	1
BS Cyber Operations	6
BA Modern Language (German)	4
BA Modern Language	1
BS Physics	1
BA English	5
BS Chemistry	1
BA Criminal Justice	7
BA Modern Language (Spanish)	15
BSCONE Construction Engineering	1
BA Political Science	2
BS Biology	4
BSBA Finance	1
BSEE Electrical Engineering	1
BS Computer Science	13
BA Intelligence and Security Stu (Business Intelligence)	1
BSBA Business Administration	2
BA Intelligence and Security Stu (Military Intelligence)	1
BA Modern Language (French)	2
BA Chemistry	1
BS Mathematics	2
BA Intelligence and Security Stu (Counterterrorism)	2
Overall - Total	105



#### The Citadel: Credit Hours and Full-time Equivalency (FTE) Data by Student Type

Credit II	ours	
	Credit Hours	FTE
Active Duty Students	437	36.42
Cadets	37,779	3,148.25
College Transfer Program Students	2,421	201.75
Fifth Year Day Students	175	14.58
Graduate Students	6,259	695.44
Off Campus Students Enrolled in Citadel Courses	262	21.83
Transient Students	108	9.00
Veteran Students (Day)	1,229	102.42
Total	48,670	4,229.69





Leadership Studies
 Orientation/Miscellaneous

- ROTC
- School of Engineering
- School of Humanities and Social Sciences
- Swain Family School of Science and Mathematics
- Tommy and Victoria Baker School of Business

Zucker Family School of Education

Und	ora	rad	ua	tο
unu	ery	Iau	ua	ιe

Graduate

Department and Subject Area		1 Lower Division	2 Upper Division	3 Graduate	Total
Accounting and Finance	Accounting	621	240	168	1,029
	Finance, General		531	171	702
	Total of Department	621	771	339	1,731
Aerospace Studies	Air Force ROTC	397	117		514
	Total of Department	397	117		514
Biology	Biology and Biological Science	1,495	293	19	1,807
	Total of Department	1,495	293	19	1,807
Chemistry	Chemistry	1,202	191		1,393
	Total of Department	1,202	191		1,393
Civil and Environmental Engineering	Civil Engineering	453	1,152	99	1,704
	Construction Engineering		362		362
	Total of Department	453	1,514	99	2,066
Criminal Justice	Computer & Information Systems		60		60
	Crim Just and Law Enf Admin	396	576	87	1,059
	English Language and Lit		36		36
	Homeland Secuity		120		120
	Sociology	105			105
	Total of Department	501	792	87	1,380
Cyber and Computer Sciences	Computer and Info Sciences	578	663	108	1,349
	Project Management			6	6
	Total of Department	578	663	114	1,355
Electrical and Computer Engineering	Electrical & Electronics Eng	72	698	42	812
	Total of Department	72	698	42	812
Engineering Leadership and Program Management	Engineering and Industrial Mgt			102	102

The Citadel ~ Office of Institutional Research

# The Citadel: Credit Hours by Department

Department and Subject Area		1 Lower Division	2 Upper Division	3 Graduate	Total
Engineering Leadership and Program	Project Management		48	222	270
Management	Total of Department		48	324	372
English, Fine Arts and Communications	Communication, General	753	12		765
	English Language and Lit	75	105	39	219
	Film/Cinema Studies		72		72
	Fine Arts & Art Studies, Other	126	678		804
	Philosophy	81	3		84
	Total of Department	1,035	870	39	1,944
General Education	Behavioral Sciences		966		966
	English Language and Lit	99			99
	General Studies	123	36		159
	Liberal Arts and Sciences	2,391			2,391
	Multi/Interdisciplinary Stud		252		252
	Multi/Interdisciplinary, Other		1,383		1,383
	Natural Sciences		875		875
	Total of Department	2,613	3,512		6,125
Health and Human Performance	Gerontology		44		44
	Kinesiology and Exer Science	1,061	435	207	1,703
	Phys Ed Teaching and Coaching	258	606		864
	Total of Department	1,319	1,085	207	2,611
listory	History	204	687	78	969
	History Other	63			63
	Military History			216	216
	Total of Department	267	687	294	1,248
Honors	Biology and Biological Science		6		6
	Business Admin and Management		3		3
	Chemistry		3		3
	English Language and Lit		3		3
	Mathematics	52			52
	Total of Department	52	15		67
ntelligence and Security Studies	Homeland Secuity	24			24
	Intelligence, General	408	918	309	1,635
	Total of Department	432	918	309	1,659
eadership Studies	Liberal Arts and Sciences	1,565	12		1,577
	Organizational Leadership	28	987	477	1,492
	Total of Department	1,593	999	477	3,069
Management and Entrepreneurship	Business Admin & Mgmt, General	996	1,098	1,014	3,108
	Entrepreneurship/Entre Studies		378	177	555
	Total of Department	996	1,476	1,191	3,663

# The Citadel: Credit Hours by Department

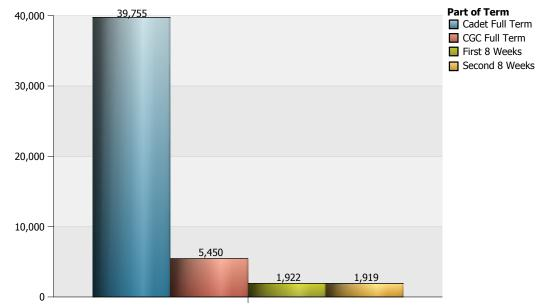
Department and Subject Area		1 Lower Division	2 Upper Division	3 Graduate	Total
Marketing, Supply Chain Management and Economics	Business/Managerial Economics	663	15		678
	Logistics, Materials, and Supp		519	180	699
	Marketing/Marketing Mgmt, Gen		549	204	753
	Total of Department	663	1,083	384	2,130
Mathematical Sciences	Mathematics	2,812	171		2,983
	Total of Department	2,812	171		2,983
Mechanical Engineering	Computer Engineering	94			94
	Mechanical Engineering	59	1,365	57	1,481
	Total of Department	153	1,365	57	1,575
Ailitary Science	Army ROTC	832	795		1,627
	Total of Department	832	795		1,627
Nodern Languages, Literatures and Cultures	Chinese Language and Lit	156	24		180
	French Language and Lit	237	24		261
	German Language and Lit	333	36		369
	Spanish Language and Lit	1,335	132	3	1,470
	Total of Department	2,061	216	3	2,280
Naval Science	Navy and Marine Corps ROTC	431	218		649
	Total of Department	431	218		649
Drientation/Miscellaneous	Liberal Arts and Sciences	58			58
	Total of Department	58			58
ysics	Astronomy	153			153
	Physics	600	58		658
	Total of Department	753	58		811
Political Science	Political Sci and Government	303	876	168	1,347
	Total of Department	303	876	168	1,347
Psychology	Psychology	384	327	898	1,609
	Total of Department	384	327	898	1,609
School of Engineering	General Engineering	82			82
	Total of Department	82			82
Swain Family Department of Nursing	Registered Nursing/Reg Nurse	76	296		372
	Total of Department	76	296		372
Tommy and Victoria Baker School of Business	Business Admin & Mgmt, General	48			48
	Total of Department	48			48
Zucker Family School of Education	Ed Leadership and Admin			3	3
	Educational/Instructional Tech			57	57
	Higher Education			18	18
	Secondary Ed and Teaching	162	120	1,239	1,521
	STEM Education			60	60
	Total of Department	162	120	1,377	1,659

# The Citadel: Credit Hours by Department

Department and Subject Area	1 Lower Division	2 Upper Division	3 Graduate	Total
Total Overall	22,444	20,174	6,428	49,046

\* Data includes consortium hours.

#### The Citadel: Credit Hours by Part of Term

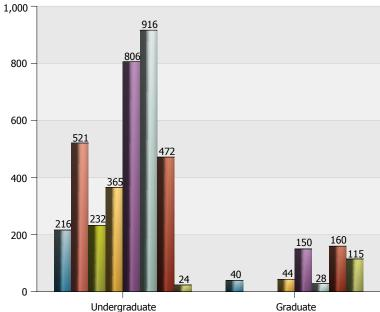


Part of Term		1 Undergraduate	2 Graduate	Total
Part of Term Cadet Full Term	Accounting and Finance	1,233		1,233
	Aerospace Studies	514		514
	Associate VP Academic Affairs	7,106		7,106
	Biology	1,788		1,788
	Chemistry	1,393		1,393
	Civil and Environ Engineering	1,571		1,571
	Criminal Justice	978		978
	Cyber and Computer Sciences	1,241		1,241
	Elect and Computer Engineering	542		542
	Engineer Leadrshp and Prg Mgmt	48		48
	English	2,004		2,004
	Health and Human Performance	2,183		2,183
	History	954		954
	Intelligence and Security Stud	1,170		1,170
	Leadership	999		999
	Management & Entrepreneurship	1,968		1,968
	Marketing Supply Chain & Econo	1,515		1,515
	Mathematical Sciences	2,972		2,972
	Mechanical Engineering	1,368		1,368
	Military Science	1,627		1,627
	Misc Courses and Majors	15		15
	Modern Language Lit and Cult	2,277		2,277
	Naval Science	649		649
	Nursing	134		134
	Orientation/Leadership	513		513
	Physics	811		811
	Political Science	1,155		1,155

#### The Citadel: Credit Hours by Part of Term

Part of Term		1 Undergraduate	2 Graduate	Total
Cadet Full Term	Psychology	711		711
	School of Education	234		234
	School of Engineering	82		82
	Total of Part of Term	39,755		39,755
CGC Full Term	Biology		19	19
	Civil and Environ Engineering	369	99	468
	Criminal Justice	315	87	402
	School of Education School of Engineering Total of Part of Term Biology Civil and Environ Engineering Criminal Justice Cyber and Computer Sciences Elect and Computer Engineering Engineer Leadrshp and Prg Mgn English Health and Human Performance History Intelligence and Security Stud Leadership Mathematical Sciences Mechanical Engineering Modern Language Lit and Cult Nursing Political Science Psychology School of Education Total of Part of Term Accounting and Finance Health and Human Performance Eadership Management & Entrepreneurshi Marketing Supply Chain & Econo School of Education Total of Part of Term Accounting and Finance Leadership School of Business School of Education Total of Part of Term Accounting and Finance Leadership Management & Entrepreneurshi Marketing Supply Chain & Econo School of Education Total of Part of Term Accounting and Finance Psychology School of Business School of Education		114	114
	Elect and Computer Engineering	228	42	270
	Engineer Leadrshp and Prg Mgmt		354	354
	English		39	39
	Health and Human Performance	6	144	150
	Psychology         School of Education         School of Engineering         Total of Part of Term         Biology         Civil and Environ Engineering         Civil and Computer Sciences         Elect and Computer Engineering         English         Health and Human Performance         History         Intelligence and Sccurity Stud         Kadership         Mathematical Sciences         Nursing         Political Science         Nursing         Political Science         Polychology         School of Education         Mathematical Sciences         Machanical Engineering         Marketing Supply Chain & Econo         Misc Courses and Majors         Psychology         School of Education         Giolo f Business         School of Business         School of Business         School of Education         Marketing Supply Chain & Econo         Misc Courses and Majors         Psychology         School of Education         Marketing Supply Chain & Econo         Marketing Supply Chain & Econo         Marketing Supply Chain & Econo         Marketin		294	294
		180	309	489
	Leadership		18	18
	Mathematical Sciences	63		63
	Mechanical Engineering	150	27	177
	Modern Language Lit and Cult		3	3
	Nursing	238		238
	Political Science	24	168	192
	Psychology		879	879
	School of Education	48	1,233	1,281
	Total of Part of Term	1,621	3,829	5,450
First 8 Weeks	Accounting and Finance	102	147	249
	Health and Human Performance	128	27	155
	Leadership		207	207
	Management & Entrepreneurship	285	294	579
	Marketing Supply Chain & Econo	153	219	372
	Misc Courses and Majors	32		32
			19	19
	School of Business		240	240
	School of Education		69	69
	Total of Part of Term	700	1,222	1,922
Second 8 Weeks	Accounting and Finance	57	192	249
	Civil and Environ Engineering	27		27
		87	36	123
	Leadership		252	252
	Management & Entrepreneurship	219	381	600
	Marketing Supply Chain & Econo	126	165	291
		26		26
			276	276
			75	75
		542	1,377	1,919





School

- Leadership Studies Orientation/Miscellaneous
- ROTC
- School of Engineering
- School of Humanities and Social Sciences
- Swain Family School of Science and Mathematics
- Tommy and Victoria Baker School of Business Zucker Family School of Education

Undergraduate

Department and Subject Area			2 Upper Division	3 Graduate	Total
Accounting and Finance	Accounting	51.75	20.00	18.67	90.42
	Finance, General		44.25	19.00	63.25
	Total of Department	51.75	64.25	37.67	153.67
Aerospace Studies	Air Force ROTC	33.08	9.75		42.83
	Total of Department	33.08	9.75		42.83
Biology	Biology and Biological Science	124.58	24.42	2.11	151.11
	Total of Department	124.58	24.42	2.11	151.11
Chemistry	Chemistry	100.17	15.92		116.08
	Total of Department	100.17	15.92		116.08
Civil and Environmental Engineering	Civil Engineering	37.75	96.00	11.00	144.75
	Construction Engineering		30.17		30.17
	Total of Department	37.75	126.17	11.00	174.92
Criminal Justice	Computer & Information Systems		5.00		5.00
	Crim Just and Law Enf Admin	33.00	48.00	9.67	90.67
	English Language and Lit		3.00		3.00
	Homeland Secuity		10.00		10.00
	Sociology	8.75			8.75
	Total of Department	41.75	66.00	9.67	117.42
Cyber and Computer Sciences	Computer and Info Sciences	48.17	55.25	12.00	115.42
	Project Management			0.67	0.67
	Total of Department	48.17	55.25	12.67	116.08
Electrical and Computer Engineering	Electrical & Electronics Eng	6.00	58.17	4.67	68.83
	Total of Department	6.00	58.17	4.67	68.83
Engineering Leadership and Program Management	Engineering and Industrial Mgt			11.33	11.33

# The Citadel: Full-time Equivalency (FTE) Data by Department

Department and Subject Area		1 Lower Division	2 Upper Division	3 Graduate	Total
Engineering Leadership and Program	Project Management		4.00	24.67	28.67
Management	Total of Department		4.00	36.00	40.00
nglish, Fine Arts and Communications	Communication, General	62.75	1.00		63.75
	English Language and Lit	6.25	8.75	4.33	19.33
	Film/Cinema Studies		6.00		6.00
	Fine Arts & Art Studies, Other	10.50	56.50		67.00
	Philosophy	6.75	0.25		7.00
	Total of Department	86.25	72.50	4.33	163.08
General Education	Behavioral Sciences		80.50		80.50
	English Language and Lit	8.25			8.25
	General Studies	10.25	3.00		13.25
	Liberal Arts and Sciences	199.25			199.25
	Multi/Interdisciplinary Stud		21.00		21.00
	Multi/Interdisciplinary, Other		115.25		115.25
	Natural Sciences		72.92		72.92
	Total of Department	217.75	292.67		510.42
lealth and Human Performance	Gerontology		3.67		3.67
	Kinesiology and Exer Science	88.42	36.25	23.00	147.67
	Phys Ed Teaching and Coaching	21.50	50.50		72.00
	Total of Department	109.92	90.42	23.00	223.33
listory	History	17.00	57.25	8.67	82.92
	History Other	5.25			5.25
	Military History			24.00	24.00
	Total of Department	22.25	57.25	32.67	112.17
lonors	Biology and Biological Science		0.50		0.50
	Business Admin and Management		0.25		0.25
	Chemistry		0.25		0.25
	English Language and Lit		0.25		0.25
	Mathematics	4.33			4.33
	Total of Department	4.33	1.25		5.58
ntelligence and Security Studies	Homeland Secuity	2.00			2.00
	Intelligence, General	34.00	76.50	34.33	144.83
	Total of Department	36.00	76.50	34.33	146.83
eadership Studies	Liberal Arts and Sciences	130.42	1.00		131.42
	Organizational Leadership	2.33	82.25	53.00	137.58
	Total of Department	132.75	83.25	53.00	269.00
lanagement and Entrepreneurship	Business Admin & Mgmt, General	83.00	91.50	112.67	287.17
	Entrepreneurship/Entre Studies		31.50	19.67	51.17
	Total of Department	83.00	123.00	132.33	338.33

# The Citadel: Full-time Equivalency (FTE) Data by Department

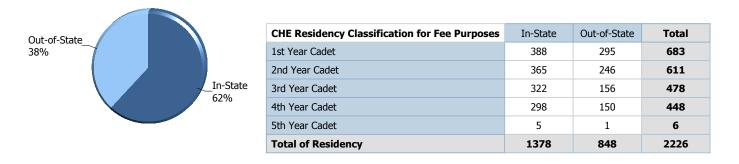
Department and Subject Area		1 Lower Division	2 Upper Division	3 Graduate	Total
Marketing, Supply Chain Management and Economics	Business/Managerial Economics	55.25	1.25		56.50
	Logistics, Materials, and Supp		43.25	20.00	63.25
	Marketing/Marketing Mgmt, Gen		45.75	22.67	68.42
	Total of Department	55.25	90.25	42.67	188.17
Mathematical Sciences	Mathematics	234.33	14.25		248.58
	Total of Department	234.33	14.25		248.58
Mechanical Engineering	Computer Engineering	7.83			7.83
	Mechanical Engineering	4.92	113.75	6.33	125.00
	Total of Department	12.75	113.75	6.33	132.83
Military Science	Army ROTC	69.33	66.25		135.58
	Total of Department	69.33	66.25		135.58
Modern Languages, Literatures and Cultures	Chinese Language and Lit	13.00	2.00		15.00
	French Language and Lit	19.75	2.00		21.75
	German Language and Lit	27.75	3.00		30.75
	Spanish Language and Lit	111.25	11.00	0.33	122.58
	Total of Department	171.75	18.00	0.33	190.08
Naval Science	Navy and Marine Corps ROTC	35.92	18.17		54.08
	Total of Department	35.92	18.17		54.08
Drientation/Miscellaneous	Liberal Arts and Sciences	4.83			4.83
	Total of Department	4.83			4.83
hysics	Astronomy	12.75			12.75
	Physics	50.00	4.83		54.83
	Total of Department	62.75	4.83		67.58
Political Science	Political Sci and Government	25.25	73.00	18.67	116.92
	Total of Department	25.25	73.00	18.67	116.92
Psychology	Psychology	32.00	27.25	99.78	159.03
	Total of Department	32.00	27.25	99.78	159.03
School of Engineering	General Engineering	6.83			6.83
	Total of Department	6.83			6.83
Swain Family Department of Nursing	Registered Nursing/Reg Nurse	6.33	24.67		31.00
	Total of Department	6.33	24.67		31.00
Tommy and Victoria Baker School of Business	Business Admin & Mgmt, General	4.00			4.00
	Total of Department	4.00			4.00
Zucker Family School of Education	Ed Leadership and Admin			0.33	0.33
	Educational/Instructional Tech			6.33	6.33
	Higher Education			2.00	2.00
	Secondary Ed and Teaching	13.50	10.00	137.67	161.17
	STEM Education			6.67	6.67
	Total of Department	13.50	10.00	153.00	176.50

# The Citadel: Full-time Equivalency (FTE) Data by Department

Department and Subject Area	1 Lower Division	2 Upper Division	3 Graduate	Total
Total Overall	1,870.33	1,681.17	714.22	4,265.72

\* Data includes consortium hours.

#### South Carolina Corps of Cadets: Enrollment by Residency



In-State Out-of-State

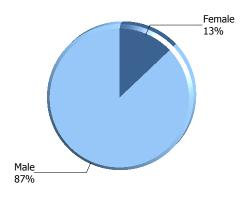
CHE Residency	Classificatio	n for Fee Purposes	
-	In-State	(D) Resident Exception: Retired Persons and their Dependents	1
		(I) Resident Exception: Covered Individuals Receiving Veterans GI Bill Chapter 30 and 33 Education Benefits	43
		SC Resident	344
	Out-of-State	Non SC Resident	295
	Total		683
2nd Year Cadet In-State		(A) Resident Exception: Military Personnel and their Dependents	
		(I) Resident Exception: Covered Individuals Receiving Veterans GI Bill Chapter 30 and 33 Education Benefits	44
		SC Resident	320
	Out-of-State	Non SC Resident	246
Total			611
3rd Year Cadet	In-State	(A) Resident Exception: Military Personnel and their Dependents	2
		(C) Resident Exception: Full-time Employee and their Dependents	5
		(D) Resident Exception: Retired Persons and their Dependents	2
		(F) Resident Exception: Scholarships Approved by Boards of Trustees	19
		(I) Resident Exception: Covered Individuals Receiving Veterans GI Bill Chapter 30 and 33 Education Benefits	23
		SC Resident	271
	Out-of-State	Non SC Resident	156
Total			478
4th Year Cadet	In-State	(A) Resident Exception: Military Personnel and their Dependents	3
		(B) Resident Exception: Faculty and Administration Employees and their Dependents	2
I       3rd Year Cadet       I       4th Year Cadet		(C) Resident Exception: Full-time Employee and their Dependents	2
		(D) Resident Exception: Retired Persons and their Dependents	4
		(F) Resident Exception: Scholarships Approved by Boards of Trustees	16
		(I) Resident Exception: Covered Individuals Receiving Veterans GI Bill Chapter 30 and 33 Education Benefits	20
		SC Resident	251
	Out-of-State	Non SC Resident	150
	Total		448
5th Year Cadet	In-State	SC Resident	5
	Out-of-State	Non SC Resident	1
	Total		6

# South Carolina Corps of Cadets: Enrollment by Residency

Total

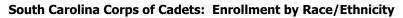
2226

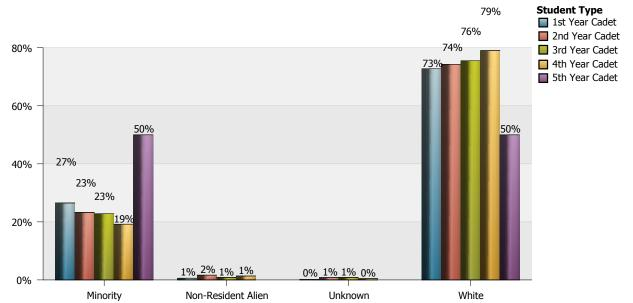
# South Carolina Corps of Cadets: Enrollment by Gender



Gender	Female	Male	Total
1st Year Cadet	90	593	683
2nd Year Cadet	90	521	611
3rd Year Cadet	56	422	478
4th Year Cadet	50	398	448
5th Year Cadet	2	4	6
Total of Gender	288	1938	2226

📕 Female 📃 Male





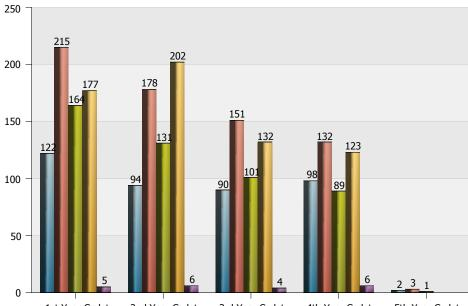
Race/Ethnicity

Race/Ethnicity	American Indian or Alaskan Native	Asian	Black or African American	Hispanic	More Than 1 Race	Native Hawaiian or Pacific Islander	Non- Resident Alien	Unknown	White	Total
1st Year Cadet	2	16	54	76	30	3	4	1	497	683
2nd Year Cadet	1	14	47	48	32		10	5	454	611
3rd Year Cadet	2	10	36	41	18	2	4	4	361	478
4th Year Cadet	1	6	25	25	27	2	6	2	354	448
5th Year Cadet			1	1	1				3	6
Total of Race/Ethnicity	6	46	163	191	108	7	24	12	1669	2226

Academic Classification	1st Year Cadet	2nd Year Cadet	3rd Year Cadet	4th Year Cadet	5th Year Cadet	Total
1) Freshman	636	71	2			709
2) Sophomore	41	468	37	1		547
3) Junior	6	68	366	22		462
4) Senior		4	73	425	6	508
Total	683	611	478	448	6	2226

# South Carolina Corps of Cadets: Enrollment by Academic Classification





#### SCHOOL

School of Engineering

School of Humanities and Social Sciences

Swain Family School of Science and Mathematics

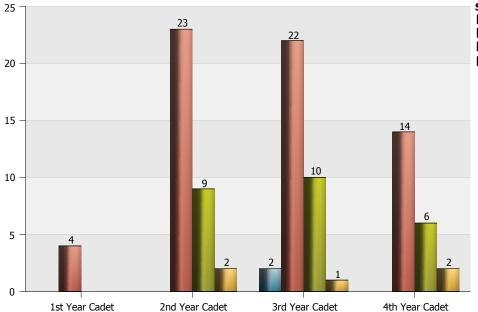
- Tommy and Victoria Baker School of Business
- Zucker Family School of Education

Degree Major (1st Concentration, 2nd Concentration)	1st Year Cadet	2nd Year Cadet	3rd Year Cadet	4th Year Cadet	5th Year Cadet	Total
BA Chemistry		1	3	1	Cuuct	5
BA Chemistry (Biochemistry)			1			1
BA Criminal Justice	41	36	27	32		136
BA English	2	2	2	1		7
BA History	22	11	7	11		51
BA Intelligence and Security Stu	20	21	8	5	1	55
BA Intelligence and Security Stu (Business Intelligence)	2	5	5	5		17
BA Intelligence and Security Stu (Chinese Area Studies)	2	3	2			7
BA Intelligence and Security Stu (Counterterrorism)	19	18	17	10	1	65
BA Intelligence and Security Stu (General Intelligence)	16	9	11	19	1	56
BA Intelligence and Security Stu (Military Intelligence, Chinese Area Studies)			1			1
BA Intelligence and Security Stu (Military Intelligence)	43	31	22	14		110
BA Modern Language (French)			1			1
BA Modern Language (Spanish)		2				2
BA Political Science	9	2	3			14
BA Political Science (American Govt)	4	7	3	6		20
BA Political Science (Intl and Mlty Affairs)	16	9	14	12		51
BA Political Science (Law and Legal Studies)	6	10	15	6		37
BA Psychology	13	12	13	11		49
BS Biology	63	28	18	24		133
BS Chemistry	3	3	2	2		10
BS Chemistry (Biochemistry)	5	5	3	2		15
BS Computer Science	18	12	4	13		47
BS Cyber Operations	26	20	21	11		78
BS Exercise Science	20	30	24	19		93

# South Carolina Corps of Cadets: Enrollment by Degree Program

Degree Major (1st Concentration, 2nd Concentration)	1st Year Cadet	2nd Year Cadet	3rd Year Cadet	4th Year Cadet	5th Year Cadet	Total
BS Mathematics	7	2	1	1		11
BS Physical Education (Physical Education Teaching)				2		2
BS Physical Education (Pre Physical Educ Teaching)	4	2	4			10
BS Physics	7	10	1	3		21
BS Pre-Secondary Education (Education Biology)		1				1
BS Pre-Secondary Education (Education Social Studies)	2		2	2		6
BS Secondary Education (Education Biology)				1		1
BS Secondary Education (Education Social Studies)	3	5	2	3		13
BS Sport Management	11	8	10	5		34
BSBA Accounting	7	8	15	16		46
BSBA Business Administration			3	49		52
BSBA Finance	40	43	29	18		130
BSBA Management	33	53	32	11		129
BSBA Marketing & Business Dev	54	56	25	13		148
BSBA Supply Chain Management	43	42	28	16		129
BSCE Civil Engineering	25	22	27	23	1	98
BSCMPE Computer Engineering	1	2	6	6		15
BSCONE Construction Engineering	17	15	11	14		57
BSEE Electrical Engineering	14	10	6	8		38
BSME Mechanical Engineering	65	45	40	47	1	198
BSN Nursing		10	9	6	1	26
Total	683	611	478	448	6	2226





#### School

School of Engineering

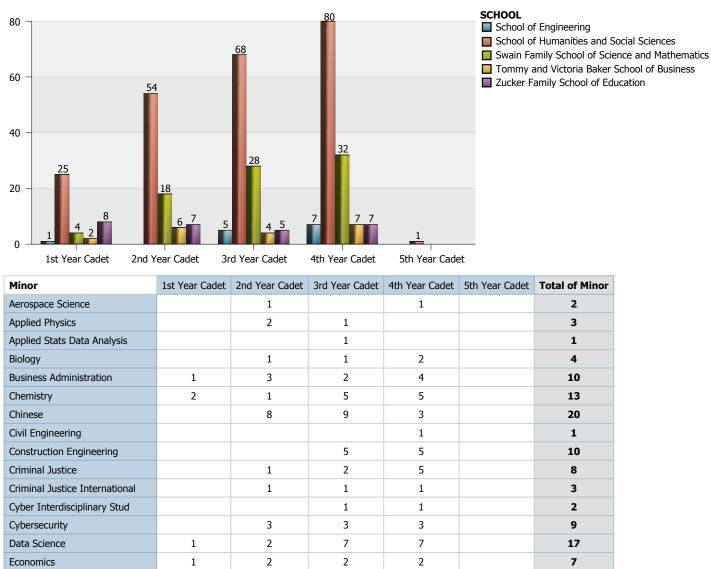
School of Humanities and Social Sciences

- Swain Family School of Science and Mathematics
- Tommy and Victoria Baker School of Business

Degree Major (1st Concentration, 2nd Concentration)	1st Year Cadet	2nd Year Cadet	3rd Year Cadet	4th Year Cadet	Total
BA Chemistry		1			1
BA Criminal Justice		3	2	2	7
BA English		4			4
BA History	1	2	1		4
BA Intelligence and Security Stu		2	4	2	8
BA Intelligence and Security Stu (Business Intelligence)			1		1
BA Intelligence and Security Stu (Counterterrorism)				2	2
BA Intelligence and Security Stu (Military Intelligence)			1		1
BA Modern Language				1	1
BA Modern Language (French)		2			2
BA Modern Language (German)		1	1	2	4
BA Modern Language (Spanish)	3	4	5	2	14
BA Political Science			1		1
BA Political Science (Intl and Mlty Affairs)		2	4		6
BA Political Science (Law and Legal Studies)		1		1	2
BA Psychology		2	2	2	6
BS Biology		2			2
BS Chemistry			1		1
BS Computer Science		3	5	4	12
BS Cyber Operations		1	3	2	6
BS Mathematics		2			2
BS Physics			1		1
BSBA Business Administration				1	1
BSBA Finance		1			1
BSBA Management			1		1
BSBA Supply Chain Management		1		1	2

# South Carolina Corps of Cadets: Enrollment by Secondary Program

Degree Major (1st Concentration, 2nd Concentration)	1st Year Cadet	2nd Year Cadet	3rd Year Cadet	4th Year Cadet	Total
BSCONE Construction Engineering			1		1
BSEE Electrical Engineering			1		1
Total	4	34	35	22	95



#### South Carolina Corps of Cadets: Enrollment by Minor

Education

English

Fine Arts

French

German

Electrical Engineering

Entrepreneurship

Health Education

Leadership Studies

Mathematics Applied

Mathematics Applied Stats

Mech Eng Mechatronics Track

History Military and Diplomtic

Intelligence and Security Stu

Intelligence and Homeland Secu

# South Carolina Corps of Cadets: Enrollment by Minor

Minor	1st Year Cadet	2nd Year Cadet	3rd Year Cadet	4th Year Cadet	5th Year Cadet	Total of Minor
Molecular Biol and Biochm Biol			1			1
Molecular Biol and Biochm Chem		1				1
Philosophy		1		1		2
Poli Sci Intl and Mlty Affairs			1	2		3
Poli Sci Law and Legal Studies	3		1	1		5
Psychology	1	3	4	8		16
Southern Studies			2			2
Spanish	16	12	9	5		42
Sport Coaching	1		1	1		3
Sport Management		2		1		3
Sustainability and Environ Stu			1			1
War Studies		2	1			3
Total	40	85	110	133	1	369

State	1st Year Cadet	2nd Year Cadet	3rd Year Cadet	4th Year Cadet	5th Year Cadet	Total of State
Alabama	6	4	6	3		19
Alaska	1					1
Arizona	4	3	2	1		10
Arkansas		1	1	3		5
California	9	12	8	5		34
Colorado	4	7	4			15
Connecticut	4	3	3	1		11
Delaware	2	4	2	2		10
Florida	36	25	17	22		100
Georgia	37	31	23	15	1	107
Guam	1	1				2
Hawaii			3			3
Idaho	1		1			2
Illinois	10	7	2	6		25
Indiana	3	6	4	1		14
Iowa	3		1			4
Kansas		6				6
Kentucky	2	5	5	4		16
Louisiana		2	3	4		9
Maine		2				2
Maryland	15	10	7	10		42
Massachusetts	5	4	4	3		16
Michigan	3	4	2	1		10
Military Europe	2	2		1		5
Military Pacific	3			2		5
Minnesota		1				1
Mississippi	2	2		3		7
Missouri	4	3				7
Montana		3				3
Nebraska			1	1		2
Nevada	2			2		4
New Hampshire	3		3			6
New Jersey	15	14	3	3		35
New York	8	15	17	15		55
North Carolina	44	40	28	31		143
Ohio	10	8	8	7		33
Oklahoma	1		1	2		4
Oregon	2	1				3
Pennsylvania	12	12	11	9		44
PR	1					1
Rhode Island	1	1		1		3
South Carolina	346	317	262	244	4	1173
South Dakota	1					1
Tennessee	11	9	5	8		33

#### South Carolina Corps of Cadets: Enrollment by State at Time of Admission

State	1st Year Cadet	2nd Year Cadet	3rd Year Cadet	4th Year Cadet	5th Year Cadet	Total of State
Texas	32	18	7	9		66
Unknown	5	14	13	7	1	40
Vermont			1			1
Virginia	24	12	15	17		68
Washington	5	2	4	4		15
West Virginia	1			1		2
Wisconsin	2		1			3
Total	683	611	478	448	6	2226

# South Carolina Corps of Cadets: Enrollment by State at Time of Admission

SC County

#### Abbeville Aiken Anderson Bamberg Beaufort Berkeley Calhoun Charleston Cherokee Chester Chesterfield Clarendon

#### South Carolina Corps of Cadets: Enrollment by South Carolina County at Time of Admission

1st Year Cadet 2nd Year Cadet 3rd Year Cadet 4th Year Cadet 5th Year Cadet Total of County

Total	346	317	262	244	4	1173
York	21	23	17	10		71
Williamsburg	2	2				4
Union		1	1			2
Sumter	13	9	2	13		37
Spartanburg	11	7	17	14		49
Saluda	1					1
Richland	32	34	18	30		114
Pickens	6	2	6	6		20
Orangeburg	5	4	4	4		17
Oconee			2	1		3
Newberry	1	6	1			8
Marlboro		1				1
Marion	3	1	1			5
Lexington	20	30	26	14	1	91
Lee	2	1				3
Laurens		1	2			3
Lancaster		2		2		4
Kershaw	5	4	1	5		15
Horry	13	12	9	6		40
Hampton	1	1		2		4
Greenwood	4	2	3	3		12
Greenville	35	29	30	33	1	128
Georgetown	4	2	3	1		10
Florence	11	7	12	11		41
Fairfield	2	3	1			6
Edgefield	2					2
Dorchester	14	14	14	7		49
Dillon	1	2	1	4		8
Darlington	6	3	3	6		18
Colleton	1	3		1		5

#### South Carolina Corps of Cadets: Enrollment by Country of Citizenship for International Students

Country	1st Year Cadet	2nd Year Cadet	3rd Year Cadet	4th Year Cadet	Total of Country
AFGHANISTAN			1		1
BAHRAIN	1				1
CHINA		1		1	2
GUATEMALA		1			1
HONG KONG				1	1
QATAR		1			1
SIERRA LEONE		1			1
TAIWAN	3	3	3	3	12
THAILAND				1	1
UKRAINE		3			3
Total	4	10	4	6	24

#### The Citadel Graduate College: Enrollment by Residency

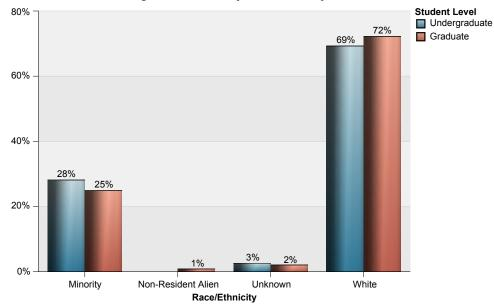


CHE Residency Classificatio	n for Fee Purp	oses			
College Transfer Program Students	In-State	(I) Resident Exception: Covered Individuals Receiving Veterans GI Bill Chapter 30 and 33 Education Benefits			
		SC Resident	176		
	Out-of- State	Non SC Resident	47		
	Total		231		
Graduate Students	In-State	(A) Resident Exception: Military Personnel and their Dependents	3		
		(C) Resident Exception: Full-time Employee and their Dependents	1		
		(I) Resident Exception: Covered Individuals Receiving Veterans GI Bill Chapter 30 and 33 Education Benefits	16		
		SC Resident	741		
	Out-of- State	Non SC Resident	303		
	Total		1064		
Total			1295		

#### The Citadel Graduate College: Enrollment by Gender

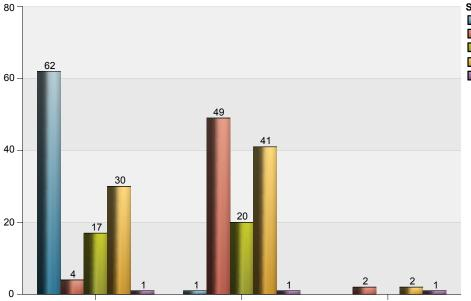






Race/Ethnicity		American Indian or Alaskan Native	Asian	Black or African American	Hispanic	More Than 1 Race	Native Hawaiian or Pacific Islander	Non- Resident Alien	Unknown	White	Total
Undergraduate	College Transfer Program Student		2	13	9	3			4	83	114
	Online Undergraduate Student		2	12	16	6	1		2	73	112
	Senior Citizen Undergrad			1						4	5
	Total of Student Type		4	26	25	9	1		6	160	231
Graduate	Graduate Student		7	61	29	18	2	4	5	288	414
	Online Graduate Student	2	18	75	26	23		4	16	468	632
	Senior Citizen Graduate			1						5	6
	Senior Citizen Online Graduate			2	1			1	1	7	12
	Total of Student Type	2	25	139	56	41	2	9	22	768	1064
Total of Race/E	thnicity	2	29	165	81	50	3	9	28	928	1295

## The Citadel Graduate College: Enrollment by Degree Program Undergraduate Students



#### SCHOOL

School of Engineering

School of Humanities and Social Sciences

Swain Family School of Science and Mathematics

- Tommy and Victoria Baker School of Business
- Zucker Family School of Education

College Transfer Pgm Student Online Undergraduate Student Senior Citizen Undergrad

Degree Major (1st Concentration, 2nd Concentration)	College Transfer Program Student	Online Undergraduate Student	Senior Citizen Undergrad	Total
BA Criminal Justice	1	19	2	22
BA History	1			1
BA Intelligence and Security Stu		3		3
BA Intelligence and Security Stu (General Intelligence)		27		27
BA Political Science	2			2
BS Secondary Education (Education Social Studies)	1	1	1	3
BS Strength and Conditioning		10		10
BS Tac Strength and Conditioning		10		10
BSBA Business Administration	30	41	2	73
BSCE Civil Engineering	19			19
BSCMPE Computer Engineering	2			2
BSCONE Construction Engineering	1			1
BSEE Electrical Engineering	26	1		27
BSME Mechanical Engineering	14			14
BSN Nursing	17			17
Total	114	112	5	231

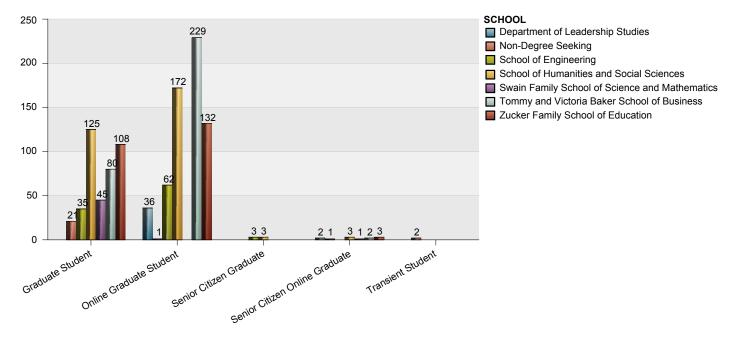
## The Citadel Graduate College: Enrollment by Secondary Program Undergraduate Students

Degree Major (1st Concentration, 2nd Concentration)	Online Undergraduate Student	Total
BA Intelligence and Security Stu	2	2
Total	2	2

# The Citadel Graduate College: Enrollment by Minor Undergraduate Students

Minor	Evening Undergrad Student	Online Undergraduate Student	Senior Citizen Undergrad	Total of Minor
Computer Science	1			1
Cyber Interdisciplinary Stud		1		1
Education	1			1
Fine Arts			1	1
Total	2	1	1	4

### The Citadel Graduate College: Enrollment by Degree Program Graduate Students

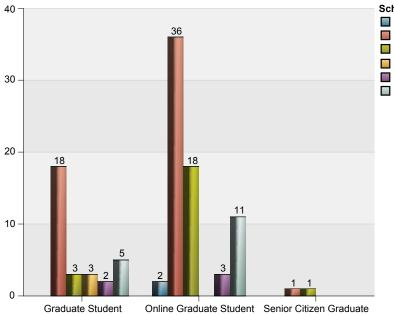


Degree Major (1st Concentration, 2nd Concentration)	Graduate Student	Online Graduate Student	Senior Citizen Graduate	Senior Citizen Online Graduate	Transient Student	Total
CERT Higher Education Leadership		6				6
CERT Hispanic Studies	1					1
CERT Intelligence Analysis	1	10				11
CERT Leadership		12				12
CERT Literacy Education		1				1
CERT Sport Management				1		1
CERT Tech Project Mgmt		8				8
EDS Educational Ldrshp School Supt	3	11				14
EDS School Psychology	35					35
MA Biology	4					4
MA History	1					1
MA Intelligence and Security Stu		3				3
MA Intelligence and Security Stu (Cybersecurity)	1	2		1		4
MA Intelligence and Security Stu (Intelligence General)		42	1			43
MA Intelligence and Security Stu (Leadership)		29	1	1		31
MA Military History		49	1	1		51
MA Poli Sci Intl and Mlty Affairs		15				15
MA Psychology (Clinical Counseling)	81	1				82
MA Social Science	5	9				14
MA Sport Management	13					13
MAT Middle Grades (Mathematics Concentration)	1	3				4
MAT Middle Grades (Science Concentration)		1		1		2
MAT Middle Grades (Social Science Concentration)	1					1

## The Citadel Graduate College: Enrollment by Degree Program Graduate Students

Degree Major (1st Concentration, 2nd Concentration)	Graduate Student	Online Graduate Student	Senior Citizen Graduate	Senior Citizen Online Graduate	Transient Student	Total
MAT Physical Education	6					6
MAT Secondary Education (Education Biology)	1	1				2
MAT Secondary Education (Education Social Studies)	4	1				5
MBA Business Administration	80	229		2		311
MED Counselor Education (Elementary)	16	7				23
MED Counselor Education (Secondary)	14	18				32
MED Educ Ldrshp School Admin (Elementary Administration)	26	6				32
MED Educ Ldrshp School Admin (Secondary Administration)	31	11		1		43
MED Higher Education Leadership		8		1		9
MED Interdisciplinary STEM Educ		28				28
MED Literacy Education	5	22				27
MS Civil Engineering	3	21				24
MS Computer and Informa Sciences	1					1
MS Computer and Informa Sciences (Computer and Informa Sciences)	3					3
MS Computer and Informa Sciences (Cybersecurity)	5					5
MS Computer and Informa Sciences (Information Systems)	2					2
MS Computer and Informa Sciences (Software Engineering)	3					3
MS Electrical Engineering	7		1			8
MS Health Exercise Sport Science	5					5
MS Health Exercise Sport Science (Coaching and Ath Performance)	5					5
MS Health Exercise Sport Science (Tac Performance and Resiliency)	4					4
MS Instruct Sys Des & Perf Impro		8				8
MS Leadership		36		2		38
MS Mechanical Engineering	8					8
MS Project Management	17	33	2			52
NDG Undeclared Graduate	21	1		1	2	25
Total	414	632	6	12	2	1066

### The Citadel Graduate College: Enrollment by Secondary Program Graduate Students

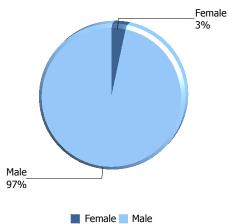


School

- Department of Leadership Studies
- School of Engineering
- School of Humanities and Social Sciences
- Swain Family School of Science and Mathematics
- Tommy and Victoria Baker School of Business
- Zucker Family School of Education

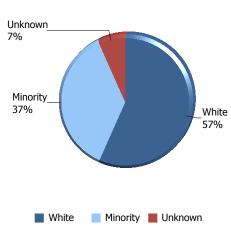
Degree Major (1st Concentration, 2nd Concentration)	Graduate Student	Online Graduate Student	Senior Citizen Graduate	Total
BSBA Business Administration	1			1
CERT Cybersecurity	2			2
CERT Higher Education Leadership		2		2
CERT Intelligence Analysis		3		3
CERT Leadership	3	14	1	18
CERT Literacy Education	2	2		4
CERT Military Leadership		1		1
CERT Structural Engineering		1		1
CERT Student Affairs	3	5		8
CERT Systems Engineering Management	1			1
CERT Technical Program Management	1			1
CERT Technical Project Management	15	34	1	50
MA Military History		1		1
MBA Business Administration	1	3		4
MED Counselor Education (Counselor Education Secondary)		1		1
MED Higher Education Leadership		1		1
MS Computer and Informa Sciences (Cybersecurity)	1			1
MS Leadership		1		1
MS Project Management	1	1		2
Total	31	70	2	103

#### Active Duty Students: Enrollment by Gender



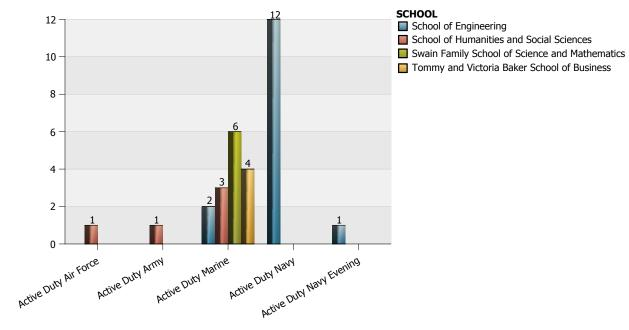
Gender	Female	Male	Total
Active Duty Air Force		1	1
Active Duty Army		1	1
Active Duty Marine	1	14	15
Active Duty Navy		12	12
Active Duty Navy Evening		1	1
Total of Gender	1	29	30

### Active Duty Students: Enrollment by Race/Ethnicity



Race/ Ethnicity	Black or African American	Hispanic	More Than 1 Race	Native Hawaiian or Pacific Islander	Unknown	White	Total
Active Duty Air Force					1		1
Active Duty Army		1					1
Active Duty Marine	1	1	2		1	10	15
Active Duty Navy	1	2	2	1		6	12
Active Duty Navy Evening						1	1
Total of Race/ Ethnicity	2	4	4	1	2	17	30





Degree Major (1st Concentration, 2nd Concentration)	Active Duty Air Force	Active Duty Army	Active Duty Marine	Active Duty Navy	Active Duty Navy Evening	Total
BA English			1			1
BA Intelligence and Security Stu (Chinese Area Studies)			1			1
BA Political Science (Intl and Mlty Affairs)	1	1				2
BA Psychology			1			1
BS Computer Science			1			1
BS Cyber Operations			1			1
BS Exercise Science			4			4
BSBA Business Administration			1			1
BSBA Finance			2			2
BSBA Management			1			1
BSEE Electrical Engineering			1	4	1	6
BSME Mechanical Engineering			1	8		9
Total	1	1	15	12	1	30

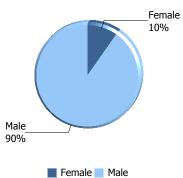
### Active Duty Students: Enrollment by Secondary Program

Degree Major (1st Concentration, 2nd Concentration)	Active Duty Marine	Total
BA Modern Language (Spanish)	1	1
Total	1	1

### Active Duty Students: Enrollment by Minor

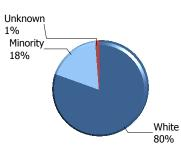
Minor	Active Duty Marine	Active Duty Navy	Total of Minor
Chinese	1		1
Education	1		1
English	1		1
Fine Arts	2		2
Intelligence and Homeland Secu	1		1
Mathematics Applied	1	2	3
Psychology	2		2
Spanish	1		1
War Studies		1	1
Total	10	3	13

#### Veteran Day Students: Enrollment by Gender



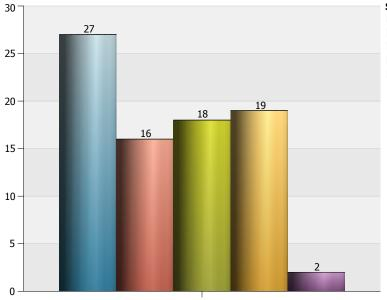
Gender	Female	Male	Total
Veteran Students (Day)	8	74	82
Total of Gender	8	74	82

Veteran Day Students: Enrollment by Race/Ethnicity



White Minority	Unknown							
Race/Ethnicity	American Indian or Alaskan Native	Asian	Hispanic	More Than 1 Race	Native Hawaiian or Pacific Islander	Unknown	White	Total
Veteran Students (Day)	1	2	9	2	1	1	66	82
Total of Race/Ethnicity	1	2	9	2	1	1	66	82





Veteran Students (Day)

Degree Major (1st Concentration, 2nd Concentration)	Veteran Students (Day)	Total
BA Chemistry	1	1
BA Criminal Justice	2	2
BA Intelligence and Security Stu (Counterterrorism)	5	5
BA Intelligence and Security Stu (General Intelligence)	3	3
BA Intelligence and Security Stu (Military Intelligence)	2	2
BA Political Science (Intl and Mlty Affairs)	1	1
BA Psychology	3	3
BS Computer Science	6	6
BS Computer Science (Computer Information Systems)	1	1
BS Cyber Operations	2	2
BS Exercise Science	7	7
BS Physics	1	1
BS Secondary Education (Education Social Studies)	2	2
BSBA Accounting	2	2
BSBA Business Administration	3	3
BSBA Finance	2	2
BSBA Management	3	3
BSBA Marketing & Business Dev	8	8
BSBA Supply Chain Management	1	1
BSCE Civil Engineering	7	7
BSCMPE Computer Engineering	1	1
BSCONE Construction Engineering	1	1
BSEE Electrical Engineering	9	9
BSME Mechanical Engineering	9	9
Total	82	82

#### SCHOOL

- School of Engineering
- School of Humanities and Social Sciences
- Swain Family School of Science and Mathematics
- Tommy and Victoria Baker School of Business
- Zucker Family School of Education

### Veteran Day Students: Enrollment by Secondary Program

Degree Major (1st Concentration, 2nd Concentration)	Veteran Students (Day)	Total
BA Political Science (Intl and Mlty Affairs)	1	1
BS Biology	2	2
BS Computer Science	1	1
Total	4	4

### Veteran Day Students: Enrollment by Minor

Minor	Veteran Students (Day)	Total of Minor
Chemistry	1	1
Computer Engineering	1	1
Cybersecurity	2	2
English	1	1
Fine Arts	1	1
German	1	1
Molecular Biol and Biochm Chem	1	1
Poli Sci Amer Politics Democ	1	1
Spanish	2	2
Total	11	11