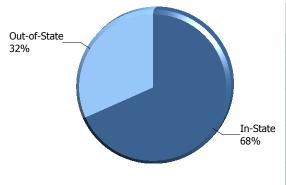
The Citadel: Enrollment by Residency



Out-of-State

■ In-State

CHE Residency Classification for Fee Purposes	In-State	Out-of-State	Total
Active Duty Students	42		42
Cadets	1434	818	2252
College Transfer Program Students	214	51	265
Fifth Year Day Students	41	13	54
Graduate Students	706	269	975
Off Campus Students Enrolled in Citadel Courses	9	4	13
Transient Students	19	13	32
Veteran Students (Day)	59	1	60
Total of Residency	2524	1169	3693

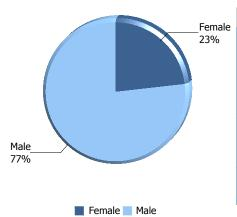
Active Duty Students	In-State	(A) Resident Exception: Military Personnel and their Dependents	24		
Active Buty Students	In State	SC Resident	18		
	Tatal	SC RESIDENT	42		
		Total			
Cadets	In-State	(A) Resident Exception: Military Personnel and their Dependents	8		
		(B) Resident Exception: Faculty and Administration Employees and their Dependents	4		
		(C) Resident Exception: Full-time Employee and their Dependents	12		
		(D) Resident Exception: Retired Persons and their Dependents	6		
		(F) Resident Exception: Scholarships Approved by Boards of Trustees	75		
		(I) Resident Exception: Covered Individuals Receiving Veterans GI Bill Chapter 30 and 33 Education Benefits	73		
		SC Resident	1256		
	Out-of- State	Non SC Resident	818		
	Total	Total			
College Transfer Program Students	In-State	(A) Resident Exception: Military Personnel and their Dependents	3		
		(C) Resident Exception: Full-time Employee and their Dependents	1		
		(I) Resident Exception: Covered Individuals Receiving Veterans GI Bill Chapter 30 and 33 Education Benefits	6		
		SC Resident	204		
	Out-of- State	Non SC Resident	51		
	Total		265		
Fifth Year Day Students	In-State	(F) Resident Exception: Scholarships Approved by Boards of Trustees	4		
		SC Resident	37		
	Out-of- State	Non SC Resident	13		
	Total		54		
Graduate Students	In-State	(A) Resident Exception: Military Personnel and their Dependents	2		
		(B) Resident Exception: Faculty and Administration Employees and their Dependents	4		
		(C) Resident Exception: Full-time Employee and their Dependents	3		

The Citadel: Enrollment by Residency

Graduate Students	In-State	(D) Resident Exception: Retired Persons and their Dependents	1
		(F) Resident Exception: Scholarships Approved by Boards of Trustees	5
		(I) Resident Exception: Covered Individuals Receiving Veterans GI Bill Chapter 30 and 33 Education Benefits	6
		SC Resident	685
	Out-of- State	Non SC Resident	269
	Total		975
Off Campus Students Enrolled in Citadel Courses	In-State	(F) Resident Exception: Scholarships Approved by Boards of Trustees	1
		SC Resident	8
	Out-of- State	Non SC Resident	4
	Total		13
Transient Students	In-State	SC Resident	19
	Out-of- State	Non SC Resident	13
	Total		32
Veteran Students (Day)	In-State	(I) Resident Exception: Covered Individuals Receiving Veterans GI Bill Chapter 30 and 33 Education Benefits	18
		SC Resident	41
	Out-of- State	Non SC Resident	1
	Total		60
Total			3693

^{*} Off campus students include students studying abroad, studying away in the US, and those serving an internship.

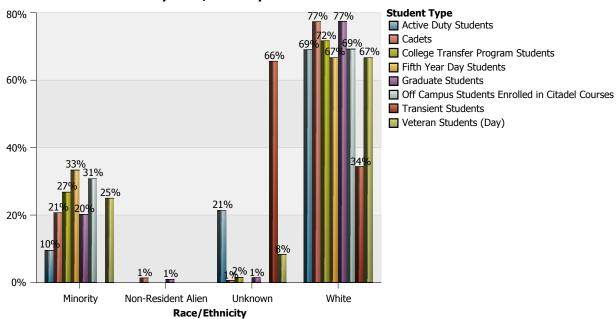
The Citadel: Enrollment by Gender



Gender	Female	Male	Total
Active Duty Students	4	38	42
Cadets	251	2001	2252
College Transfer Program Students	88	177	265
Fifth Year Day Students		54	54
Graduate Students	487	488	975
Off Campus Students Enrolled in Citadel Courses	4	9	13
Transient Students	18	14	32
Veteran Students (Day)	5	55	60
Total of Gender	857	2836	3693

^{*} Off campus students include students studying abroad, studying away in the US, and those serving an internship.

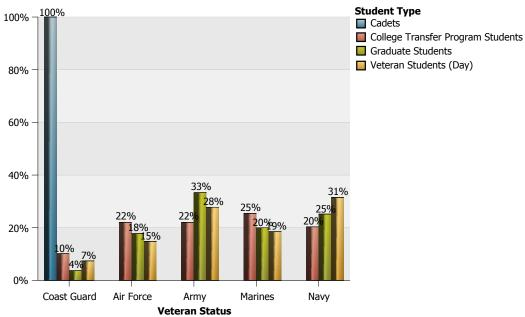
The Citadel: Enrollment by Race/Ethnicity



Race/Ethnicity	American Indian or Alaskan Native	Asian	Black or African American	Hispanic	More Than 1 Race	Native Hawaiian or Pacific Islander	Non- Resident Alien	Unknown	White	Total
Active Duty Students			1	1	2			9	29	42
Cadets	5	34	145	165	112	5	30	14	1742	2252
College Transfer Program Students	2	10	24	21	13	1		4	190	265
Fifth Year Day Students	2	2	7	5	2				36	54
Graduate Students	2	14	104	40	37		9	14	755	975
Off Campus Students Enrolled in Citadel Courses		1	1	2					9	13
Transient Students								21	11	32
Veteran Students (Day)	1		4	9	1			5	40	60
Total of Race/Ethnicity	12	61	286	243	167	6	39	67	2812	3693

^{*} Off campus students include students studying abroad, studying away in the US, and those serving an internship.

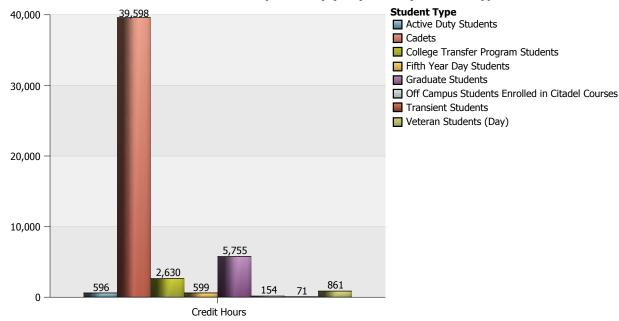
The Citadel: Enrollment by Veteran Status



Student Type	Air Force	Army	Coast Guard	Marines	Navy	Total
Cadets			1			1
College Transfer Program Students	13	13	6	15	12	59
Graduate Students	24	45	5	27	34	135
Veteran Students (Day)	8	15	4	10	17	54
Total	45	73	16	52	63	249

^{*} Veteran status is self-reported.

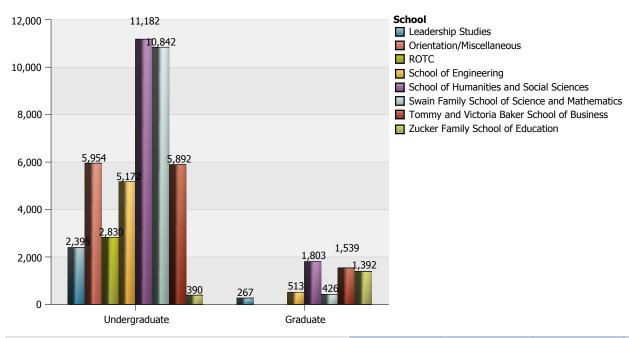
The Citadel: Credit Hours and Full-time Equivalency (FTE) Data by Student Type



	Credit Hours	FTE
Active Duty Students	596	49.67
Cadets	39,598	3,299.83
College Transfer Program Students	2,630	219.17
Fifth Year Day Students	599	49.92
Graduate Students	5,755	639.44
Off Campus Students Enrolled in Citadel Courses	154	12.83
Transient Students	71	5.92
Veteran Students (Day)	861	71.75
Total	50,264	4,348.53

^{*} Off campus students include students studying abroad, studying away in the US, and those serving an internship.

The Citadel: Credit Hours by Department



Department and Subject Area		1 Lower Division	2 Upper Division	3 Graduate	Total
Accounting and Finance	Accounting	504	234	168	906
	Finance, General		579	129	708
	Total of Department	504	813	297	1,614
Aerospace Studies	Air Force ROTC	373	135		508
	Total of Department	373	135		508
Biology	Biology and Biological Science	1,333	250	90	1,673
	Total of Department	1,333	250	90	1,673
Chemistry	Chemistry	1,274	135		1,409
	Total of Department	1,274	135		1,409
Civil and Environmental Engineering	Civil Engineering	483	1,323	63	1,869
	Construction Engineering		481		481
	Total of Department	483	1,804	63	2,350
Criminal Justice	Computer & Information Systems		72		72
	Crim Just and Law Enf Admin	504	765	75	1,344
	Homeland Secuity		210		210
	Sociology	225			225
	Total of Department	729	1,047	75	1,851
Cyber and Computer Sciences	Computer and Info Sciences	545	648	105	1,298
	Project Management			9	9
	Total of Department	545	648	114	1,307
Electrical and Computer Engineering	Electrical & Electronics Eng	108	736	24	868
	Total of Department	108	736	24	868
Engineering Leadership and Program Management	Engineering and Industrial Mgt			108	108
	Project Management		81	300	381

The Citadel: Credit Hours by Department

Department and Subject Area		1 Lower Division	2 Upper Division	3 Graduate	Total
Engineering Leadership and Program Management	Total of Department		81	408	489
English, Fine Arts and Communications	Communication, General	912	27		939
	English Language and Lit	60	141	51	252
	Film/Cinema Studies	75			75
	Fine Arts & Art Studies, Other	201	711		912
	Philosophy	93	3		96
	Total of Department	1,341	882	51	2,274
eneral Education	Behavioral Sciences		708		708
	English Language and Lit	72			72
	General Studies	72			72
	History		42		42
	Liberal Arts and Sciences	2,370			2,370
	Multi/Interdisciplinary Stud		204		204
	Multi/Interdisciplinary, Other		1,746		1,746
	Natural Sciences		579		579
	Psychology		24		24
	Total of Department	2,514	3,303		5,817
lealth and Human Performance	Kinesiology and Exer Science	1,005	504	216	1,725
	Phys Ed Teaching and Coaching	216	769		985
	Total of Department	1,221	1,273	216	2,710
listory	European History	66			66
	History	258	903	102	1,263
	History Other	72			72
	Military History			207	207
	Total of Department	396	903	309	1,608
lonors	Biology and Biological Science		3		3
	Chemistry		6		6
	Liberal Arts and Sci Other		2		2
	Mathematics	36			36
	Multi/Interdisciplinary, Other		6		6
	Total of Department	36	17		53
ntelligence and Security Studies	Homeland Secuity	144			144
	Intelligence, General	285	1,170	294	1,749
	Total of Department	429	1,170	294	1,893
eadership Studies	Liberal Arts and Sciences	1,211	156		1,367
	Organizational Leadership	23	1,005	267	1,295
	Total of Department	1,234	1,161	267	2,662
1anagement and Entrepreneurship	Business Admin & Mgmt, General	807	1,848	726	3,381
	Entrepreneurship/Entre		285	168	453

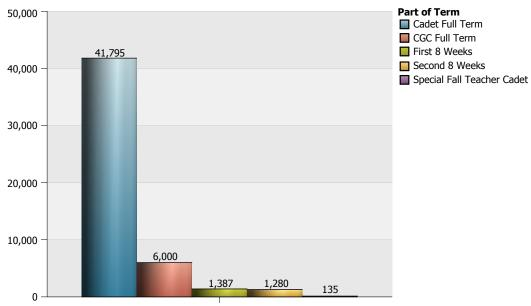
The Citadel: Credit Hours by Department

Department and Subject Area		1 Lower Division	2 Upper Division	3 Graduate	Total
Management and Entrepreneurship	Studies				
	Total of Department	807	2,133	894	3,834
Marketing, Supply Chain Management and Economics	Business/Managerial Economics	504	72		576
	Logistics, Materials, and Supp		615	171	786
	Marketing/Marketing Mgmt, Gen		444	177	621
	Total of Department	504	1,131	348	1,983
Mathematical Sciences	Mathematics	2,505	204	6	2,715
	Total of Department	2,505	204	6	2,715
Mechanical Engineering	Mechanical Engineering	265	1,695	18	1,978
	Total of Department	265	1,695	18	1,978
Military Science	Army ROTC	692	900		1,592
·	Total of Department	692	900		1,592
Modern Languages, Literatures and Cultures	Chinese Language and Lit	96	15		111
	French Language and Lit	273	63		336
	German Language and Lit	306	42		348
	Spanish Language and Lit	1,404	114		1,518
	Total of Department	2,079	234		2,313
Naval Science	Navy and Marine Corps ROTC	415	315		730
	Total of Department	415	315		730
Orientation/Miscellaneous	Liberal Arts and Sciences	72			72
	Multi/Interdisciplinary, Other		12		12
	Total of Department	72	12		84
Physics	Astronomy	124			124
	Meteorology	9			9
	Physics	669	131		800
	Total of Department	802	131		933
Political Science	Political Sci and Government	246	918	150	1,314
	Total of Department	246	918	150	1,314
Psychology	Applied Psychology			27	27
	Psychology	549	259	897	1,705
	Total of Department	549	259	924	1,732
Swain Family Department of Nursing	Registered Nursing/Reg Nurse	84	437		521
	Total of Department	84	437		521
Zucker Family School of Education	Educational/Instructional Tech			30	30
	Higher Education			48	48
	Secondary Ed and Teaching	270	120	1,287	1,677
	STEM Education			27	27
	Total of Department	270	120	1,392	1,782
Total Overall		21,810	22,847	5,940	50,597

The Citadel ~ Office of Institutional Research

^{*} Data includes consortium hours.

The Citadel: Credit Hours by Part of Term

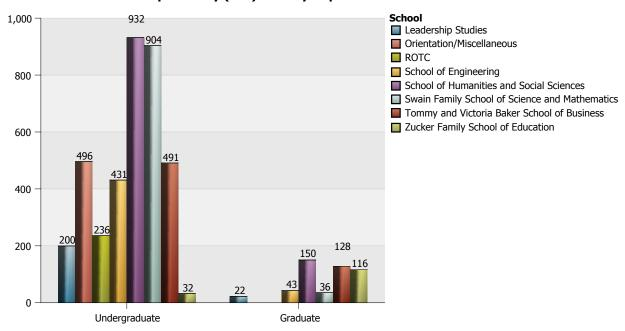


Part of Term		1 Undergraduate	2 Graduate	Total
Cadet Full Term	Aerospace Studies	508		508
	Associate VP Academic Affairs	6,426		6,426
	Biology	1,586		1,586
	Chemistry	1,415		1,415
	Civil and Environ Engineering	1,970		1,970
	Criminal Justice	1,419		1,419
	Cyber and Computer Sciences	1,193		1,193
	Elect and Computer Engineering	573		573
	Engineer Leadrshp and Prg Mgmt	81		81
	English	2,297		2,297
	Finance and Accounting	1,266		1,266
	Health and Human Performance	2,258		2,258
	History	1,341		1,341
	Intelligence and Security Stud	1,368		1,368
	Leadership	1,161		1,161
	Management & Entrepreneurship	2,463		2,463
	Marketing Supply Chain & Econo	1,554		1,554
	Mathematical Sciences	2,709		2,709
	Mechanical Engineering	1,747		1,747
	Military Science	1,592		1,592
	Misc Courses and Majors	18		18
	Modern Language Lit and Cult	2,313		2,313
	Naval Science	730		730
	Nursing	241		241
	Orientation/Leadership	487		487
	Physics	933		933
	Political Science	1,149		1,149

The Citadel: Credit Hours by Part of Term

Part of Term	nours by Part of Term	1 Undergraduate	2 Graduate	Total
	Develope		2 Graduate	772
Cadet Full Term	Psychology	772		
	School of Education	225		225
000 5 11 7	Total of Part of Term	41,795		41,795
CGC Full Term	Biology		90	90
	Civil and Environ Engineering	317	63	380
	Criminal Justice	357	75	432
	Cyber and Computer Sciences		114	114
	Elect and Computer Engineering	271	24	295
	Engineer Leadrshp and Prg Mgmt		408	408
	English		51	51
	Health and Human Performance	3	204	207
	History		309	309
	Intelligence and Security Stud	231	294	525
	Leadership		267	267
	Management & Entrepreneurship	3	15	18
	Mathematical Sciences	36	6	42
	Mechanical Engineering	213	18	231
	Nursing	250		250
	Political Science	15	150	165
	Psychology	60	905	965
	School of Education	30	1,221	1,251
	Total of Part of Term	1,786	4,214	6,000
First 8 Weeks	Accounting and Finance		153	153
	Finance and Accounting	51		51
	Health and Human Performance	81		81
	Management & Entrepreneurship	318	234	552
	Marketing Supply Chain & Econo		177	177
	Misc Courses and Majors	36		36
	Nursing	15		15
	Psychology		19	19
	School of Business		186	186
	School of Education		117	117
	Total of Part of Term	501	886	1,387
Second 8 Weeks	Accounting and Finance		144	144
	Health and Human Performance	152	12	164
	Management & Entrepreneurship	156	315	471
	Marketing Supply Chain & Econo	81	171	252
	Misc Courses and Majors	36	=	36
	Nursing	15		15
	School of Business	13	144	144
	School of Education		54	54
	Total of Part of Term	440	840	1,280
Special Fall Teacher Cadet	School of Education	135	0-70	135
opecial rail reaction cauet	Total of Part of Term	135		135
Total Overall	rotal of Fait Of Terill	44,657	5,940	50,597
Iotal Overall		44,03/	5,340	30,397

The Citadel: Full-time Equivalency (FTE) Data by Department



Department and Subject Area		1 Lower Division	2 Upper Division	3 Graduate	Total
Accounting and Finance	Accounting	42.00	19.50	18.67	80.17
	Finance, General		48.25	14.33	62.58
	Total of Department	42.00	67.75	33.00	142.75
Aerospace Studies	Air Force ROTC	31.08	11.25		42.33
	Total of Department	31.08	11.25		42.33
Biology	Biology and Biological Science	111.08	20.83	10.00	141.92
	Total of Department	111.08	20.83	10.00	141.92
Chemistry	Chemistry	106.17	11.25		117.42
	Total of Department	106.17	11.25		117.42
Civil and Environmental Engineering	Civil Engineering	40.25	110.25	7.00	157.50
	Construction Engineering		40.08		40.08
	Total of Department	40.25	150.33	7.00	197.58
Criminal Justice	Computer & Information Systems		6.00		6.00
	Crim Just and Law Enf Admin	42.00	63.75	8.33	114.08
	Homeland Secuity		17.50		17.50
	Sociology	18.75			18.75
	Total of Department	60.75	87.25	8.33	156.33
Cyber and Computer Sciences	Computer and Info Sciences	45.42	54.00	11.67	111.08
	Project Management			1.00	1.00
	Total of Department	45.42	54.00	12.67	112.08
Electrical and Computer Engineering	Electrical & Electronics Eng	9.00	61.33	2.67	73.00
	Total of Department	9.00	61.33	2.67	73.00
Engineering Leadership and Program Management	Engineering and Industrial Mgt			12.00	12.00
	Project Management		6.75	33.33	40.08

The Citadel: Full-time Equivalency (FTE) Data by Department

Department and Subject Area		1 Lower Division	2 Upper Division	3 Graduate	Total
Engineering Leadership and Program Management	Total of Department		6.75	45.33	52.08
English, Fine Arts and Communications	Communication, General	76.00	2.25		78.25
	English Language and Lit	5.00	11.75	5.67	22.42
	Film/Cinema Studies	6.25			6.25
	Fine Arts & Art Studies, Other	16.75	59.25		76.00
	Philosophy	7.75	0.25		8.00
	Total of Department	111.75	73.50	5.67	190.92
General Education	Behavioral Sciences		59.00		59.00
	English Language and Lit	6.00			6.00
	General Studies	6.00			6.00
	History		3.50		3.50
	Liberal Arts and Sciences	197.50			197.50
	Multi/Interdisciplinary Stud		17.00		17.00
	Multi/Interdisciplinary, Other		145.50		145.50
	Natural Sciences		48.25		48.25
	Psychology		2.00		2.00
	Total of Department	209.50	275.25		484.75
Health and Human Performance	Kinesiology and Exer Science	83.75	42.00	24.00	149.75
	Phys Ed Teaching and Coaching	18.00	64.08		82.08
	Total of Department	101.75	106.08	24.00	231.83
History	European History	5.50			5.50
	History	21.50	75.25	11.33	108.08
	History Other	6.00			6.00
	Military History			23.00	23.00
	Total of Department	33.00	75.25	34.33	142.58
Honors	Biology and Biological Science		0.25		0.25
	Chemistry		0.50		0.50
	Liberal Arts and Sci Other		0.17		0.17
	Mathematics	3.00			3.00
	Multi/Interdisciplinary, Other		0.50		0.50
	Total of Department	3.00	1.42		4.42
Intelligence and Security Studies	Homeland Secuity	12.00			12.00
	Intelligence, General	23.75	97.50	32.67	153.92
	Total of Department	35.75	97.50	32.67	165.92
Leadership Studies	Liberal Arts and Sciences	100.92	13.00		113.92
	Organizational Leadership	1.92	83.75	29.67	115.33
	Total of Department	102.83	96.75	29.67	229.25
Management and Entrepreneurship	Business Admin & Mgmt, General	67.25	154.00	80.67	301.92
	Entrepreneurship/Entre		23.75	18.67	42.42

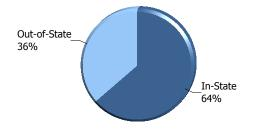
The Citadel: Full-time Equivalency (FTE) Data by Department

		1,817.50	1,903.92	660.00	4,381.42
	Total of Department	22.50	10.00	154.67	187.17
	STEM Education			3.00	3.00
	Secondary Ed and Teaching	22.50	10.00	143.00	175.50
	Higher Education			5.33	5.33
Zucker Family School of Education	Educational/Instructional Tech			3.33	3.33
	Total of Department	7.00	36.42		43.42
Swain Family Department of Nursing	Registered Nursing/Reg Nurse	7.00	36.42		43.42
Cursin Family Danashnaget - 6 Novelin -	Total of Department	45.75	21.58	102.67	170.00
	Psychology	45.75	21.58	99.67	167.00
Psychology	Applied Psychology	AE 7F	21 50	3.00	3.00
Peyebology	Total of Department	20.50	76.50	16.67	113.67
	Government				
Political Science	Political Sci and	20.50	76.50	16.67	113.67
	Total of Department	66.83	10.92		77.75
	Meteorology Physics	0.75 55.75	10.92		66.67
Physics	Astronomy	10.33			10.33 0.75
	Total of Department	6.00	1.00		7.00
	Multi/Interdisciplinary, Other		1.00		1.00
Orientation/Miscellaneous	Liberal Arts and Sciences	6.00			6.00
	Total of Department	34.58	26.25		60.83
Naval Science	Navy and Marine Corps ROTC	34.58	26.25		60.83
	Total of Department	173.25	19.50		192.75
	Spanish Language and Lit	117.00	9.50		126.50
	German Language and Lit	25.50	3.50		29.00
	French Language and Lit	22.75	5.25		28.00
Modern Languages, Literatures and Cultures	Chinese Language and Lit	8.00	1.25		9.25
	Total of Department	57.67	75.00		132.67
Military Science	Army ROTC	57.67	75.00		132.67
	Total of Department	22.08	141.25	2.00	165.33
Mechanical Engineering	Mechanical Engineering	22.08	141.25	2.00	165.33
	Total of Department	208.75	17.00	0.67	226.42
Mathematical Sciences	Mathematics	208.75	17.00	0.67	226.42
	Gen Total of Department	42.00	94.25	38.67	174.92
	Logistics, Materials, and Supp Marketing/Marketing Mgmt,		51.25 37.00	19.00	56.67
Marketing, Supply Chain Management and conomics	Business/Managerial Economics	42.00	6.00	10.00	48.00 70.25
	Total of Department	67.25	177.75	99.33	344.33
anagement and Entrepreneurship	Studies				
		1 Lower Division	2 Upper Division	3 Graduate	Total
Department and Subject Area		1 Lower Division	2 Upper Division	3 Graduate	Tota

The Citadel ~ Office of Institutional Research

^{*} Data includes consortium hours.

South Carolina Corps of Cadets: Enrollment by Residency



CHE Residency Classification for Fee Purposes	In-State	Out-of-State	Total
1st Year Cadet	356	241	597
2nd Year Cadet	352	179	531
3rd Year Cadet	359	193	552
4th Year Cadet	351	204	555
5th Year Cadet	16	1	17
Total of Residency	1434	818	2252

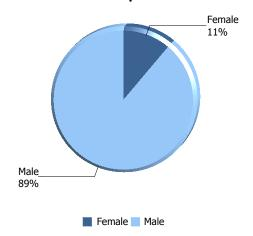
In-State	Out-of-State

1st Year Cadet In-State	In-State	(A) Resident Exception: Military Personnel and their Dependents	1
		(C) Resident Exception: Full-time Employee and their Dependents	4
	(D) Resident Exception: Retired Persons and their Dependents	1	
		(F) Resident Exception: Scholarships Approved by Boards of Trustees	1
		(I) Resident Exception: Covered Individuals Receiving Veterans GI Bill Chapter 30 and 33 Education Benefits	21
		SC Resident	328
	Out-of-State	Non SC Resident	24
	Total		59
2nd Year Cadet	In-State	(A) Resident Exception: Military Personnel and their Dependents	3
		(B) Resident Exception: Faculty and Administration Employees and their Dependents	2
		(C) Resident Exception: Full-time Employee and their Dependents	3
		(D) Resident Exception: Retired Persons and their Dependents	3
		(F) Resident Exception: Scholarships Approved by Boards of Trustees	21
		(I) Resident Exception: Covered Individuals Receiving Veterans GI Bill Chapter 30 and 33 Education Benefits	25
		SC Resident	29
	Out-of-State	Non SC Resident	179
	Total		53
3rd Year Cadet	In-State	(A) Resident Exception: Military Personnel and their Dependents	2
		(B) Resident Exception: Faculty and Administration Employees and their Dependents	1
		(C) Resident Exception: Full-time Employee and their Dependents	3
		(D) Resident Exception: Retired Persons and their Dependents	2
		(F) Resident Exception: Scholarships Approved by Boards of Trustees	28
		(I) Resident Exception: Covered Individuals Receiving Veterans GI Bill Chapter 30 and 33 Education Benefits	16
		SC Resident	30
	Out-of-State	Non SC Resident	19
	Total		55
4th Year Cadet	In-State	(A) Resident Exception: Military Personnel and their Dependents	2
		(B) Resident Exception: Faculty and Administration Employees and their Dependents	1
		(C) Resident Exception: Full-time Employee and their Dependents	2
		(F) Resident Exception: Scholarships Approved by Boards of Trustees	25

South Carolina Corps of Cadets: Enrollment by Residency

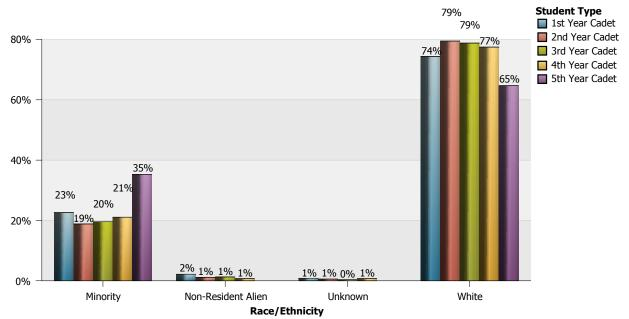
4th Year Cadet In-State		(I) Resident Exception: Covered Individuals Receiving Veterans GI Bill Chapter 30 and 33 Education Benefits	10
		SC Resident	311
Out-of-State Total		Non SC Resident	204
			555
5th Year Cadet	In-State	(I) Resident Exception: Covered Individuals Receiving Veterans GI Bill Chapter 30 and 33 Education Benefits	1
		SC Resident	15
	Out-of-State	Non SC Resident	1
Total			17
Total			2252

South Carolina Corps of Cadets: Enrollment by Gender



Gender	Female	Male	Total
1st Year Cadet	75	522	597
2nd Year Cadet	58	473	531
3rd Year Cadet	68	484	552
4th Year Cadet	50	505	555
5th Year Cadet		17	17
Total of Gender	251	2001	2252

South Carolina Corps of Cadets: Enrollment by Race/Ethnicity

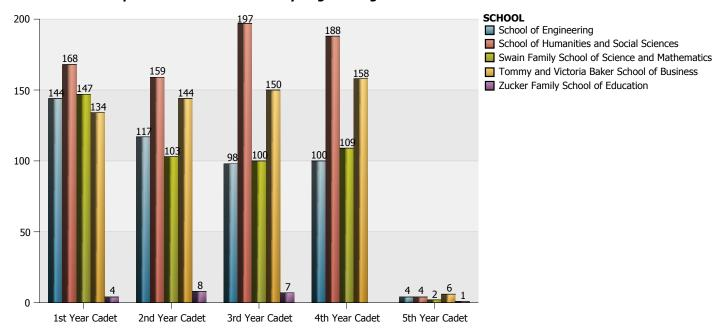


Race/Ethnicity	American Indian or Alaskan Native	Asian	Black or African American	Hispanic	More Than 1 Race	Native Hawaiian or Pacific Islander	Non- Resident Alien	Unknown	White	Total
1st Year Cadet	3	7	50	52	21	2	13	5	444	597
2nd Year Cadet	1	9	30	29	29	2	6	3	422	531
3rd Year Cadet		9	26	43	30		7	2	435	552
4th Year Cadet	1	9	37	39	30	1	4	4	430	555
5th Year Cadet			2	2	2				11	17
Total of Race/Ethnicity	5	34	145	165	112	5	30	14	1742	2252

South Carolina Corps of Cadets: Enrollment by Academic Classification

Academic Classification	1st Year Cadet	2nd Year Cadet	3rd Year Cadet	4th Year Cadet	5th Year Cadet	Total
1) Freshman	563	60	1			624
2) Sophomore	31	414	33	1		479
3) Junior	3	54	424	18		499
4) Senior		3	94	536	17	650
Total	597	531	552	555	17	2252

South Carolina Corps of Cadets: Enrollment by Degree Program

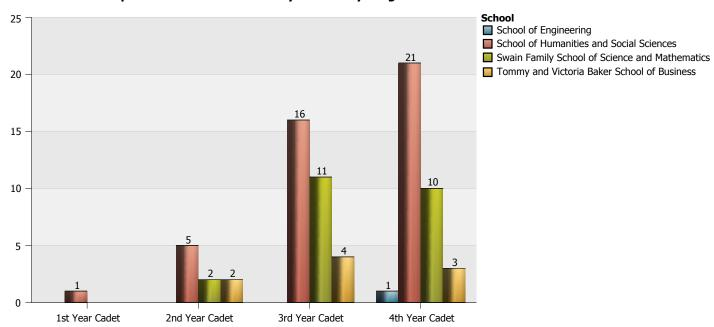


Degree Major (1st Concentration, 2nd Concentration)	1st Year Cadet	2nd Year Cadet	3rd Year Cadet	4th Year Cadet	5th Year Cadet	Total
BA Chemistry	1	1		2		4
BA Criminal Justice	35	41	37	40	2	155
BA English	1	1	1	3		6
BA History	11	15	16	16		58
BA Intelligence and Security Stu	6	3	4	1		14
BA Intelligence and Security Stu (Business Intelligence)	4	1	9	6		20
BA Intelligence and Security Stu (Chinese Area Studies)	2		2	1		5
BA Intelligence and Security Stu (Counterterrorism)	20	13	40	28		101
BA Intelligence and Security Stu (General Intelligence)	9	18	18	28		73
BA Intelligence and Security Stu (Military Intelligence)	26	24	24	16	1	91
BA Modern Language (French, Spanish)			1			1
BA Modern Language (Spanish)				1		1
BA Political Science	4					4
BA Political Science (American Govt)	4	7	6	7		24
BA Political Science (Intl and Mlty Affairs)	13	16	11	18		58
BA Political Science (Law and Legal Studies)	16	9	10	16		51
BA Psychology	17	11	18	7	1	54
BS Biology	52	33	22	20	1	128
BS Chemistry	3	2	1	4		10
BS Chemistry (Biochemistry)	6	3		3		12
BS Computer Science	11	13	17	26		67
BS Cyber Operations	28	12		1		41
BS Exercise Science	29	18	28	15	1	91
BS Mathematics	4		2	3		9
BS Physical Education (Physical Education Teaching)			4	3		7
BS Physical Education (Pre Physical Educ Teaching)	2	3	1	3		9

South Carolina Corps of Cadets: Enrollment by Degree Program

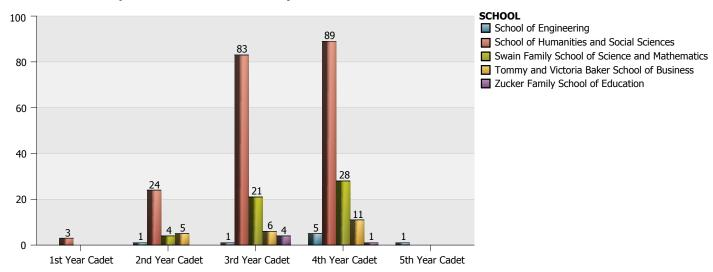
Degree Major (1st Concentration, 2nd Concentration)	1st Year Cadet	2nd Year Cadet	3rd Year Cadet	4th Year Cadet	5th Year Cadet	Total
BS Physics	2	4	7	5		18
BS Pre-Secondary Education (Education Biology)		1				1
BS Pre-Secondary Education (Education Social Studies)	4	4	3		1	12
BS Secondary Education (Education Biology)		2	2			4
BS Secondary Education (Education Social Studies)		1	2			3
BS Sport Management	9	8	8	9		34
BSBA Accounting	9	3	15	15	1	43
BSBA Business Administration	1	88	92	118	5	304
BSBA Finance	25	19	19	14		77
BSBA Management	37	8	3	1		49
BSBA Marketing & Business Dev	48	11	3	1		63
BSBA Supply Chain Management	14	15	18	9		56
BSCE Civil Engineering	38	25	22	29	4	118
BSCMPE Computer Engineering	6	7	3			16
BSCONE Construction Engineering	15	18	15	15		63
BSEE Electrical Engineering	9	10	7	12		38
BSME Mechanical Engineering	76	57	51	44		228
BSN Nursing		6	10	15		31
Total	597	531	552	555	17	2252

South Carolina Corps of Cadets: Enrollment by Secondary Program



Degree Major (1st Concentration, 2nd Concentration)	1st Year Cadet	2nd Year Cadet	3rd Year Cadet	4th Year Cadet	Total
BA Criminal Justice			3	2	5
BA English				4	4
BA Intelligence and Security Stu		1			1
BA Intelligence and Security Stu (Business Intelligence)				1	1
BA Intelligence and Security Stu (Counterterrorism)				2	2
BA Intelligence and Security Stu (General Intelligence)			3	1	4
BA Intelligence and Security Stu (Military Intelligence)				2	2
BA Modern Language (French)		1	1	2	4
BA Modern Language (German)				3	3
BA Modern Language (Spanish)	1		4	3	8
BA Political Science		1			1
BA Political Science (American Govt)			1		1
BA Political Science (Intl and Mlty Affairs)			2	1	3
BA Political Science (Law and Legal Studies)		1			1
BA Psychology		1	2		3
BS Computer Science			1	1	2
BS Cyber Operations		2	9	3	14
BS Mathematics			1	6	7
BSBA Accounting			1		1
BSBA Business Administration		1		1	2
BSBA Finance		1	1	1	3
BSBA Management			1	1	2
BSBA Marketing & Business Dev			1		1
BSEE Electrical Engineering				1	1
Total	1	9	31	35	76

South Carolina Corps of Cadets: Enrollment by Minor



Minor	1st Year Cadet	2nd Year Cadet	3rd Year Cadet	4th Year Cadet	5th Year Cadet	Total of Minor
Aerospace Science		1				1
Biology			4	1		5
Business Administration		4	3	9		16
Chemistry			1	2		3
Chinese				2		2
Computer Engineering				1		1
Computer Science			1			1
Construction Engineering		1	1	4	1	7
Criminal Justice		1	5	1		7
Cyber Interdisciplinary Stud			2	2		4
Cybersecurity			5	14		19
Data Science		3	5	3		11
Economics		1	3	2		6
Education			4	1		5
English		1	1	3		5
Fine Arts		6	31	29		66
French		1		10		11
German	1	4	3	8		16
Health Education				2		2
History Non-Western World				1		1
History United States				2		2
History World				1		1
Intelligence and Homeland Secu		1	3	12		16
Leadership Studies		1	15	9		25
Mathematics Applied				2		2
Mathematics Applied Stats			1	1		2
Molecular Biol and Biochm Biol			1			1
Philosophy		1	2	2		5
Poli Sci Amer Politics Democ			1			1
Poli Sci Law and Legal Studies		2	4	1		7

South Carolina Corps of Cadets: Enrollment by Minor

Minor	1st Year Cadet	2nd Year Cadet	3rd Year Cadet	4th Year Cadet	5th Year Cadet	Total of Minor
Psychology		2	10	2		14
Public Policy			1			1
Spanish	2	4	7	6		19
Sport Management				1		1
Sustainability and Environ Stu			1			1
Total	3	34	115	134	1	287

South Carolina Corps of Cadets: Enrollment by State at Time of Admission

South Caronna				c at Time of		
State	1st Year Cadet	2nd Year Cadet	3rd Year Cadet	4th Year Cadet	5th Year Cadet	Total of State
Alabama	6	4	1	3		14
Alaska			1			1
Arizona	3	1	1	2		7
Arkansas	1	3		2		6
California	12	6	9	6		33
Colorado	4	1	2	4		11
Connecticut	3	2	4	1		10
Delaware	2	2	3	1		8
District of Columbia		1				1
Florida	25	27	18	27	1	98
Georgia	34	21	36	30		121
Guam				1		1
Hawaii	3			1		4
Idaho	1					1
Illinois	4	8	3	8		23
Indiana	7	1	7	4		19
Iowa	2		1			3
Kansas	1			1		2
Kentucky	5	4	1	2		12
Louisiana	5	3	3	1		12
Maine			1			1
Maryland	7	10	8	6		31
Massachusetts	6	3	8	9		26
Michigan	2	2	3	4		11
Military Europe		1	2	2		5
Military Pacific		2	1	1		4
Minnesota			4	2		6
Mississippi		4	1			5
Missouri	1		2	3		6
Nebraska	1	1	1	1		4
Nevada		2	1			3
New Hampshire	4		3			7
New Jersey	4	6	9	6		25
New Mexico		1				1
New York	20	14	7	10		51
North Carolina	33	37	46	35		151
Ohio	9	9	5	11		34
Oklahoma	1	2		1		4
Oregon			1			1
Pennsylvania	16	9	8	9		42
Rhode Island		1		3		4
South Carolina	327	293	299	304	15	1238
Tennessee	7	9	5	6		27
Texas	8	13	13	14		48

South Carolina Corps of Cadets: Enrollment by State at Time of Admission

State	1st Year Cadet	2nd Year Cadet	3rd Year Cadet	4th Year Cadet	5th Year Cadet	Total of State
Unknown	11	6	7	8		32
Vermont	1			1		2
Virginia	16	17	20	20	1	74
Washington	4	4	3	2		13
West Virginia		1	3	2		6
Wisconsin	1		1	1		3
Total	597	531	552	555	17	2252

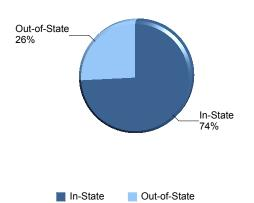
South Carolina Corps of Cadets: Enrollment by South Carolina County at Time of Admission

SC County	1st Year Cadet	2nd Year Cadet	3rd Year Cadet	4th Year Cadet	5th Year Cadet	Total of County
Abbeville	1	1	1	2	Stil Teal Cadec	5
Aiken	3	4	4	9	1	21
Anderson	9	8	12	10	-	39
Bamberg	1	0	1	2		4
Barnwell	-			3		3
Beaufort	11	11	18	8		48
Berkeley	25	15	13	22	3	78
Calhoun	23	3	13	1	3	4
Charleston	48	43	38	53	2	184
Cherokee	4	13	1	1		6
Chester	1		1	1	1	3
Chesterfield	1	1		1	<u> </u>	3
Clarendon	1	1		1		1
Colleton		1	1	1		3
Darlington	5	7	1	2		15
Dillon	1	3	4	1		9
Dorchester	14	9	8	17	1	49
	14	9	0		1	
Edgefield Fairfield	1			1		1
		11	17	6		49
Florence	15 3	11	17 4	6	1	9
Georgetown		1		24	1	
Greenville	37	37	40	34		148
Greenwood	5	3	6	3		17
Hampton		2	47	12	2	2
Horry	13	8	17	13	2	53
Jasper			_	1		1
Kershaw	1	6	5	3		15
Lancaster	2	2	1	4		7
Laurens	2	20	2	3		7
Lexington	31	22	26	23	1	103
Marion	1			1		2
Newberry	1 -	1	1	1		4
Oconee	5	1	3	1		10
Orangeburg	5	4	7	7		23
Pickens	8	6	10	5		29
Richland	29	38	26	30	1	124
Saluda		1	1			2
Spartanburg	19	17	11	8	1	56
Sumter	3	14	4	10	1	32
Union	1			1		2
York	22	13	16	15		66
Total	327	293	299	304	15	1238

South Carolina Corps of Cadets: Enrollment by Country of Citizenship for International Students

Country	1st Year Cadet	2nd Year Cadet	3rd Year Cadet	4th Year Cadet	Total of Country
AFGHANISTAN	1				1
BURMA	1				1
CHILE	1				1
CHINA	1	1	1	3	6
COTE DIVOIRE	1				1
HONG KONG		1			1
JAPAN			1		1
LITHUANIA				1	1
NETHERLANDS	1				1
PHILIPPINES	1				1
SOUTH KOREA	1				1
TAIWAN	3	3	3		9
THAILAND	1	1	1		3
UNITED KINGDOM (1S)	1		1		2
Total	13	6	7	4	30

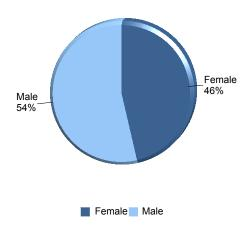
The Citadel Graduate College: Enrollment by Residency



CHE Residency	Classification for Fee Purposes	In-State	Out-of-State	Total
Undergraduate	College Transfer Program Student	138	5	143
	Online Undergraduate Student	72	46	118
	Senior Citizen Undergrad	4		4
	Total of Student Type	214	51	265
Graduate	Graduate Student	482	50	532
	Online Graduate Student	209	219	428
	Senior Citizen Graduate	15		15
	Total of Student Type	706	269	975
Total of Reside	ncy	920	320	1240

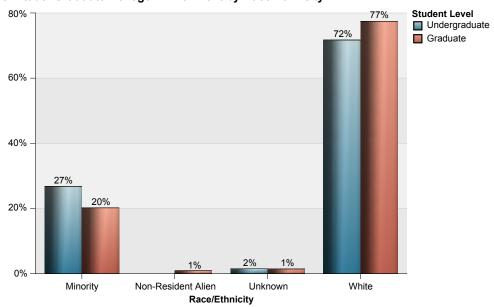
CHE Residency Classification	n for Fee Purp	oses					
College Transfer Program	In-State	(A) Resident Exception: Military Personnel and their Dependents	3				
Students		(C) Resident Exception: Full-time Employee and their Dependents	1				
		(I) Resident Exception: Covered Individuals Receiving Veterans GI Bill Chapter 30 and 33 Education Benefits	6				
		SC Resident	204				
	Out-of- State	Non SC Resident	51				
	Total	Total					
Graduate Students	In-State	(A) Resident Exception: Military Personnel and their Dependents	2				
		(B) Resident Exception: Faculty and Administration Employees and their Dependents	4				
		(C) Resident Exception: Full-time Employee and their Dependents	3				
		(D) Resident Exception: Retired Persons and their Dependents	1				
		(F) Resident Exception: Scholarships Approved by Boards of Trustees	5				
		(I) Resident Exception: Covered Individuals Receiving Veterans GI Bill Chapter 30 and 33 Education Benefits	6				
		SC Resident	685				
	Out-of- State	Non SC Resident	269				
	Total		975				
Total			1240				

The Citadel Graduate College: Enrollment by Gender



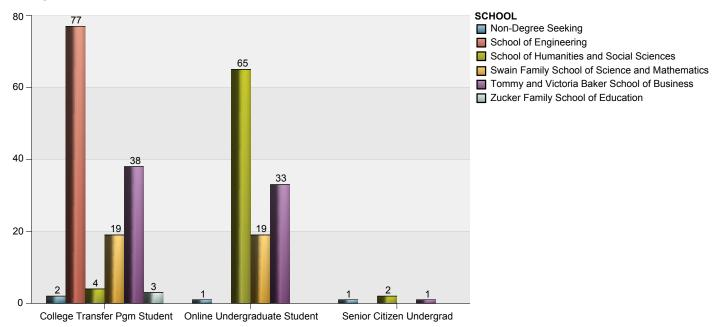
Gender		Female	Male	Total
Undergraduate	College Transfer Program Student	37	106	143
	Online Undergraduate Student	49	69	118
	Senior Citizen Undergrad	2	2	4
	Total of Student Type	88	177	265
Graduate	Graduate Student	333	199	532
	Online Graduate Student	150	278	428
	Senior Citizen Graduate	4	11	15
	Total of Student Type	487	488	975
Total of Gende		575	665	1240

The Citadel Graduate College: Enrollment by Race/Ethnicity



Race/Ethnicity		American Indian or Alaskan Native	Asian	Black or African American	Hispanic	More Than 1 Race	Native Hawaiian or Pacific Islander	Non- Resident Alien	Unknown	White	Total
Undergraduate	College Transfer Program Student	1	9	10	8	5	1		4	105	143
	Online Undergraduate Student	1	1	13	13	8				82	118
	Senior Citizen Undergrad			1						3	4
	Total of Student Type	2	10	24	21	13	1		4	190	265
Graduate	Graduate Student	1	8	79	18	20		7	9	390	532
	Online Graduate Student	1	6	23	22	17		2	5	352	428
	Senior Citizen Graduate			2						13	15
	Total of Student Type	2	14	104	40	37		9	14	755	975
Total of Race/E	thnicity	4	24	128	61	50	1	9	18	945	1240

The Citadel Graduate College: Enrollment by Degree Program Undergraduate Students



Degree Major (1st Concentration, 2nd Concentration)	College Transfer Program Student	Online Undergraduate Student	Senior Citizen Undergrad	Total
BA Criminal Justice	1	30	1	32
BA Intelligence and Security Stu (General Intelligence)		35	1	36
BA Political Science	3			3
BS Secondary Education (Education Social Studies)	3			3
BS Tac Strength and Conditioning		19		19
BSBA Business Administration	38	33	1	72
BSCE Civil Engineering	23			23
BSCONE Construction Engineering	1			1
BSEE Electrical Engineering	28			28
BSME Mechanical Engineering	25			25
BSN Nursing	19			19
NDG Undeclared Undergraduate	2	1	1	4
Total	143	118	4	265

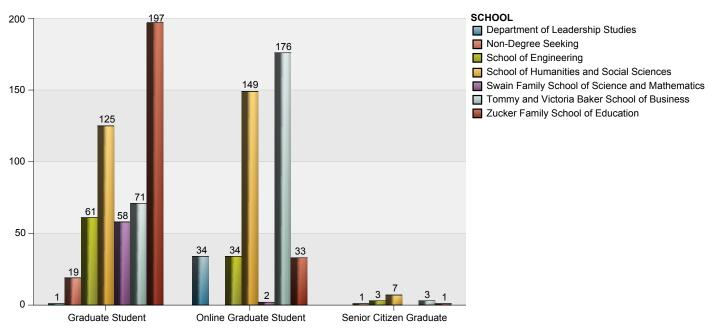
The Citadel Graduate College: Enrollment by Secondary Program Undergraduate Students

(No evening undergraduate students are enrolled with a secondary major this semester.)

The Citadel Graduate College: Enrollment by Minor Undergraduate Students

Minor	Evening Undergrad Student	Online Undergraduate Student	Total of Minor
Computer Engineering	1		1
Cybersecurity	1		1
Intelligence and Homeland Secu		1	1
Total	2	1	3

The Citadel Graduate College: Enrollment by Degree Program Graduate Students

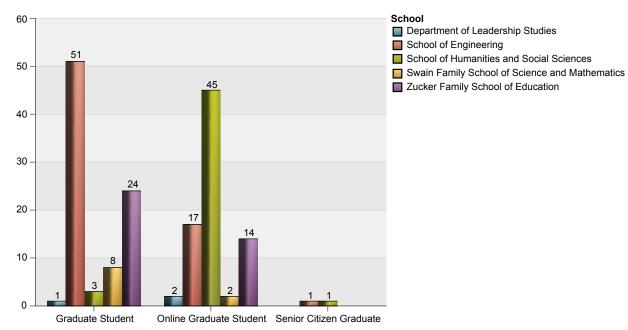


Degree Major (1st Concentration, 2nd Concentration)	Graduate Student	Online Graduate Student	Senior Citizen Graduate	Total
CERT Higher Education Leadership		6		6
CERT Intelligence Analysis	1	11		12
CERT Leadership		12		12
CERT Military Leadership		1		1
CERT Sport Management	2			2
CERT Structural Engineering		3		3
CERT Student Affairs	2			2
CERT Tac Performance and Resiliency		2		2
CERT Tech Project Mgmt		2	1	3
EDS Educational Ldrshp School Supt	9			9
EDS School Psychology	32			32
MA Biology	14			14
MA English	4			4
MA History	3			3
MA Intelligence and Security Stu		2		2
MA Intelligence and Security Stu (Cybersecurity)		1		1
MA Intelligence and Security Stu (Intelligence General)		29		29
MA Intelligence and Security Stu (Leadership)		27	2	29
MA Military History		40	4	44
MA Poli Sci Intl and Mlty Affairs	1	15		16
MA Psychology (Clinical Counseling)	79		1	80
MA Social Science	5	12		17
MA Sport Management	6			6
MAT Middle Grades (Science Concentration)	1			1

The Citadel Graduate College: Enrollment by Degree Program Graduate Students

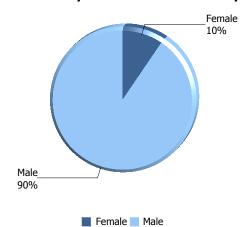
Degree Major (1st Concentration, 2nd Concentration)	Graduate Student	Online Graduate Student	Senior Citizen Graduate	Total
MAT Physical Education	3			3
MAT Secondary Education (Education Biology)	3			3
MAT Secondary Education (Education English)	4			4
MAT Secondary Education (Education Mathematics)	3			3
MAT Secondary Education (Education Social Studies)	6			6
MBA Business Administration	71	176	3	250
MED Counselor Education (Elementary)	27		1	28
MED Counselor Education (Secondary)	30			30
MED Educ Ldrshp School Admin (Elementary Administration)	32	1		33
MED Educ Ldrshp School Admin (Secondary Administration)	44			44
MED Higher Education Leadership		13		13
MED Interdisciplinary STEM Educ		12		12
MED Literacy Education	26			26
MS Civil Engineering	6	5		11
MS Computer and Informa Sciences (Computer and Informa Sciences)	2			2
MS Computer and Informa Sciences (Cybersecurity)	3			3
MS Computer and Informa Sciences (Information Systems)	1			1
MS Computer and Informa Sciences (Software Engineering)	2			2
MS Electrical Engineering	8			8
MS Health Exercise Sport Science	18			18
MS Health Exercise Sport Science (Tac Performance and Resiliency)	10			10
MS Instruct Sys Des & Perf Impro	7	1		8
MS Leadership	1	33		34
MS Mechanical Engineering	3	1		4
MS Project Management	44	23	2	69
NDG Undeclared Graduate	19		1	20
Total	532	428	15	975

The Citadel Graduate College: Enrollment by Secondary Program Graduate Students



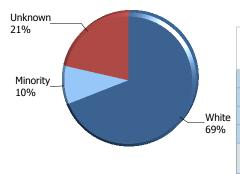
Degree Major (1st Concentration, 2nd Concentration)	Graduate Student	Online Graduate Student	Senior Citizen Graduate	Total
CERT Computer Science Software Eng	1			1
CERT Cybersecurity	3			3
CERT Higher Education Leadership		9		9
CERT Homeland Security		1		1
CERT Intelligence Analysis	1	12		13
CERT Leadership	2	32	1	35
CERT Literacy Education	23			23
CERT Military Leadership	1	2		3
CERT Sport Management	3	1		4
CERT Structural Engineering	1			1
CERT Student Affairs		4		4
CERT Systems Engineering Management	2			2
CERT Tac Performance and Resiliency	1	1		2
CERT Technical Program Management	5			5
CERT Technical Project Management	43	17	1	61
MED Counselor Education (Counselor Education Secondary)	1			1
MS Instruct Sys Des & Perf Impro		1		1
Total	87	80	2	169

Active Duty Students: Enrollment by Gender



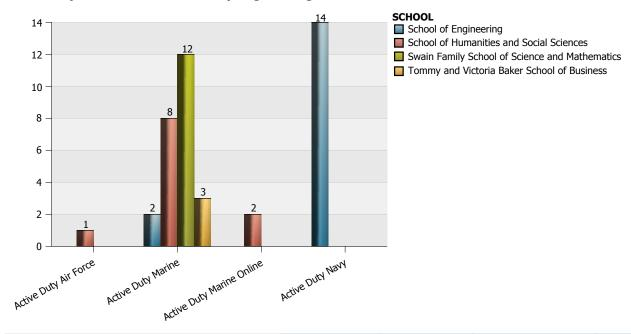
Gender	Female	Male	Total
Active Duty Air Force		1	1
Active Duty Marine	3	22	25
Active Duty Marine Online		2	2
Active Duty Navy	1	13	14
Total of Gender	4	38	42

Active Duty Students: Enrollment by Race/Ethnicity



Race/Ethnicity	Black or African American	Hispanic	More Than 1 Race	Unknown	White	Total
Active Duty Air Force				1		1
Active Duty Marine	1		1	3	20	25
Active Duty Marine Online				1	1	2
Active Duty Navy		1	1	4	8	14
Total of Race/Ethnicity	1	1	2	9	29	42

Active Duty Students: Enrollment by Degree Program



Degree Major (1st Concentration, 2nd Concentration)	Active Duty Air Force	Active Duty Marine	Active Duty Marine Online	Active Duty Navy	Total
BA Criminal Justice		2	1		3
BA Intelligence and Security Stu		1			1
BA Intelligence and Security Stu (Counterterrorism)		1			1
BA Intelligence and Security Stu (General Intelligence)			1		1
BA Political Science (American Govt)		2			2
BA Political Science (Intl and Mlty Affairs)	1	1			2
BA Psychology		1			1
BS Biology		1			1
BS Computer Science		2			2
BS Cyber Operations		2			2
BS Exercise Science		5			5
BS Sport Management		2			2
BSBA Finance		1			1
BSBA Supply Chain Management		2			2
BSCONE Construction Engineering		1			1
BSEE Electrical Engineering				6	6
BSME Mechanical Engineering		1		8	9
Total	1	25	2	14	42

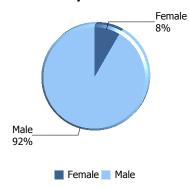
Active Duty Students: Enrollment by Secondary Program

Degree Major (1st Concentration, 2nd Concentration)	Active Duty Marine	Total
BA Criminal Justice	1	1
BA English	1	1
BA History	2	2
BA Intelligence and Security Stu (Military Intelligence)	1	1
BS Cyber Operations	1	1
BSBA Finance	1	1
Total	7	7

Active Duty Students: Enrollment by Minor

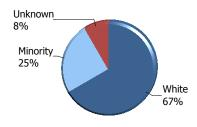
Minor	Active Duty Marine	Active Duty Marine Online	Total of Minor
Business Administration	1		1
Chinese	1		1
Criminal Justice	1		1
Cyber Interdisciplinary Stud		1	1
Cybersecurity	1		1
English	2		2
Fine Arts	1		1
Intelligence and Homeland Secu	2		2
Management Info Systems	1		1
Public Policy	1		1
Sport Coaching	1		1
Total	12	1	13

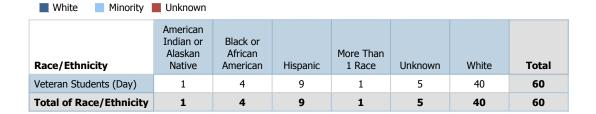
Veteran Day Students: Enrollment by Gender



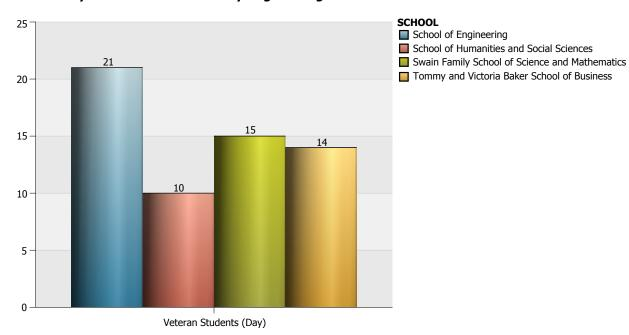
Gender	Female	Male	Total
Veteran Students (Day)	5	55	60
Total of Gender	5	55	60

Veteran Day Students: Enrollment by Race/Ethnicity





Veteran Day Students: Enrollment by Degree Program



Degree Major (1st Concentration, 2nd Concentration)	Veteran Students (Day)	Total
BA Chemistry	1	1
BA Criminal Justice	3	3
BA History	1	1
BA Intelligence and Security Stu	1	1
BA Intelligence and Security Stu (Counterterrorism)	4	4
BA Political Science (Intl and Mlty Affairs)	1	1
BS Biology	1	1
BS Chemistry (Biochemistry)	1	1
BS Computer Science	8	8
BS Cyber Operations	2	2
BS Exercise Science	2	2
BSBA Accounting	2	2
BSBA Business Administration	6	6
BSBA Finance	1	1
BSBA Management	2	2
BSBA Marketing & Business Dev	2	2
BSBA Supply Chain Management	1	1
BSCE Civil Engineering	8	8
BSCMPE Computer Engineering	1	1
BSEE Electrical Engineering	5	5
BSME Mechanical Engineering	7	7
Total	60	60

Veteran Day Students: Enrollment by Secondary Program

Degree Major (1st Concentration, 2nd Concentration)	Veteran Students (Day)	Total
BS Cyber Operations	1	1
BSBA Accounting	1	1
Total	2	2

Veteran Day Students: Enrollment by Minor

Minor	Veteran Students (Day)	Total of Minor
Business Administration	1	1
Cyber Interdisciplinary Stud	1	1
Cybersecurity	2	2
Data Science	1	1
Entrepreneurship	1	1
Fine Arts	2	2
Intelligence and Homeland Secu	1	1
Total	9	9