# THE CITADEL THE MILITARY COLLEGE OF SOUTH CAROLINA

(A Component Unit of the State of South Carolina)
CHARLESTON, SOUTH CAROLINA

**BASIC FINANCIAL STATEMENTS** 

Year Ended June 30, 2021

And Report of Independent Auditor



## **TABLE OF CONTENTS**

	<u>Page</u>
REPORT OF INDEPENDENT AUDITOR	1-2
MANAGEMENT'S DISCUSSION AND ANALYSIS (UNAUDITED)	3-14
BASIC FINANCIAL STATEMENTS	
Statement of Net Position	15-16
Statement of Revenues, Expenses, and Changes in Net Position	17
Statement of Cash Flows	18-19
Statement of Fiduciary Net Position	20
Statement of Changes in Fiduciary Net Position	21
Non-Governmental Discretely Presented Component Units	
Statement of Financial Position	22
Statement of Activities	23
Notes to the Financial Statements	24-69
REQUIRED SUPPLEMENTARY INFORMATION (UNAUDITED)	
Schedule of The Citadel's Proportionate Share of the Net Pension Liability	70
Schedule of The Citadel's Pension Contributions	71
Schedule of The Citadel's Proportionate Share of the Net OPEB Liability	72
Schedule of The Citadel's OPEB Contributions	73
Report of Independent Auditor on Internal Control over Financial Reporting and on Compliance and Other Matters Based on an Audit of Financial Statements Performed in Accordance with <i>Government Auditing Standards</i>	74-75



## **Report of Independent Auditor**

To the Members of the Board of Visitors
The Citadel, The Military College of South Carolina Charleston, South Carolina

## **Report on the Financial Statements**

We have audited the accompanying financial statements of the business-type activities, the fiduciary activities and the non-governmental discretely presented component units of The Citadel, The Military College of South Carolina ("The Citadel"), a component unit of the State of South Carolina, as of and for the year ended June 30, 2021, and the related notes to the financial statements, which collectively comprise The Citadel's basic financial statements as listed in the table of contents.

## Management's Responsibility for the Financial Statements

Management is responsible for the preparation and fair presentation of these financial statements in accordance with accounting principles generally accepted in the United States of America; this includes the design, implementation, and maintenance of internal control relevant to the preparation and fair presentation of financial statements that are free from material misstatement, whether due to fraud or error.

## Auditor's Responsibility

Our responsibility is to express opinions on these financial statements based on our audit. We did not audit the financial statements of The Citadel Foundation, The Citadel Brigadier Foundation, and The Citadel Real Estate Foundation, which are presented as non-governmental discretely presented component units. The Citadel Foundation, The Citadel Brigadier Foundation, and The Citadel Real Estate Foundation represent 100% of total assets and 100% of total revenues of the non-governmental discretely presented component units. Those statements were audited by another auditor whose reports have been furnished to us, and our opinions, insofar as they relate to the amounts included for The Citadel Foundation, The Citadel Brigadier Foundation, and The Citadel Real Estate Foundation, are based solely on the reports of the other auditor. We conducted our audit in accordance with auditing standards generally accepted in the United States of America and the standards applicable to financial audits contained in *Government Auditing Standards*, issued by the Comptroller General of the United States. The financial statements of The Citadel Foundation, The Citadel Brigadier Foundation, and The Citadel Real Estate Foundation were not audited in accordance with *Government Auditing Standards*. Those standards require that we plan and perform the audit to obtain reasonable assurance about whether the financial statements are free from material misstatement.

An audit involves performing procedures to obtain audit evidence about the amounts and disclosures in the financial statements. The procedures selected depend on the auditor's judgment, including the assessment of the risks of material misstatement of the financial statements, whether due to fraud or error. In making those risk assessments, the auditor considers internal control relevant to the entity's preparation and fair presentation of the financial statements in order to design audit procedures that are appropriate in the circumstances, but not for the purpose of expressing an opinion on the effectiveness of the entity's internal control. Accordingly, we express no such opinion. An audit also includes evaluating the appropriateness of accounting policies used and the reasonableness of significant accounting estimates made by management, as well as evaluating the overall presentation of the financial statements.

We believe that the audit evidence we have obtained is sufficient and appropriate to provide a basis for our audit opinions.

## **Opinion**

In our opinion, based on our audit and the reports of another auditor, the financial statements referred to above present fairly, in all material respects, the respective financial position of the business-type activities, the fiduciary activities and the non-governmental discretely presented component units of The Citadel as of June 30, 2021, and the respective changes in financial position and, where applicable, cash flows thereof for the year then ended in accordance with accounting principles generally accepted in the United States of America.

## **Emphasis of Matter**

As discussed in Note 1 to the financial statements, The Citadel adopted new accounting guidance related to Governmental Accounting Standards Board Statement No. 84. *Fiduciary Activities*. Our opinion is not modified with respect to this matter.

### **Other Matters**

## Required Supplementary Information

Accounting principles generally accepted in the United States of America require that the management's discussion and analysis, as shown on pages 3 through 14, the Schedule of The Citadel's Proportionate Share of the Net Pension Liability and the Schedule of The Citadel's Pension Contributions, as shown on pages 70 and 71, and The Citadel's Proportionate Share of the Net OPEB Liability and the Schedule of The Citadel's OPEB Contributions, as shown on pages 72 and 73, be presented to supplement the basic financial statements. Such information, although not a part of the basic financial statements, is required by the Governmental Accounting Standards Board, who considers it to be an essential part of financial reporting for placing the basic financial statements in an appropriate operational, economic, or historical context. We have applied certain limited procedures to the required supplementary information in accordance with auditing standards generally accepted in the United States of America, which consisted of inquiries of management about the methods of preparing the information and comparing the information for consistency with management's responses to our inquiries, the basic financial statements, and other knowledge we obtained during our audit of the basic financial statements. We do not express an opinion or provide any assurance on the information because the limited procedures do not provide us with sufficient evidence to express an opinion or provide any assurance.

## Other Reporting Required by Government Auditing Standards

In accordance with *Government Auditing Standards*, we have also issued our report dated October 1, 2021, on our consideration of The Citadel's internal control over financial reporting and on our tests of its compliance with certain provisions of laws, regulations, contracts, and grant agreements and other matters. The purpose of that report is to describe the scope of our testing of internal control over financial reporting and compliance and the results of that testing, and not to provide an opinion on internal control over financial reporting or on compliance. That report is an integral part of an audit performed in accordance with *Government Auditing Standards* in considering The Citadel's internal control over financial reporting and compliance.

Greenville, South Carolina

Cherry Beleasert LLP

October 1, 2021

# The Military College of South Carolina Management's Discussion and Analysis (Unaudited) June 30, 2021

## Overview of the Financial Statements and Financial Analysis

The Citadel ("The Citadel" or the "College") is pleased to present its financial statements for fiscal year 2021. While audited financial statements for fiscal year 2020 are not presented with this report, condensed operations and financial position data will be presented in this section in order to illustrate certain increases and decreases. However, the emphasis of discussions about these statements will be on current year data. This discussion focuses on the combined operations and financial positions of the College, defined for purposes of this discussion as both the primary institution – The Citadel, and its blended component unit – The Citadel Trust. The discussion excludes the College's non-governmental component units – The Citadel Foundation, The Citadel Brigadier Foundation, and The Citadel Real Estate Foundation.

During fiscal year 2015, The Citadel received a renewed 10-year accreditation from the Southern Association of Colleges and Schools Commission on Colleges ("SACSCOC"), with no recommendations for improvements or further action required.

Total state appropriations, which include other items such as state health insurance allocations, were consistent with prior year at \$12.8 million in 2021 and 2020. Total state appropriations peaked in fiscal year 2008 at \$16.9 million and have declined 24.4% since that timeframe.

With consistent state appropriations, The Citadel did not increase tuition for in state students (Corps of Cadets, College Transfer Program and Graduate College included).

Based on decreased enrollment and no increase in cadet fees, there was a \$2.2 million decrease in student tuition and fee revenue, net of scholarship allowances. The Citadel is monitoring the in-state vs. out-of-state mix of enrolled students for potential revenue impacts. A decline in the number of out-of-state students enrolled can negatively impact revenue.

Cadet enrollment decreased 4.11% between fiscal years. The Citadel Graduate College increased 4.50%. A 7.17% increase in other student categories occurred as well. During fiscal year 2021, The Citadel continued online programs for evening and graduate populations. Increases in enrollment for future semester are expected as the programs begin enrolling more students.

Student Category	Fall 2020* Enrollment	Fall 2019** Enrollment	# Increase / (Decrease)	% Increase / (Decrease)
Cadets	2,335	2,435	(100)	(4.11%)
Graduate Students	882	844	38	4.50%
Others (Includes Active Duty, Veteran,	523	488	35	7.17%
Student, etc.)  Totals	3,740	3,767	(27)	(0.72%)

- Source: Citadel Institutional Research Fall 2020 Student Enrollment Profile
- \*\* Source: Citadel Institutional Research Fall 2019 Student Enrollment Profile

Cohort	Fall 2020 Retention***	Fall 2019 Retention****
Retention rate of full-time bachelor's degree seeking undergraduate student who entered institution in the prior Fall	88%	86%

- \*\*\* Source: Citadel Institutional Research Common Data Set 2020-2021
- \*\*\*\* Source: Citadel Institutional Research Common Data Set 2019-2020

# The Military College of South Carolina Management's Discussion and Analysis (Unaudited) June 30, 2021

## Overview of the Financial Statements and Financial Analysis, Continued

Sales and services revenue decreased by \$3.5 million in 2021. This decrease is composed of a \$0.1 million decrease in auxiliary revenue pledged for revenue bonds and a \$3.4 million decrease in auxiliary revenue not pledged for revenue bonds. Pledged revenues from auxiliary fee-based and profit-based revenue increased by \$0.8 million over the last year. Auxiliary student fee revenue increased \$2.7 million. In addition, an increase in scholarship allowances of \$1.6 million netted against auxiliary revenue also occurred. Fiscal year 2021 marked the fourth year partnering with Sodexo as its food service provider. Revenues for the Sodexo fee-based auxiliary increased \$1.5 million, while also recognizing increases in the cadet store of \$0.3 million. Sales and services in athletics decreased \$0.2 million.

Athletics fee-based revenue remained consistent with fiscal year 2020. The Athletic Department revenues are largely dependent upon attendance at sporting events while expenses are driven by scholarships, facility maintenance and compensation. The College closely monitors the financial position of the Department to ensure long-term success. The College's bondholder of the Series 2015 Athletic Facilities Revenue bond requires a bond coverage ratio of 100%. As of June 30, 2021, management believes the College reported an above adequate bond coverage ratio for the Series 2015 Athletic Facility Bond. See Note 23 for additional information.

Operating expenses decreased in fiscal year 2021. Compensation and benefits increased by \$0.8 million due to a \$1.2 million decrease in year-end payroll adjustments and a \$0.1 million decrease in fringes. This was offset by a \$2.1 million increase in pension and other postemployment benefits ("OPEB") expense employer's share. Services and supplies expenses decreased by \$6.0 million due to a \$2.3 million decrease in other contractual services, a \$1.6 million decrease in overhead expenses, a \$1.2 million decrease in student travel expenses and a \$1.2 million decrease in supplies expense recovered from related parties along with other immaterial decreases across accounts.

The Citadel issued new State Institutional Bonds during fiscal year 2021 which led to an increase of bond liabilities on debt service of \$38.6 million. This increase was offset by scheduled debt payments of \$1.3 million for a net increase of \$37.3 million.

The Citadel Real Estate Foundation, which is a discretely presented component unit of The Citadel, was formed on January 20, 2016 with a December 31<sup>st</sup> year-end and had no activity through June 30, 2016. In fiscal years 2017 and 2018, site preparation, building design and construction document and financing work for the Bastin Hall project were ongoing. Construction of Bastin Hall was completed in fiscal year 2021. The Citadel leased land to The Citadel Real Estate Foundation, and The Citadel Real Estate Foundation is paying for the construction of Bastin Hall using a combination of gifts and bonds financed through South Carolina Jobs - Economic Development Authority. Once Bastin Hall is built, The Citadel will lease the building back for 10 years. At the end of the 10-year lease agreement, The Citadel Real Estate Foundation will donate the building to The Citadel. Bastin Hall houses The Citadel School of Business.

In fiscal year 2021, The Citadel adjusted the net pension liability based on guidance from the South Carolina Public Employee Benefit Authority. In fiscal year 2021, the pension liability beginning balance was \$90.3 million. During fiscal year 2021, adjustments to the net pension liability were made based on actuarial data and a change in expected investment returns. The net pension liability increased by \$4.7 million in deferred outflows, \$1.2 million in deferred inflows, net of \$5.1 million in pension expense. These adjustments increased the pension liability to \$98.9 million.

In fiscal year 2021, The Citadel adjusted the net OPEB liability based on guidance from the South Carolina Public Employee Benefit Authority. In fiscal year 2021, the OPEB liability beginning balance was \$84.1 million. During fiscal year 2021, adjustments to the net OPEB liability were made based on actuarial data and a change in expected investment returns. The net OPEB liability was increased by \$10.4 million in

# The Military College of South Carolina Management's Discussion and Analysis (Unaudited) June 30, 2021

## Overview of the Financial Statements and Financial Analysis, Continued

deferred outflows and \$0.3 million in deferred inflows, net of \$3.6 million in OPEB expense. These adjustments increased the OPEB liability to \$97.8 million.

An influence on the financial results of The Citadel Trust, Incorporated (the "Trust") during 2021 was the increase in investment returns. Approximately 99% of the Trust's pooled assets are invested in the Richmond Fund, a limited partnership managed by Spider Management Company, LLC ("Spider"), a subsidiary of the University of Richmond. The Richmond Fund invests in traditional investments as well as in alternative investments such as private equity, venture capital, real assets, and hedge funds. The Richmond Fund's return increased from (1.98)% in fiscal year 2020 to 43.60% in fiscal year 2021. The Trust's remaining pooled assets are invested in a managed portfolio of traditional investments held at Morgan Stanley. Returns for this managed portfolio increased from 12.3% in fiscal year 2020 to 20.89% in fiscal year 2021. Investment market values (including cash and money market holdings within existing positions) increased by \$39.7 million from \$93.5 million in 2020 to \$133.2 million in 2021.

In August 2013, the Trust's Board of Directors ratified a memorandum of understanding ("MOU") with The Citadel Alumni Association ("CAA") allowing the CAA to invest in The Trust's unitized investment pool and gain access to The Trust's more diversified pool of investments managed by Morgan Stanley and Spider management. The CAA contributed \$3.1 million in October 2013 and \$0.8 million in March 2014. Per the MOU, these funds were invested in the same manner and with the same due care in which The Trust's funds are invested. The fair value of the CAA investments at June 30, 2020 was \$5.0 million. The fair value of the CAA investments at June 30, 2021 is \$7.4 million. As a result of the adoption of GASB Statement No. 84, the assets and liabilities related to the CAA investments will be disclosed in their own fiduciary financial statements this fiscal year. The Trust does not recognize any revenues from the investment returns on the CAA's investments.

This report consists of a series of financial statements, prepared in accordance with the Governmental Accounting Standards Board ("GASB") in Statement No. 34, Basic Financial Statements and Management's Discussion and Analysis—for State and Local Governments, and Statement No. 35, Basic Financial Statement—and Management's Discussion and Analysis—for Colleges and Universities, and Statement No.84, Fiduciary Activities. These financial statements focus on the financial condition of the College, the results of operations and cash flows of the College as a whole.

There are three financial statements presented: The Statement of Net Position; The Statement of Revenues, Expenses, and Changes in Net Position; and The Statement of Cash Flows. These statements present financial information in a format similar to that used by private corporations. The College's net position (the difference between assets and deferred outflows and liabilities and deferred inflows) is one indicator of the improvement or erosion of the College's financial health when considered with nonfinancial facts such as enrollment levels and the condition of the facilities.

Certain fiscal year 2020 amounts previously reported in the condensed summary of net position and condensed summary of revenue, expenses, and changes in net position in the 2020 fiscal year management's discussion and analysis have been reclassified to maintain consistency between periods presented. The reclassifications had no impact on previously reported net position.

### Statement of Net Position

The Statement of Net Position presents the assets and deferred outflows, liabilities and deferred inflows, and net position of the College as of the end of the fiscal year. The Statement of Net Position is a point of time financial statement. The purpose of the Statement of Net Position is to present to the readers of the financial statements a fiscal snapshot of the College. The Statement of Net Position presents end-of-year data concerning assets (property that we own and what we are owed by others), deferred outflows of

# The Military College of South Carolina Management's Discussion and Analysis (Unaudited) June 30, 2021

## Statement of Net Position, Continued

resources (a consumption of assets applicable to a future reporting period), liabilities (what we owe to others and have collected from others before we have provided the service), deferred inflows of resources (an acquisition of net assets that is applicable to a future reporting position), and net position (assets and deferred outflows of resources minus liabilities and deferred inflows of resources). It is prepared under the accrual basis of accounting, where revenues and assets are recognized when the service is provided and expenses and liabilities are recognized when others provide the service to us, regardless of when cash is exchanged.

From the data presented, readers of the Statement of Net Position are able to determine the assets available to continue the operations of the College. They are also able to determine how much the College owes vendors and lending institutions. Finally, the Statement of Net Position provides a picture of the net position (assets and deferred outflows of resources minus liabilities and deferred inflows of resources) and their availability for expenditure by the institution.

Net position is divided into three major categories. The first category, net investment in capital assets, provides the institution's equity in property, plant, and equipment owned by the College. The next category is restricted net position, which is divided into two categories, nonexpendable and expendable. Restricted nonexpendable net position consists solely of the College's permanent endowment funds that are only available for investment purposes. Expendable restricted net position is available for expenditure by the institution but must be spent for purposes as determined by donors and/or external entities that have placed time or purpose restrictions on the use of the assets. The final category is unrestricted net position. Unrestricted assets are available to the institution for any lawful purpose of the College. Although unrestricted net position is subject to externally imposed stipulations, substantially all of the College's unrestricted net position has been designated for various academic and research programs and initiatives. Unrestricted net position is reported as a net negative balance as a result of The Citadel's prior year adoption of GASB Statement No. 68, Accounting and Financial Reporting for Pensions, in fiscal year 2015 and GASB Statement No. 75, Accounting and Financial Reporting for Postemployment Benefits Other Than Pensions, in fiscal year 2018. The negative balance resulting from The Citadel's portion of the unfunded pension and OPEB liabilities of the state of South Carolina exceeds the positive unrestricted net position of the various other unrestricted funds within the College.

Assets:	20212020		Increase/ Decrease	Percent Change		
Current assets	\$ 161,111	\$ 105,735	\$ 55,375	52.4%		
Capital assets, net	134,086	125,139	8,947	7.2%		
Other assets	106,398	80,586	25,812	32.0%		
Total Assets	401,595	311,460	90,134	29.1%		
Deferred Outflows of Resources	35,724	20,633	15,091	73.1%		
Liabilities:						
Current liabilities	19,740	20,043	(303)	(1.5%		
Noncurrent liabilities	250,014	196,496	53,518	27.2%		
Total Liabilities	269,754	216,539	53,215	24.6%		
Deferred Inflows of Resources	10,284	8,762	1,522	17.4%		
Net Position:						
Net investment in capital assets	118,467	108,283	10,184	9.4%		
Restricted – nonexpendable	76,811	52,153	24,658	47.3%		
Restricted – expendable	67,336	47,529	19,807	41.79		
Unrestricted	(105,333)	(101,133)	(4,200)	4.29		
Total Net Position	\$ 157,281	\$ 106,832	\$ 50,449	47.2%		

# The Military College of South Carolina Management's Discussion and Analysis (Unaudited) June 30, 2021

## Statement of Net Position, Continued

#### Total Assets - Overall Increase of \$90.1 million

The \$55.4 million increase in current assets is composed of a \$48.1 million increase in The Citadel current assets and a \$7.3 million increase in Trust current assets.

The \$48.1 million increase in The Citadel current assets is primarily attributable to increases in current unrestricted cash of \$3.3 million and current restricted cash of \$45.7 million. The increase in unrestricted and restricted cash is driven primarily by a new bond issuance in January of 2021 for the construction of Capers Hall.

The \$7.3 million increase in Trust current assets is primarily attributable to positive market returns from The Richmond Fund and Morgan Stanley. These positive returns led to increases of \$0.3 million in marketable securities and \$6.4 million in investments. This was slightly offset by a decrease in accounts receivable of \$1.8 million as the receivable from Spider at the end of fiscal year 2020 was paid in fiscal year 2021.

The \$0.58 million increase in capital assets not being depreciated is composed of a \$0.64 million increase in The Citadel capital assets and a \$0.06 million decrease in Trust capital assets.

Citadel capital assets (net of depreciation) increased by \$8.4 million. Equipment and vehicles totaling approximately \$0.7 million were purchased and capitalized in 2021. The following construction projects were completed and capitalized for a total cost of \$9.6 million during 2021: Boat Center Redevelopment totaling \$7.9 million and Supplemental Housing totaling \$1.7 million. Several projects are in process and comprise the \$4.6 million remaining in construction in process: New Capers Hall, Byrd Hall Renovation and Daniel Library HVAC Replacement.

Depreciation expense increased \$0.4 million.

The \$25.8 million increase in other assets is composed of a \$0.3 million decrease in The Citadel other assets and a \$26.1 million increase in Trust other assets.

The Citadel other assets remained materially the same from the prior fiscal year.

The increase in Trust other assets is primarily attributable to a \$22.1 million increase in the investments balance due to above average returns on the Spider portfolio during fiscal year 2021.

### Deferred Outflows of Resources - Overall Increase of \$15.1 million

In accordance with GASB Statement Nos. 68 and 75, The Citadel increased deferred outflows of resources related to the net pension liability by \$4.7 million and increased deferred outflows of resources related to the net OPEB liability by \$10.4 million in fiscal year 2021.

### Total Liabilities - Overall Increase of \$53.2 million

The \$0.3 million decrease in The Citadel current liabilities is primarily attributable to \$1.0 million decrease in accrued payroll and related liabilities, \$0.7 million decrease in deposits, and \$0.5 million decrease in accounts payable which was offset by the increases of \$0.4 million in accrued compensated absences and related liabilities and \$1.1 million in bonds payable.

Trust current liabilities remained relatively unchanged, increasing by less than \$0.1 million.

# The Military College of South Carolina Management's Discussion and Analysis (Unaudited) June 30, 2021

## Total Liabilities - Overall Increase of \$53.2 million, Continued

The \$53.5 million increase in noncurrent liabilities is composed of a \$58.5 million increase in The Citadel noncurrent liabilities and a \$5.0 million decrease in Trust noncurrent liabilities.

The Citadel increase in noncurrent liabilities is primarily due to GASB Statement No. 75, which resulted in a \$13.7 million increase in the net OPEB liability at June 30, 2021. Additionally, the annual GASB Statement No. 68 adjustment resulted in a \$8.6 million increase in the net pension liability as of June 30, 2021. Further, there was a \$36.1 million increase in bonds payable due to the issuance of new bonds during fiscal year 2021, slightly offset by ongoing scheduled payments.

Trust noncurrent liabilities decreased by \$5.0 million due to Funds Held for Others, in correlation with the investment returns earned by the CAA investments within the Trust's unitized investment pool, being disclosed in their own fiduciary financial statements this fiscal year as a result of the adoption of GASB Statement No. 84.

### Deferred Inflows of Resources - Overall Increase of \$1.5 million

In accordance with GASB Statement No. 68, The Citadel increased deferred inflows of resources related to net pension expense by \$1.2 million in fiscal year 2021. In accordance with GASB Statement No. 75, The Citadel increased deferred inflows of resources related to net OPEB expense by \$0.3 million in fiscal year 2021.

### Net Position - Overall Increase of \$50.4 million

The net position increased primarily because the scholarships balances increased by \$38.3 million.

Restricted – Nonexpendable assets increased by \$24.7 million. This increase in Trust nonexpendable assets is due to a 43.60% rate of return in the Richmond Fund and a 20.89% rate of return in Morgan Stanley.

Restricted – Expendable assets increased by \$19.8 million. The Citadel restricted expendable assets increased by \$9.5 million. Net assets restricted for scholarships and other purposes increased by \$6.9 million. The Citadel restricted for expendable capital projects increased \$1.5 million as The Citadel increased the amounts held for specific capital projects. In addition, expendable net assets restricted for debt service remained consistent with fiscal year 2020.

Trust expendable assets increased by \$10.3 million, primarily due to the 43.60% rate of return for The Richmond Fund and 20.89% for Morgan Stanley.

Unrestricted net position decreased by \$4.2 million. A \$7.7 million decrease in The Citadel unrestricted net deficit is primarily due to the College's recognition of its proportionate share of the net pension liability. This was offset by a \$3.5 million increase in The Trust unrestricted net position.

The \$3.5 million increase in Trust unrestricted net position is primarily due to increase in investment balances.

### Statement of Revenues, Expenses, and Changes in Net Position

The Statement of Revenues, Expenses, and Changes in Net Position presents the revenues earned and expenses incurred during the year. Activities are reported as either operating or nonoperating. A public college's dependency on state aid and gifts will result in operating deficits. GASB requires state appropriations and gifts to be classified as nonoperating revenues. The utilization of long-lived assets, referred to as capital assets, is reflected in the financial statements as depreciation, which amortizes the cost of an asset over its expected useful life.

# The Military College of South Carolina Management's Discussion and Analysis (Unaudited) June 30, 2021

## Statement of Revenues, Expenses, and Changes in Net Position, Continued

Changes in total net position, as presented on the Statement of Net Position, are based on the activity presented in the Statement of Revenues, Expenses, and Changes in Net Position. The purpose of the statement is to present the revenues received by the College, both operating and nonoperating, and the expenses paid by the College, operating and nonoperating and any other revenues, expenses, gains, and losses received or spent by the College.

Generally speaking, operating revenues are received for providing goods and services to the various customers and constituencies of the College. Operating expenses are those expenses paid to acquire or produce the goods and services provided in return for the operating revenues, and to carry out the mission of the College. Nonoperating revenues are revenues received for which goods and services are not provided. State capital appropriations and capital grants and gifts are considered neither operating nor nonoperating revenues and are reported after "Income before other revenues, expenses, gains or losses".

Revenues:	2021 2020		Increase/ (Decrease)	Percent Change		
Student tuition and fees, net	\$ 47.814	\$ 50.059	\$ (2,245)	(4.5)		
Sales and services	34,777	38,278	(3,502)	(9.1%		
Grants and contracts	8,162	7,007	1,155	16.5		
Investment income (loss)	40,433	(2,511)	42,944	1,710.3		
Other operating revenues	6,515	8,128	(1,614)	(19.9%		
Total Operating Revenues	137,700	100,962	36,738	36.4		
State appropriations	12,779	12,848	(69)	(0.5%		
Grants	22,497	14,755	7,742	52.5		
Gifts	4,243	3,735	508	13.6		
Investment income	1,189	69	1,120	1,627.39		
Other nonoperating revenues	505	878	(373)	(42.5%		
Total Nonoperating Revenues	41,213	32,285	8,928	27.7		
Total Revenues	178,913	133,247	45,666	34.3		
Expenses:		<del></del>				
Compensation and employee benefits	81,785	81,021	764	0.9		
Services and supplies	33,174	39,156	(5,982)	(15.39		
Utilities	3,601	3,336	264	7.9		
Depreciation	5,252	4,897	355	7.3		
Scholarships and fellowships	4,751	7,133	(2,382)	(33.49		
Total operating expenses	128,563	135,543	(6,980)	(5.19		
Interest expense on capital asset-related debt	1,633	732	901	123.0		
Total Nonoperating Expenses	1,633	732	901	123.0		
Total Expenses	130,196	136,275	(6,079)	(4.5		
Income (loss) before capital contributions, additions to permanent endowments and transfers		(3,028)		4 709 0		
Capital Contributions, Additions to Permanent Endowments, and Transfers:	48,717_	(3,026)	51,745	1,708.9		
Capital grants and appropriations	983	2.565	(1,582)	(61.79		
Permanent endowment additions	749	1,075	(326)	(30.49		
Total capital contributions, additions to	149	1,073	(320)	(30.4)		
permanent endowments and transfers	1.732	3.640	(1,908)	(52.49		
Change in Net Position	50,449	612	49,837	8,143.3		
Net Position, Beginning	106,832	106,220	612	0.6		
Net Position, Ending	\$ 157,281	\$ 106,832	\$ 50,449	47.2		

# The Military College of South Carolina Management's Discussion and Analysis (Unaudited) June 30, 2021

## Statement of Revenues, Expenses, and Changes in Net Position, Continued

### Total Revenues – overall increase of \$45.7 million

Operating revenues increased by \$36.7 million. The Citadel operating revenues decreased by \$5.6 million and Citadel Trust operating revenues increased by \$42.3 million.

Citadel tuition and fees decreased by \$2.2 million in 2021.

Sales and services revenue decreased by \$3.5 million in 2021. This decrease is composed of a \$0.1 million decrease in auxiliary revenue pledged for revenue bonds and a \$3.4 million decrease in auxiliary revenue not pledged for revenue bonds.

Pledged revenues from auxiliary fee-based and profit-based revenue increased by \$0.8 million over last year primarily due to campus reopening in Fall 2020 for the full academic year. Event management did see a reduction in revenue as campus events were cancelled per the order of the Governor of South Carolina. As of July 1, 2017, The Citadel changed food service providers. Following several decades with Aramark, The Citadel started a partnership with Sodexo. New services and a Chick-fil-A were part of the agreement and The Citadel recognized larger revenues and profit sharing as a result in the new contract. In addition, the agreement with Sodexo includes a new campus Starbucks that opened in September 2019. Revenues for Sodexo fee-based sources increased \$1.5 million. Increases recognized in the cadet store of \$0.3 million were offset by a decrease in Sodexo profit-based and vending of \$0.1 million. Sales and services in athletics decreased \$0.2 million. Revenues from the athletic facility fee remained consistent with the prior year.

Athletics sales revenue, the only auxiliary revenues not pledged for revenue bonds, did not materially change from fiscal year 2020 to fiscal year 2021.

Operating grant revenue increased by \$1.2 million. Federal operating grants increased by \$1.0 million and state operating grants increased \$0.2 million.

Other operating revenues decreased by approximately \$0.1 million. This decrease is related to other fees charged by The Citadel for services provided.

The \$42.3 million increase in Trust operating revenues is solely attributable to an increase of \$42.9 million in investment returns within the Trust's unitized investment pool due to a higher than average returns from the Richmond Fund of 43.60% and Morgan Stanley of 20.89%.

Nonoperating revenues increased by \$9.0 million. This increase is composed of an \$9.7 million increase in The Citadel nonoperating revenues and a \$0.7 million decrease in Citadel Trust nonoperating revenue.

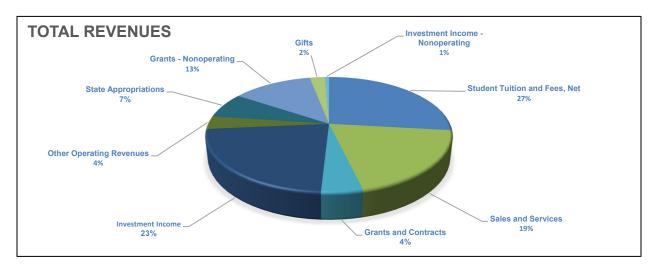
The major components of The Citadel increase in nonoperating revenues were increases of \$1.1 million in investment income and \$7.7 million in grants, offset by a decrease of \$0.3 million in other nonoperating revenues.

Total state appropriations, which include other items such as state health insurance allocations, remained consistent at \$12.8 million in 2021 and 2020. Total state appropriations peaked in fiscal year 2008 at \$16.9 million, and have declined 24.4% since that timeframe. Investment income increased by \$1.1 million as a result of an increase in investment returns for state invested funds.

The \$0.7 million decrease in Trust nonoperating revenue is primarily attributable to a \$0.3 million decrease in gifts.

# The Military College of South Carolina Management's Discussion and Analysis (Unaudited) June 30, 2021

## Statement of Revenues, Expenses, and Changes in Net Position, Continued

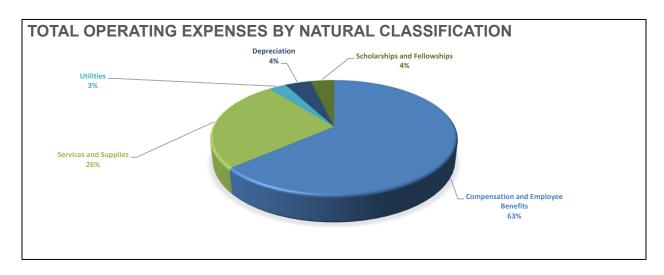


### Total Expenses – overall decrease of \$6.1 million

Operating expenses decreased by \$7.0 million. This is mainly driven by decreases of \$6.0 million in services and supplies and \$2.4 million in scholarships and fellowships. These decreases were slightly offset by increases of \$0.8 million in compensation and benefits, \$0.3 million in utilities and \$0.4 million in depreciation.

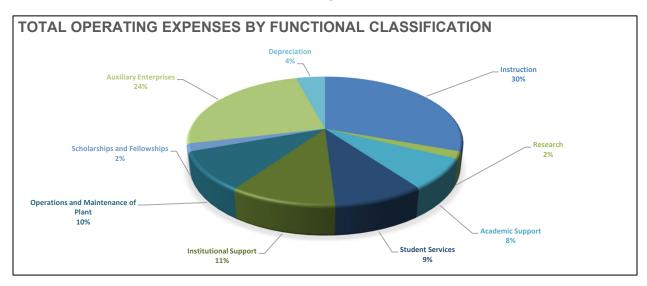
Scholarship expenses decreased by \$2.4 million. Scholarship expense is the portion of total scholarships that is refunded to students. The remaining scholarship amount is netted against tuition and fee revenue as a scholarship allowance. Total scholarships increased by \$0.6 million and the scholarship allowance decreased by \$3.0 million.

Nonoperating expenses increased by \$0.9 million due to an increase of \$0.9 million in interest expense. As previously noted, the College issued new state institutional bonds in January 2021. The College also continues to make regularly scheduled payment on outstanding debt, thereby reducing the principal balance. See Note 8 for additional information.



# The Military College of South Carolina Management's Discussion and Analysis (Unaudited) June 30, 2021

## Statement of Revenues, Expenses, and Changes in Net Position, Continued



## Capital Contributions, Additions to Permanent Endowments, and Transfers – overall decrease of \$1.9 million

Citadel capital grants and appropriations and transfers from the Trust decreased by \$1.6 million. State one-time capital appropriations decreased by an insignificant amount.

Permanent endowment additions decreased by approximately \$0.3 million.

## **Statement of Cash Flows**

The final statement presented is the Statement of Cash Flows. The Statement of Cash Flows presents detailed information about the cash activity of the College during the year. The statement is divided into five parts. The first part deals with operating cash flows and shows the net cash from the operating activities of the institution. The second section reflects cash flows from noncapital financing activities. This section reflects the cash received and spent for nonoperating, non-investing, and noncapital financing purposes. The third section deals with cash flows from capital and related financing activities. This section deals with the cash used for the acquisition and construction of capital and related items. The fourth section reflects the cash flows from investing activities and shows the purchases, proceeds, and interest received from investing activities. The fifth section reconciles the net cash from the operating income or loss reflected on the Statement of Revenues, Expenses, and Changes in Net Position.

## The Military College of South Carolina Management's Discussion and Analysis (Unaudited) June 30, 2021

## **Capital Assets and Debt Administration**

Capital assets, net of accumulated depreciation, at June 30, 2021 and 2020 were as follows:

	2021		 2020		ncrease/ Decrease)	Percent Change
Capital Assets:						
Land	\$	4,795,491	\$ 4,903,347	\$	(107,856)	(2.2%)
Construction in progress		4,677,505	4,034,084		643,421	15.9%
Fine arts		368,801	368,801		-	0.0%
Land improvements		2,128,310	2,420,228		(291,918)	(12.1%)
Buildings and improvements		115,689,739	106,981,167		8,708,572	` 8.1%
Equipment		2,202,854	2,013,267		189,587	9.4%
Vehicles		224,368	189,911		34,457	18.1%
Intangibles		3,999,231	 4,271,316		(272,085)	(6.4%)
Total	\$	134,086,299	\$ 125,182,121	\$	8,904,178	7.1%

The following construction projects were completed and capitalized for a total cost of \$9.6 million during 2021, including: Boat Center Redevelopment totaling \$7.9 million and Supplemental Housing totaling \$1.7 million. Several projects are in process and comprise the \$4.6 million remaining in The Citadel construction in progress: New Capers Hall, Byrd Hall Renovation and Daniel Library HVAC Replacement.

There was no change in Trust capital assets.

The Citadel capitalized \$0.7 million of new equipment and vehicles net of disposals in 2021 and recognized depreciation expense of approximately \$5.2 million.

Net investment in capital assets, increased by \$8.8 million due to a small increase in capital assets, net of depreciation, and a reduction in capital debt. The Citadel capital assets, net of depreciation, increased by \$8.4 million, while Trust capital assets remained the same.

### COVID-19

The Citadel has not been immune to the impact of the COVID-19 pandemic. During fiscal year 2021, various events were cancelled or rescheduled to later dates due to the evolving nature of the COVID-19 pandemic which led to decreased revenues. The Citadel did receive \$3.7 million from the Higher Education Relief Fund II (HEERF II) which was authorized under the Coronavirus Response and Relief Supplemental Appropriations Act (CRRSAA) of 2021. The student aid portion of the funds totaled \$1.2 million and the institutional portion of the funds totaled \$2.5 million. The funds were included in nonoperating federal grants revenue. The student aid portion of the funds were distributed directly to students as emergency financial aid grants as required under the federal program and the institutional portion of the funds were used for COVID-19 related expenses and recovery of lost revenue due to COVID-19. The Citadel received \$6.8 million from the SC Accelerate program from the State of South Carolina as direct reimbursement of COVID-19 related expenses during fiscal year 2021.

## **Economic Outlook**

The economic position of The Citadel is closely tied to that of the State of South Carolina and the City of Charleston. Despite the impacts of the COVID-19 pandemic, the South Carolina economy continued to show strength in 2021, with the City of Charleston and the coastal regions leading that growth. Charleston has recently been dubbed the Silicon Harbor as it is becoming one of the new start-up technology hubs of the country. Charleston has attracted many fortune 500 businesses including Boeing and Volvo to the area and, from a tourism standpoint, the City of Charleston was recently ranked the No. 1 city in the nation by Travel and Leisure magazine.

# The Military College of South Carolina Management's Discussion and Analysis (Unaudited) June 30, 2021

## **Economic Outlook, Continued**

In September 2021, U.S. News & World Report named The Citadel the No. 1 public institution offering up to a Master's degree in the South for the eleventh consecutive year and ranked The Citadel the No. 2 higher education institution (private and public) in the South. The Citadel was also ranked No. 1 for the best colleges for veterans in the South. The Citadel's School of Engineering was also ranked No. 17 for best undergraduate engineering programs in the nation and is included in the top fifteen for Most Innovative Schools in the South.

As the College continues to pay down long-term debt, its financial position should continue to strengthen over the upcoming years. The College obtained funding for a future Capers Hall and is working diligently to fund on campus maintenance needs. The College has completed construction on Bastin Hall, a facility owned by The Citadel Real Estate Foundation, which houses the School of Business. Donor support for this project as well as other upcoming projects continues to be promising.

The Citadel's Base State appropriations remained the same at \$12.8 million in 2021 and 2020.

The COVID-19 pandemic has had a significant impact on the worldwide economy. The economies of the State of South Carolina and the City of Charleston have also been impacted. The General Assembly of South Carolina along with The Citadel Board of Visitors and senior leadership of The Citadel continue to monitor the economic health of the state and institution. If any adjustments need to be made to The Citadel operating budget as a result in lower revenues from the state, the College is prepared to make adjustments to the fiscal year 2022 budget spend.

The outlook for The Citadel Trust is closely aligned with the outlook for the economy as a whole and with the financial markets. The Trust benefited from positive investment results in fiscal year 2021. The Richmond Fund saw a return of 43.60% in fiscal year 2021. The Morgan Stanley portfolio saw a return of 20.89% in fiscal year 2021. The Trust maintains a diversified investment portfolio in an effort to position itself as favorably as possible in the current volatile marketplace. The overall goal of the Richmond Fund is preservation of capital, and the expectation is that this investment will protect The Trust during market downturns benefiting from investment gains during market rallies. The Directors are closely monitoring The Trust's current scholarship spending policy of 4.8% of the five-year rolling average of endowment market values, and are prepared to make changes as needed if the outlook for long-term market returns trends in a manner where it cannot fulfill The Trust's spending rate. Although the market continues to net positive returns, the impact on charitable contributions remains uncertain, particularly due to the impact it may have on taxpayers as a result of the Tax Cuts and Jobs Act. The Citadel hopes to maintain a high level of incoming donations through its work on the upcoming capital campaign for the Mighty Citadel 2026 Strategic Plan.

The Citadel currently is involved in a number of significant legal proceedings. Please see Note 21 for a complete discussion of current litigation.

## **More Information**

This financial report is designed to provide a general overview of The Citadel's finances and demonstrate The Citadel's accountability for the money it receives. Any questions about this report or requests for information may be addressed to the Associate Vice President for Finance, The Citadel, 171 Moultrie Street, Charleston, South Carolina 29409.

## The Military College of South Carolina Statement of Net Position June 30, 2021

	The Citadel	The Citadel Trust	Total
ASSETS			
Current Assets			
Unrestricted			
Cash and Cash Equivalents	\$ 56,888,782	\$ 14,656	\$ 56,903,438
Marketable Securities (at fair value)	-	39,361	39,361
Investment in Limited Partnership (at fair value)	-	5,835,946	5,835,946
Accounts Receivable, Net	13,830,351	6,070	13,836,421
Contributions Receivable, Net	-	3,850	3,850
Inventories	1,763,524	-	1,763,524
Prepaid Expenses	827,771	-	827,771
Restricted			
Cash and Cash Equivalents	63,597,378	38,936	63,636,314
Marketable Securities (at fair value)	-	1,092,909	1,092,909
Investment in Limited Partnership (at fair value)	-	14,515,339	14,515,339
Accounts Receivable, Net	-	70,097	70,097
Contributions Receivable, Net	122,007	16,416	138,423
Due from Other Funds		2,447,425	2,447,425
Total Current Assets	137,029,813	24,081,005	161,110,818
Noncurrent Assets			
Unrestricted			
Cash and Cash Equivalents	-	16,653	16,653
Marketable Securities (at fair value)	-	44,721	44,721
Investment in Limited Partnership (at fair value)	-	6,630,804	6,630,804
Contributions Receivable, Net	-	7,737	7,737
Cash Surrender Value of Life Insurance	-	12,517	12,517
Capital Assets Not Being Depreciated	7,691,846	2,149,951	9,841,797
Capital Assets, Net of Accumulated Depreciation	124,214,244	30,258	124,244,502
Restricted			
Cash and Cash Equivalents	-	2,037,442	2,037,442
Marketable Securities (at fair value)	-	2,649,318	2,649,318
Investment in Limited Partnership (at fair value)	-	94,609,868	94,609,868
Contributions Receivable, Net	164,093	136,122	300,215
Student Loans Receivable, Net	3,379	-	3,379
Cash Surrender Value of Life Insurance		85,356	85,356
Total Noncurrent Assets	132,073,562	108,410,747	240,484,309
Total Assets	\$ 269,103,375	\$ 132,491,752	\$ 401,595,127
DEFERRED OUTFLOWS OF RESOURCES			
Amounts Related to Net OPEB Liability	\$ 21,857,243	\$ -	\$ 21,857,243
Amounts Related to Net Pension Liability	13,866,876	<u> </u>	13,866,876
Total Deferred Outflows of Resources	\$ 35,724,119	\$ -	\$ 35,724,119

## The Military College of South Carolina Statement of Net Position June 30, 2021

		The		The					
		Citadel	<u> </u>	itadel Trust		Total			
LIABILITIES									
Current Liabilities									
Accounts Payable	\$	3,872,461	\$	150,490	\$	4,022,951			
Retainages Payable		242,957		-		242,957			
Accrued Payroll and Related Liabilities		2,884,177		1,399		2,885,576			
Accrued Compensated Absences and Related Liabilities		1,743,871		1,936		1,745,807			
Accrued Interest Payable		563,668		-		563,668			
Unearned Revenues		3,680,371		-		3,680,371			
Bonds Payable		2,512,315		-		2,512,315			
Leases Payable		64,620		-		64,620			
Deposits		4,022,073				4,022,073			
Total Current Liabilities		19,586,513		153,825		19,740,338			
Noncurrent Liabilities									
Accrued Compensated Absences and Related Liabilities		1,324,640		-		1,324,640			
Unearned Revenues		60,000		-		60,000			
Bonds Payable		51,605,595		-		51,605,595			
Leases Payable		84,445		-		84,445			
Deposits		236,264		-		236,264			
Net OPEB Liability		97,823,346		-		97,823,346			
Net Pension Liability		98,877,173		-		98,877,173			
Funds Held for Others		-		1,862		1,862			
Total Noncurrent Liabilities	-	250,011,463		1,862		250,013,325			
Total Liabilities		269,597,976	\$	155,687	\$	269,753,663			
DEFERRED INFLOWS OF RESOURCES									
	\$	0 270 606	\$		\$	0 270 606			
Amounts Related to Net OPEB Liability	Ş	8,278,606	Ş	-	Ş	8,278,606			
Amounts Related to Net Pension Liability	<u> </u>	2,005,879	_		_	2,005,879			
Total Deferred Inflows of Resources	\$	10,284,485	\$	<u>-</u>	\$	10,284,485			
NET POSITION									
Net Investment in Capital Assets	\$	116,287,025	\$	2,180,209	\$	118,467,234			
Restricted for Nonexpendable:									
Scholarships		-		67,621,505		67,621,505			
Other		-		9,189,909		9,189,909			
Restricted for Expendable:									
Scholarships, Research, Instruction and Other		12,777,289		36,850,626		49,627,915			
Loans		5,461		1,871,124		1,876,585			
Capital Projects		14,127,588		304,493		14,432,081			
Debt Service		1,399,084		-		1,399,084			
Unrestricted	(	119,651,414)		14,318,199		(105,333,215)			
Total Net Position	\$	24,945,033	\$	132,336,065	\$	157,281,098			

# The Military College of South Carolina Statement of Revenues, Expenses, and Changes in Net Position For the Year Ended June 30, 2021

	The Citadel			The itadel Trust		Total
REVENUES						
Operating Revenues						
Student Tuition and Fees (Net of Scholarship Allowance of \$15,473,018)	\$	47,814,397	\$	-	\$	47,814,397
Federal Grants and Contracts	•	2,978,103	•	-	·	2,978,103
State Grants and Contracts		5,183,543		-		5,183,543
Sales and Services of Educational and Other Activities		160,610		-		160,610
Sales and Services of Auxiliary Enterprises - Pledged						
(Net of Scholarship Allowance of \$6,413,523)		25,528,539		-		25,528,539
Sales and Services of Auxiliary Enterprises - Not Pledged		9,087,407		-		9,087,407
Other Fees		5,268,350		-		5,268,350
Investment Income (Net of Investment Expense of \$1,348,312)		-		40,432,834		40,432,834
Endowment Income		-		615,464		615,464
Other Operating Revenues		630,702		-		630,702
Total Operating Revenues	\$	96,651,651	\$	41,048,298	\$	137,699,949
EXPENSES						
Operating Expenses						
Compensation and Employee Benefits	\$	81,757,217	\$	27,873	\$	81,785,090
Services and Supplies	,	33,093,827	•	79,823	,	33,173,650
Utilities		3,600,552		-		3,600,552
Depreciation		5,252,479		-		5,252,479
Scholarships and Fellowships		4,751,401		-		4,751,401
Total Operating Expenses	\$	128,455,476	\$	107,696	\$	128,563,172
Operating Loss	\$	(31,803,825)	\$	40,940,602	\$	9,136,777
NONOPERATING REVENUES (EXPENSES)						
State Appropriations	\$	12,778,853	\$	_	\$	12,778,853
Federal Grants and Contracts	Ψ.	13,695,415	Ψ.	_	*	13,695,415
Nongovernmental Grants		8,601,957		199,375		8,801,332
Gifts		1,632,501		2,610,972		4,243,473
Investment Income		1,189,162		-		1,189,162
Interest on Capital Asset-Related Debt		(1,633,008)		-		(1,633,008)
Gain on Disposal of Capital Assets		40,682		-		40,682
Other Nonoperating Revenues		445,044		19,677		464,721
Net Nonoperating Revenues	\$	36,750,606	\$	2,830,024	\$	39,580,630
Income (Loss) Before Other Revenues,						
Expenses, Gains or Losses	\$	4,946,781	\$	43,770,626	\$	48,717,407
Capital Grants and Gifts, Net of Adjustments		983,487		_		983,487
Additions to Permanent Endowments		-		748,548		748,548
Transfers From (To) Component Unit		6,200,931		(6,200,931)		-,
Total Other Revenues and Transfers	\$	7,184,418	\$	(5,452,383)	\$	1,732,035
Increase (Decrease) in Net Position	\$	12,131,199	\$	38,318,243	\$	50,449,442
NET POSITION						
Net Position - Beginning of Year	ć	12,813,834	\$	04 017 022	\$	106 831 656
Net Position - Beginning of Year  Net Position - End of Year	<u>ې</u>	24,945,033	\$ \$	94,017,822 <b>132,336,065</b>	\$	106,831,656 <b>157,281,098</b>
NET FOSITION - END OF TEAT	<u> </u>	24,343,033	<u>ې</u>	132,330,003	Þ	137,201,036

## The Military College of South Carolina Statement of Cash Flows For the Year Ended June 30, 2021

	The	The	
CACLUELONIC EDOM ODEDATING ACTIVITIES	Citadel	Citadel Trust	Total
CASH FLOWS FROM OPERATING ACTIVITIES Student tuition and fees	\$ 52,605,539	\$ -	\$ 52,605,539
Grants and contracts	1,702,645	- -	1,702,645
Sales and services of educational and other activities	3,992,985	-	3,992,985
Sales and services of educational and other activities  Sales and services of auxiliary enterprises	37,725,206		37,725,206
Other operating receipts	630,702	_	630,702
Payments to employees for salaries and benefits	(74,366,892)	(27,873)	(74,394,765)
Payments to suppliers	(31,698,419)	(79,823)	(31,778,242)
Payments for utilities	(3,625,644)	(.5,525)	(3,625,644)
Payments to students for scholarships and fellowships	(4,751,401)	_	(4,751,401)
Loans issued to students	(722,830)	-	(722,830)
Collection of loans to students	724,951	-	724,951
Funds held for others	(1,177,582)	-	(1,177,582)
Net cash from operating activities	(18,960,740)	(107,696)	(19,068,436)
CASH FLOWS FROM NONCAPITAL FINANCING ACTIVITIES			
State appropriations	12,778,853	-	12,778,853
Gifts and grants for other than capital purposes	24,275,664	4,393,634	28,669,298
Other nonoperating revenues/expenses	445,044	(2,304,789)	(1,859,745)
Transfers from (to) component unit	6,200,931	(6,200,931)	-
Net cash from noncapital financing activities	43,700,492	(4,112,086)	39,588,406
CASH FLOWS FROM CAPITAL AND RELATED FINANCING ACTIVITIES			
Capital grants and gifts received	1,004,146	-	1,004,146
Purchases of capital assets	(14,112,795)	77,598	(14,035,197)
Proceeds from debt issuance	38,647,910		38,647,910
Principal paid on capital debt and leases, net of discount	(1,390,000)	-	(1,390,000)
Interest paid on capital related debt	(1,165,481)		(1,165,481)
Net cash from capital and related financing activities	22,983,780	77,598	23,061,378
CASH FLOWS FROM INVESTING ACTIVITIES			
Interest and dividends on investments	1,189,162	37,188,156	38,377,318
Purchase of investments, net of sales		(31,928,050)	(31,928,050)
Net cash from investing activities	1,189,162	5,260,106	6,449,268
Net change in cash	48,912,694	1,117,922	50,030,616
Cash and cash equivalents - beginning of year	71,573,466	989,765	72,563,231
Cash and cash equivalents - end of year	\$ 120,486,160	\$ 2,107,687	\$ 122,593,847
		·	

## The Military College of South Carolina Statement of Cash Flows (Continued) For the Year Ended June 30, 2021

	 The Citadel	<u>c</u>	The itadel Trust	 Total
Reconciliation of net operating revenues (expense) to net cash from				
operating activities:				
Operating (loss) revenue	\$ (31,803,825)	\$	40,940,602	\$ 9,136,777
Adjustments to reconcile operating loss to net cash from operating activities				
Depreciation expense	5,252,479		-	5,252,479
Pension expense	5,077,353		-	5,077,353
OPEB expense	3,672,045		-	3,672,045
Interest and dividends on investments	-		(615,464)	(615,464)
Realized and unrealized gains on investments	-		(40,432,834)	(40,432,834)
Funds held for others	(1,177,582)		-	(1,177,582)
Changes in assets and liabilities:				
Accounts receivable, net	509,115		-	509,115
Inventories	410,032		-	410,032
Student loans receivable, net	2,121		-	2,121
Prepaid expenses	(14,541)		-	(14,541)
Accounts payable and accrued expenses	(130,194)		-	(130,194)
Accrued salaries and related expenses	145,352		-	145,352
Accrued compensated absences and related liabilities	(399,406)		-	(399,406)
Unearned revenue	229,288		-	229,288
Student and other deposits	(732,977)		-	(732,977)
Net cash from operating activities	\$ (18,960,740)	\$	(107,696)	\$ (19,068,436)
Reconciliation of Cash and Cash Equivalent Balances				
Current assets				
Cash and cash equivalents	\$ 56,888,782	\$	14,656	\$ 56,903,438
Restricted cash and cash equivalents	63,597,378		38,936	63,636,314
Noncurrent assets				
Cash and cash equivalents	-		16,653	16,653
Restricted cash and cash equivalents	-		2,037,442	2,037,442
Total cash and cash equivalents	\$ 120,486,160	\$	2,107,687	\$ 122,593,847

# The Military College of South Carolina Statement of Fiduciary Net Position June 30, 2021

	•	Custodial Funds
ASSETS		
Investment in Limited Partnership (at fair value)		7,429,000
Total assets	\$	7,429,000
LIABILITIES AND NET ASSETS  Net Position  Restricted for other organization  Total liabilities and net position	\$	7,429,000 7,429,000

# The Military College of South Carolina Statement of Changes in Fiduciary Net Position For the Year Ended June 30, 2021

	Custodial Funds				
Additions					
Investment return, net	\$	2,422,199			
Total additions		2,422,199			
Increase in net position		2,422,199			
Net Position					
Net position, beginning of year		5,006,801			
Net position, end of year	\$	7,429,000			

## The Military College of South Carolina Non-Governmental Discretely Presented Component Units Statements of Financial Position

		The Citadel Foundation ember 31, 2020	Briga	The Citadel dier Foundation ember 31, 2020	The Citadel Real Estate Foundation December 31, 2020		
ASSETS							
Cash and cash equivalents	\$	13,838,312	\$	-	\$	118,079	
Unconditional promises to give receivable, net		17,591,411		-		-	
Pledges receivable, net		-		1,806,378		-	
Prepaid expenses		205,623		3,624		-	
Long-term investments (at fair value)		233,809,723		26,348,041		-	
Investments related to split-interest agreements (at fair value)		4,267,275		-		-	
Other investments		16,752		-		-	
Due from related parties		3,627,944		-		-	
Other receivables		78,200		-		-	
Cash value of life insurance policies		784,020		372,351		-	
Property and equipment, net		45,684		· -		-	
Construction in progress		· -		_		22,922,415	
Non-depreciable property		_		_		680,000	
Other property held for sale, net		764,500		_		-	
Land, improvements, and other assets held for investment		696,360		_		_	
Total assets	\$	275,725,804	\$	28,530,394	\$	23,720,494	
LIABILITIES AND NET ASSETS Liabilities							
Accounts payable and accrued expenses	\$	3,024,660	\$	57,924	\$	162,445	
Net grants payable to The Citadel	*	5,955,992	Ψ.	57,52.	Ψ	102,	
Due to related parties		5,555,552		439,009		1,357,031	
Bonds payable		_		-33,003		9,562,320	
Notes payable		2,039,181		_		3,302,320	
Note payable due to related party		2,033,101		_		2,000,000	
Retainage payable		_		_		729,824	
Annuities and life income funds payable		1,946,870		_		723,024	
Charitable gift annuities		1,303,096		40,715		_	
Total liabilities		14,269,799		537,648		13,811,620	
Net Assets							
Without donor restrictions		86,374,728		127,723		(980,151)	
With donor restrictions  With donor restrictions		175,081,277		27,865,023		10,889,025	
Total net assets		261,456,005		27,992,746		9,908,874	
Total liabilities and net assets	\$	275,725,804	\$	28,530,394	\$	23,720,494	
	<u> </u>	2.3,.23,304		20,000,004		23,, 23, 434	

## The Military College of South Carolina Non-Governmental Discretely Presented Component Units Statements of Activities

		The Citadel Foundation For the Year Ended December 31, 2020		The Citadel Brigadier Foundation For the Year Ended December 31, 2020	The Citadel Real Estate Foundation For the Year Ended December 31, 2020
REVENUES, GAINS, AND OTHER SUPPORT					
Without donor restrictions		202.202		4 4 6 4 4 7 4	•
Contributions	\$	880,098	\$	1,161,171	\$ -
In-kind contributions		-		720,313	-
Special events		106.640		33,547	-
Investment return, net		186,648		57,815	140.977
Donated services		11.026		6 002	140,877
Other income		11,926		6,882	1,522
Net unrealized and realized gain on investment in The		17.022.044			
Richmond Fund, LP		17,033,044		-	-
Loss on sale of property and equipment, property held for		(420,002)			
sale, and income producing property		(430,083)		-	205.640
Property commission management		-		-	395,640
Rental income		119,547		-	-
Changes in value of split interest agreements		(143,010)		445	-
Net assets released from restrictions		14,136,204		1,356,926	-
Transfers of net assets		(525,600)		(29,828)	
Total without donor restrictions		31,268,774	_	3,307,271	538,039
With donor restrictions					
Contributions		13,277,976		1,939,841	1,176,910
Investment income, net		-		3,043,841	
Net unrealized and realized gain on investment in The					
Richmond Fund, LP		22,074,145		-	-
Loss on sale of property and equipment, property held for					
sale, and income producing property		(19,257)		(58,219)	-
Bad debt and change in allowance on promises to give		152,754		(446,344)	-
Changes in value of split interest agreements		693,592		(2,750)	-
Other income		33,383		-	-
Net assets released from restrictions		(14,136,204)		(1,356,926)	-
Transfers of net assets		525,600		29,828	
Total with donor restrictions		22,601,989		3,149,271	1,176,910
Total revenue, gains and other support		53,870,763		6,456,542	1,714,949
EXPENSES					
Without donor restrictions					
Foundation grants for The Citadel		11,863,300		-	-
Other gift grants to The Citadel		4,212,829		-	-
Foundation grants for TCREF		1,176,910		-	-
Program		596,276		2,950,307	128,849
General and administrative		1,856,845		224,451	165,376
Fundraising		4,550,082		755,434	-
Income tax expense		2,566		-	-
Total without donor restrictions		24,258,808		3,930,192	294,225
Total expenses		24,258,808		3,930,192	294,225
CHANGE IN NET ASSETS					
Without donor restrictions		7,009,966		(622,921)	243,814
With donor restrictions		22,601,989		3,149,271	1,176,910
Total change in net assets		29,611,955	_	2,526,350	1,420,724
Net assets at beginning of the period:			_	_,,,	
Without donor restrictions		79,364,762		750,644	(1,223,965)
With donor restrictions		152,479,288		24,715,752	9,712,115
Total net assets at beginning of period		231,844,050	_	25,466,396	8,488,150
Net assets at end of the period:		,- : :,:550	_	==,:==,==	=,:==,250
Without donor restrictions		86,374,728		127,723	(980,151)
With donor restrictions		175,081,277		27,865,023	10,889,025
Total net assets at end of period	\$	261,456,005	\$	27,992,746	\$ 9,908,874
r r · · ·	÷	. , ,	÷	, ,	

## The Military College of South Carolina Notes to the Financial Statements June 30, 2021

### NOTE 1—SUMMARY OF SIGNIFICANT ACCOUNTING POLICIES

**Nature of Organization**: The Citadel ("The Citadel" or the "College") is a state-assisted, co-educational institution of higher education. The College is granted an annual appropriation for operating purposes as authorized by the South Carolina General Assembly. The appropriation as enacted becomes the legal operating budget for the institution. The Appropriation Act authorizes expenditures from funds appropriated from the General Fund of the state and authorizes expenditures of total operating funds. The laws of the state and the policies and procedures specified by the state for state agencies and institutions are applicable to the activities of The Citadel. The Citadel was established as an institution of higher education by Section 59-101-10 of the Code of Laws of South Carolina. The Citadel is a nonmajor, discretely presented component unit of the state of South Carolina.

The Citadel is governed by the Board of Visitors ("BOV"), which has eleven members, seven members appointed by the General Assembly, three by The Citadel Alumni Association, and one by the Governor. The BOV administers, has jurisdiction over, and is responsible for the management of The Citadel.

**Reporting Entity**: The financial reporting entity, as defined by Governmental Accounting Standards Board ("GASB") Statement No. 14, *The Financial Reporting Entity*, and amended by GASB Statement No. 39, *Determining Whether Certain Organizations are Component Units*, and further amended by GASB Statement No. 61, *The Financial Reporting Entity: Omnibus*, consists of the primary government and its component units. Component units are legally separate organizations for which the primary government is financially accountable and other organizations for which the nature and significance of their relationships with the primary government are such that exclusion would cause the financial statements to be misleading or incomplete. Accordingly, the financial statements include the accounts of the College, as the primary government, and the accounts of the following entities as component units:

The Citadel Trust ("The Trust") was formed in 1991 as a non-profit eleemosynary corporation for the purpose of investing funds in order to provide scholarship and other financial assistance or support to The Citadel. The Trust is governed by a Board of Directors appointed by The Citadel BOV. In addition, Citadel employees and facilities are used for virtually all activities of The Trust. As such, the Trust has been reported as a blended component unit in the financial statements. The Trust is considered governmental in nature and, therefore, is subject to the governmental accounting model. Separate financial statements of The Trust can be requested from the College's controller at the following address: The Citadel, 171 Moultrie St., Charleston, South Carolina 29409.

The Citadel Foundation ("TCF") was established in 1961 as The Citadel Development Foundation, a separately chartered corporation. The Foundation's original goal was to support academic programs at The Citadel. In August 2000, The Citadel Development Foundation amended its charter to establish The Citadel Foundation as the College's official fundraising entity. TCF handles all gifts to the Foundation; gifts to restricted accounts, programs, and activities at the College; and gifts to The Trust, The Citadel Brigadier Foundation, and The Citadel Alumni Association for their specific activities and programs. TCF is governed by a board comprised of directors of the former Citadel Development Foundation, plus three other ex-officio members: the chairman of The Citadel BOV, the president of The Citadel, and a representative from The Citadel Brigadier Foundation. Although the College does not control the timing or amount of receipts from TCF, the majority of resources, or income thereon, that TCF holds and invests, is restricted to the activities of The Citadel by the donors. Because these restricted resources held by TCF can only be used by, or for the benefit of, the College, TCF is considered a discretely presented component unit of the College. TCF reports its financial results on a calendar-year basis. Copies of TCF's separately issued financial statements can be obtained by sending a request to the following address: The Citadel Foundation, 171 Moultrie St., Charleston, South Carolina 29409.

## The Military College of South Carolina Notes to the Financial Statements June 30, 2021

## NOTE 1—SUMMARY OF SIGNIFICANT ACCOUNTING POLICIES, Continued

The Citadel Brigadier Foundation ("TCBF") is a separately chartered corporation organized exclusively to receive and manage private funds for support of athletic programs at The Citadel. A board elected by members of TCBF governs the organization. The Citadel Athletic Director is an ex-officio member of the TCBF Board of Directors. Funds raised by TCBF are used to provide scholarships for varsity athletes at The Citadel. Although the College does not control the timing or amount of receipts from TCBF, the majority of resources, or income thereon, that TCBF holds and invests, is restricted to the activities of The Citadel by the donors. Because these restricted resources held by TCBF can only be used by, or for the benefit of, the College, TCBF is considered a discretely presented component unit of the College. TCBF reports its financial results on a calendar-year basis. Copies of TCBF's separately issued financial statements can be obtained by sending a request to the following address: The Citadel Brigadier Foundation, 171 Moultrie St., Charleston, South Carolina 29409.

The Citadel Real Estate Foundation ("TCREF") was formed and created in January 2016 and is a separately chartered corporation. TCREF was organized for the specific purpose to operate exclusively for the benefit of The Citadel, as well as to perform the functions of and to carry out the purposes of The Citadel, by providing support and assistance to The Citadel in such a manner as determined by TCREF's Board of Directors. TCREF was created to purchase, receive, hold, invest, reinvest, lease, mortgage, develop, and administer cash and other property of any nature (real, personal, intangible, or mixed). All directors of TCREF's Board must be appointed by vote of TCREF's Board, and the Chairman of the Citadel BOV is entitled to nominate one candidate to represent the BOV which must be approved by TCREF's board. The Chairman of TCF's Board is entitled to also nominate one candidate to represent TCF which must be approved by TCREF's Board. The Chairman of the BOV, the Chairman of TCF's Board, and the President of The Citadel serve as ex officio, nonvoting advisers to TCREF's Board. Because TCREF's sole purpose is to benefit The Citadel, its basic financial statements are discretely presented with those of The Citadel. TCREF reports its financial results on a calendar year basis. Copies of TCREF's separately issued financial statements can be obtained by sending a request to the following address: The Citadel Real Estate Foundation, 171 Moultrie St., Charleston, South Carolina 29409.

TCF, TCBF, and TCREF are private not-for-profit organizations that report under the Financial Accounting Standard Board ("FASB") standards. Because these organizations are deemed not to be governmental entities and use a different reporting model, their balances and transactions are reported on separate financial statements. As such, certain revenue recognition criteria and presentation features are different from GASB revenue recognition criteria and presentation features. No modifications have been made to TCF's, TCBF's, and TCREF's financial information in the College's financial reporting entity for these differences.

**Financial Statements**: The financial statements of The Citadel have been prepared in accordance with accounting principles generally accepted in the United States of America, as prescribed in GASB Statement No. 34, Basic Financial Statements and Management's Discussion and Analysis for State and Local Governments, and GASB Statement No. 35, Basic Financial Statements and Management's Discussion and Analysis for Public Colleges and Universities, and Statement No. 37, Basic Financial Statements — and Management's Discussion and Analysis — for State and Local Governments: Omnibus, and GASB Statement No. 84, Fiduciary Activities. The financial statement presentation provides a comprehensive, entity-wide perspective of the College's net position, revenues, expenses, and changes in net position, and cash flows that replaces the fund-group perspective previously required.

## The Military College of South Carolina Notes to the Financial Statements June 30, 2021

## NOTE 1—SUMMARY OF SIGNIFICANT ACCOUNTING POLICIES, Continued

Basis of Accounting: For financial reporting purposes, The Citadel, along with its governmental component unit, is considered a special-purpose government engaged only in business-type activities. Accordingly, the College's financial statements have been presented using the economic resources measurement focus and the accrual basis of accounting. Under the accrual basis, revenues are recognized when earned, and expenses are recorded when an obligation has been incurred. Student tuition and auxiliary enterprise fees are presented net of scholarships and fellowships applied to student accounts, while stipends and other payments made directly are presented as scholarship and fellowship expenses. All significant intrafund transactions and balances have been eliminated. The Citadel reports fiduciary activities as custodial funds as defined in GASB Statement No. 84, Fiduciary Activities. Accordingly, the custodial funds are reported in the Statement of Fiduciary Net Position and the Statement of Changes in Fiduciary Net Position and have been prepared using the accrual basis of accounting.

**Cash and Cash Equivalents**: For purposes of the Statement of Cash Flows, The Citadel considers all highly liquid investments with an original maturity of three months or less to be cash equivalents. Funds invested through the State of South Carolina State Treasurer's Office are considered cash equivalents. Restricted cash and cash equivalents are comprised of bond proceeds, debt service funds, and externally restricted funds.

**Investments and Related Income**: The Trust's investments in marketable securities at the date of the Statement of Net Position are stated at fair value in accordance with GASB Statement No. 31, *Accounting and Financial Reporting for Certain Investments and for External Investment Pools* and GASB Statement No. 72, *Fair Value Measurement and Application*. Marketable securities are reported based on the quoted market value as reported on the last business day of the year on actively traded markets. Investment earnings in pooled or common investments in which multiple funds are invested are allocated among the funds in a proportion of each fund's beginning fair value to the total. Investments contributed to The Trust are recorded at the fair value on the date of the gift. Purchases and sales are accounted for on the settlement date. The increase and decrease in the fair value of investments is recorded on a monthly basis. Earnings are recorded monthly.

The investment in the limited partnership is reported based on the financial statements and other information received from the general partner. The Trust believes that the stated value of the investment in the limited partnership is a reasonable estimate of its fair value as of June 30, 2021; however, such investment is not marketable and some of the underlying investments held by the limited partnership do not have quoted market values. The estimated value is subject to uncertainty and could differ had a ready market existed, and such difference could be material. The amount of gain or loss associated with this investment is reflected in the accompanying financial statements based on The Trust's relative share of investment in the limited partnership. Actual gains or losses are dependent upon the general partners' distributions during the life of the partnership.

Most TCF investments are in a limited partnership which is accounted for based on TCF's net asset value ("NAV") (at fair value) in the investment. The carrying value, which approximates fair value, is determined by adding the historical investment cost, the amount of any income allocated to TCF, and deducting any expenses allocated to TCF. Other investments in marketable equity investments with readily determinable fair values and all investments in debt securities are carried at fair value. Some other investments are carried at cost; these assets include equity securities without readily determinable fair values.

TCBF accounts for its investments at fair value based on quoted market prices. The increase or decrease in the fair value of investments is recorded on a quarterly basis and are included in the change in net assets in the Statement of Activities. TCBF carries its investments in real estate at fair market value as of the date the real estate was donated to TCBF.

## The Military College of South Carolina Notes to the Financial Statements June 30, 2021

## NOTE 1—SUMMARY OF SIGNIFICANT ACCOUNTING POLICIES, Continued

**Accounts Receivable**: Accounts receivable consists of tuition and fee charges to students and auxiliary enterprise services provided to students, faculty, and staff. Accounts receivable also include amounts due from the federal government, state and local governments, or private sources, in connection with reimbursement of allowable expenditures made pursuant to The Citadel's grants and contracts. Accounts receivable are recorded net of estimated uncollectible amounts.

**Inventories**: Inventories, which consist of uniforms and accessories, postage stamps, and bookstore and gift shop inventories for resale, are carried at the lower of cost or market. The cost of inventory items is reported on a weighted average basis.

**Noncurrent Cash and Investments**: Noncurrent cash and investments primarily consist of permanently endowed funds and Federal student loan funds. These funds are externally restricted and are classified as noncurrent assets in the Statement of Net Position.

**Prepaid Expenses**: Expenditures for services paid in the current or prior fiscal years and benefiting more than one accounting period are allocated among accounting periods. Amounts reported in this asset account consist primarily of insurance, subscriptions, library periodicals, maintenance and service agreements, and travel reservations and deposits.

Capital Assets: Capital assets are recorded at cost at the date of acquisition or acquisition value at the date of donation in the case of gifts. The Citadel and The Trust follow capitalization guidelines established by the State of South Carolina. All land is capitalized, regardless of cost. Qualifying improvements that rest in or on the land itself are recorded as depreciable land improvements. Major additions and renovations and other improvements that add to the usable space, prepare existing buildings for new uses, or extend the useful life of an existing building are capitalized. The College capitalizes movable personal property with a unit value in excess of \$5,000 and a useful life in excess of two years and depreciable land improvements, buildings and improvements, and intangible assets costing in excess of \$100,000. Routine repairs and maintenance and library materials, except individual items costing in excess of \$5,000, are charged to operating expenses in the year in which the expense was incurred.

Depreciation is computed using the straight-line method over the estimated useful lives of the assets, generally 15 to 50 years for buildings and improvements and land improvements and 2 to 25 years for machinery, equipment, and vehicles. On assets capitalized prior to fiscal year 2013, a full year of depreciation was taken the year the asset was placed in service and no depreciation is taken in the year of disposition. Beginning in fiscal year 2013, assets were depreciated based on the number of months the asset was in service during the fiscal year.

**Unearned Revenues and Deposits**: Unearned revenues include amounts received for tuition and fees and certain auxiliary activities prior to the end of the fiscal year but related to the subsequent accounting period. Unearned revenues also include amounts received from grant sponsors that have not yet been earned.

Deposits represent dormitory room deposits, security deposits for possible room damage and key loss, student fee refunds, and other miscellaneous deposits. Student deposits are recognized as revenue during the semester for which the fee is applicable and earned when the deposit is nonrefundable to the student under the forfeit terms of the agreement.

**Compensated Absences**: Employee vacation pay expense is accrued at year-end for financial statement purposes. The liability and expense incurred are recorded at year-end as accrued compensated absences in the Statement of Net Position and as a component of compensation and employee benefit expense in the Statement of Revenues, Expenses, and Changes in Net Position.

## The Military College of South Carolina Notes to the Financial Statements June 30, 2021

## NOTE 1—SUMMARY OF SIGNIFICANT ACCOUNTING POLICIES, Continued

**Noncurrent Liabilities**: Noncurrent liabilities include (1) principal amounts of bonds payable, notes payable, and capital lease obligations with contractual maturities greater than one year; (2) estimated amounts for accrued compensated absences and other liabilities that will not be paid within the next fiscal year, and (3) other liabilities that, although payable within one year, are to be paid from funds that are classified as noncurrent assets.

**Deferred Outflows of Resources and Deferred Inflows of Resources**: Changes in net pension liability and other postemployment benefits ("OPEB") liability not included in pension expense and OPEB expense, respectively, are reported as deferred outflows of resources or deferred inflows of resources. Employer contributions subsequent to the measurement date of the net pension liability and OPEB liability are reported as deferred outflows of resources.

**Net Position**: The Citadel's net position is classified as follows:

**Net Investment in Capital Assets**: This represents the College's total investment in capital assets, net of outstanding debt obligations related to those capital assets. To the extent debt has been incurred but not yet expended for capital assets, such amounts are not included as a component of net investment in capital assets.

**Restricted Net Position – Expendable**: Restricted expendable net position includes resources in which The Citadel is legally or contractually obligated to spend resources in accordance with restrictions imposed by external third parties.

**Restricted Net Position – Nonexpendable**: Nonexpendable restricted net position consists of endowment and similar type funds in which donors or other outside sources have stipulated, as a condition of the gift instrument, that the principal is to be maintained inviolate and in perpetuity, and invested for the purpose of producing present and future income, which may either be expended or added to principal.

**Unrestricted Net Position**: Unrestricted net position represents resources derived from student tuition and fees, appropriations, and sales and services of educational departments and auxiliary enterprises, net of the College's pension plan and OPEB liabilities. These resources are used for transactions relating to the educational and general operations of the College, and may be used at the discretion of the respective governing board to meet current expenses for any purpose. These resources also include auxiliary enterprises, which are substantially self-supporting activities that provide services for students, faculty, and staff.

The Citadel's policy for applying expenses that can use both restricted and unrestricted resources is delegated to the departmental administrative level. General practice is to first apply the expense to restricted resources, then to unrestricted resources.

**Income Taxes**: The Citadel is a political subdivision of the State of South Carolina and, is therefore, generally exempt from federal and state income taxes under applicable federal and state statutes and regulations on related income. Certain activities of The Citadel may be subject to taxation as unrelated business income.

The Trust is a not-for-profit organization as described in Internal Revenue Code ("IRC") Section 501(c)(3) and related income is exempt from federal income tax under Code Section 501(a).

TCF, TCBF, and TCREF are not-for-profit organizations described in IRC Section 501(c)(3) and are exempt from federal income tax under Code Section 501(a). TCF, TCBF, and TCREF are classified by the Internal Revenue Service as other than private foundations and base their tax-exempt status on their support of the College.

## The Military College of South Carolina Notes to the Financial Statements June 30, 2021

## NOTE 1—SUMMARY OF SIGNIFICANT ACCOUNTING POLICIES, Continued

**Classification of Revenues and Expenses**: The Citadel has classified its revenues and expenses as either operating or nonoperating revenues according to the following criteria:

**Operating Revenues and Expenses**: Operating revenues include activities that have the characteristics of exchange transactions, such as (1) student tuition and fees, net of scholarship discounts and allowances; (2) sales and services of auxiliary enterprises, net of scholarship discounts and allowances; (3) grants and contracts that are essentially the same as contracts for services that finance programs The Citadel would not otherwise undertake. For The Trust, operating revenues consist of investment income and net increases or decreases in fair value of investments. Operating expenses include all expense transactions incurred other than those related to investing, capital, or noncapital financing activities.

**Nonoperating Revenues and Expenses:** Nonoperating revenues include activities that have the characteristics of nonexchange transactions. These revenues include gifts and contributions, appropriations, investment income (except investment income for The Trust as mentioned above), and any grants and contracts that are not classified as operating revenue or are not restricted by the grantor to be used exclusively for capital purposes. Nonoperating expenses include interest paid on capital asset related debt, losses on disposal of assets, and refunds to grantors.

Sales and Services of Educational and Other Activities: Revenues from sales and services of educational and other activities generally consist of amounts received from instructional, laboratory, research, and public service activities that incidentally create goods and services which may be sold to students, faculty, staff, and the general public.

**Auxiliary Enterprises and Internal Service Activities**: Auxiliary enterprise revenues primarily represent revenues generated by intercollegiate athletics, cadet store, bookstore, barracks, dining hall, infirmary, laundry, tailor shop, and faculty/staff quarters. Revenues of internal service and auxiliary enterprise activities and the related expenditures of College departments have been eliminated.

Scholarship Discounts and Allowances: Student tuition and fee revenues and certain other revenues from students are reported net of scholarship discounts and allowances in the Statement of Revenues, Expenses, and Changes in Net Position. Scholarship discounts and allowances are the difference between the stated charge for goods and services provided by the College, and the amount that is paid by students and/or third parties making payments on the students' behalf. Certain governmental grants, such as Pell grants and other federal, state, or nongovernmental programs, are recorded as either operating or nonoperating revenues in The Citadel's financial statements. To the extent that revenues from such programs are used to satisfy tuition and fees and other student charges, the College has recorded a scholarship discount and allowance.

**Rebatable Arbitrage**: Arbitrage involves the investment of proceeds from the sale of tax-exempt securities in a taxable investment that yields a higher rate of return, resulting in income in excess of interest costs. Federal law requires entities to rebate to the government such income on tax-exempt debt if the yield from these earnings exceeds the effective yield on the related tax-exempt debt issued.

Governmental units that issue no more than \$5 million in total of all such debt in a calendar year are exempt from the rebate requirements. For this purpose, tax-exempt indebtedness includes bonds and certain capital leases and installment purchases. Rebates are payable every five years or at maturity of the debt, whichever is earlier. However, the potential liability is calculated annually for financial reporting purposes.

The Citadel is not aware of any rebatable arbitrage liabilities as of June 30, 2021.

## The Military College of South Carolina Notes to the Financial Statements June 30, 2021

## NOTE 1—SUMMARY OF SIGNIFICANT ACCOUNTING POLICIES, Continued

**Use of Estimates**: The preparation of financial statements in conformity with generally accepted accounting principles requires management to make estimates and assumptions that affect the reported amounts of assets, liabilities, deferred inflows/outflows of resources, revenues, and expenditures/expenses, and affect disclosure of contingent assets and liabilities at the date of the financial statements. Actual results could differ from those estimates.

Changes in Financial Accounting and Reporting: For the fiscal year ended June 30, 2021, The Citadel implemented GASB Statement No. 84, *Fiduciary Activities*. GASB Statement No. 84 improves guidance regarding the identification of fiduciary activities for accounting and financial reporting purposes and how those activities should be reported. This Statement establishes criteria for identifying fiduciary activities of all state and local governments. The focus of the criteria generally is on (1) whether a government is controlling the assets of the fiduciary activity, and (2) the beneficiaries with whom a fiduciary relationship exists. Separate criteria are included to identify fiduciary component units and postemployment benefit arrangements that are fiduciary activities. Governments with activities meeting the criteria should present a statement of fiduciary net position and a statement of changes in fiduciary net position. An exception to that requirement is provided for a business-type activity that normally expects to hold custodial assets for 90-days or less.

The Citadel's fiduciary activities consist of funds held on behalf of Citadel Alumni Association and were previously reported in investment in limited partnership and funds held for others within the proprietary fund in single-column financial statements. Because fiduciary assets were accompanied by offsetting liabilities, these activities previously did not report a net position balance. Following the implementation of GASB Statement No. 84, The Citadel's fiduciary activities are now reported on separate financial statements. As a result, fiduciary net position was restated to \$5,006,801 as of July 1, 2020. This restatement had no effect on the July 1, 2020 net position of The Citadel's proprietary fund.

### NOTE 2—CASH AND CASH EQUIVALENTS, OTHER DEPOSITS, AND INVESTMENTS

Most deposits and investments of The Citadel are under the control of the State Treasurer who, by law, has sole authority for investing state funds. Deposits and investments in marketable securities of The Trust, The Citadel's blended component unit, are not under the State Treasurer's control and are deposited or invested by financial institutions, brokers, and others specified by trust agreements. The Trust's investment in a limited partnership is managed by the partnership's general partner.

## The Military College of South Carolina Notes to the Financial Statements June 30, 2021

### NOTE 2—CASH AND CASH EQUIVALENTS, OTHER DEPOSITS, AND INVESTMENTS, Continued

The following schedule reconciles deposits and investments within the footnotes to the Statement of Net Position amounts:

Statement of Net Position:		The Citadel	 The Citadel Trust	TI Fidu Fu	•	 Total
Current assets:						
Cash and cash equivalents	\$	56,888,782	\$ 14,656	\$	-	\$ 56,903,438
Marketable securities (at fair value)		-	39,361		-	39,361
Investment in limited partnership (at fair value) Restricted assets:		-	5,835,946		-	5,835,946
Cash and cash equivalents		63,597,378	38,936		-	63,636,314
Marketable securities (at fair value)		-	1,092,909		-	1,092,909
Investment in limited partnership (at fair value) Noncurrent assets:		-	14,515,339		-	14,515,339
Cash and cash equivalents			16,653			16,653
Marketable securities (at fair value)		-	44.721		-	44.721
Investment in limited partnership (at fair value)		_	6,630,804		_	6,630,804
Restricted assets:			0,000,004			0,000,004
Cash and cash equivalents		-	2,037,442		-	2,037,442
Marketable securities (at fair value)		-	2,649,318		-	2,649,318
Investment in limited partnership (at fair value)		-	 94,609,868	7,42	29,000	 102,038,868
Total Statement of Net Position	\$	120,486,160	\$ 127,525,953	\$ 7,42	29,000	\$ 255,441,113
Notes: Deposits and Investments						
Cash on hand	\$	22,625	\$ -	\$	-	\$ 22,625
Deposits held by State Treasurer		120,463,535	1,523,066		-	121,986,601
Other deposits		-	584,620		-	584,620
Marketable securities (at fair value)		-	3,826,310		-	3,826,310
Investment in limited partnership (at fair value)			 121,591,957	7,42	29,000	129,020,957
Total Notes	\$	120,486,160	\$ 127,525,953	\$ 7,42	29,000	\$ 255,441,113

## **Deposits**

Custodial Credit Risk: Custodial credit risk for deposits is the risk that, in the event of a bank failure, The Citadel's deposits may not be returned to the College. For deposits held by the State Treasurer, state law requires full collateralization of all State Treasurer bank balances. The State Treasurer must correct any deficiencies in collateral within seven days. Information pertaining to the reported amounts, fair values, and credit risk of the State Treasurer's deposits and investments is disclosed in the Comprehensive Annual Financial Report ("CAFR") of the State of South Carolina.

With respect to investments in the State's internal cash management pool, all of the State Treasurer's investments are insured or registered or are investments for which the securities are held by the state or its agents in the State's name. Information pertaining to the reported amounts, fair values, interest rate, and credit risk of the State Treasurer's investments is disclosed in the CAFR of the State of South Carolina.

With respect to The Citadel's and The Trust's other deposits at year-end, all of these deposits are either insured or collateralized with securities held by the entity or by its agent in the entity's name, or collateralized with securities held by the pledging financial institution's trust department or agent in the entity's name. The Trust has a formal investment policy that requires all cash deposits held at banks to be held in a bank trust department in a collateralized form.

## The Military College of South Carolina Notes to the Financial Statements June 30, 2021

## NOTE 2—CASH AND CASH EQUIVALENTS, OTHER DEPOSITS, AND INVESTMENTS, Continued

### **Investment Pool**

All investments are held by The Trust, a component unit of The Citadel. See disclosure below regarding investments held on behalf of the Citadel Alumni Association. Marketable securities are stated at fair value based on quoted prices. Investment earnings in pooled or common investments in which multiple funds are invested are allocated among the funds in a proportion of each fund's beginning fair value to the total.

Investments contributed to The Trust are recorded at the fair value on the date of the gift. Purchases and sales are accounted for on the settlement date. The increase or decrease in the fair value of marketable securities is recorded on a monthly basis. Earnings are recorded monthly. Authorized investments include U.S. government/government-insured securities, corporate stocks and bonds, and open-ended mutual funds, as authorized by trust agreements and The Trust's Board of Directors. The investment in the limited partnership is stated using NAV of The Trust's investment in the fund. Investment earnings are recorded on a quarterly basis.

The Trust's Board of Directors has a formal investment policy, and current investments are within the guidelines which have been established by the board.

### Marketable Securities

The Trust's marketable securities are maintained at the trust/investment departments of Bank of America, Wells Fargo, and Morgan Stanley.

As of June 30, 2021, The Trust had marketable securities and maturities as shown below:

						ATURITIES N YEARS				
Investment Type	F	air Value	Le	ess Than 1 Year	1	-5 Years	6-	-10 Years	More Than 10 Years	
U.S. Treasury Bonds U.S. Agency Bonds Corporate Bonds Mutual Bond Funds	\$	454,847 48,500 929,978 190,573	\$	- - - 190,573	\$	247,956 46,801 711,202	\$	206,891 138 218,776	\$	1,561 - -
Total fixed income investments	\$	1,623,898	\$	190,573	\$	1,005,959	\$	425,805	\$	1,561
Common Stocks Fixed Income Mutual Equity Funds Total marketable securities	\$	239,604 1,623,898 1,962,807 3,826,309								

**Market Risk**: Market risk is the risk that changes in market factors contrary to the position that is held will adversely affect the portfolio. Long funds and equity positions are exposed to declining markets, while short funds and equity positions are exposed to ascending markets. The Trust has addressed market risk by structuring a balanced, diversified investment portfolio across numerous investment types, industry sectors, and public/private markets.

**Custodial Credit Risk**: Custodial credit risk is risk that the investor will not be able to recover the value of its investments that are in the possession of its safekeeping custodian. All of The Trust's marketable securities are either insured or collateralized with securities held by the entity or by its agent in the entity's name, or collateralized with securities held by the pledging financial institution's trust department or agent in the entity's name. The Trust has a formal investment policy that requires all investments held at banks to be held in a bank trust department in a collateralized form.

## The Military College of South Carolina Notes to the Financial Statements June 30, 2021

## NOTE 2—CASH AND CASH EQUIVALENTS, OTHER DEPOSITS, AND INVESTMENTS, Continued

*Interest Rate Risk*: Interest rate risk is the risk that changes in interest rates will adversely affect the fair value of an investment. The Trust investment policy states, "The Trust Board of Directors is aware of interest rate risk to bond principal valuation. Long dated bonds, which have the most principal risk in a rising interest rate environment, may be used by investment managers whose style utilizes strategies which include long dated bonds".

Credit Risk: Credit risk is the risk that an issuer or other counterparty to an investment will not fulfill its obligations. The Trust's investment policy addresses credit risk by requiring that each fixed income portfolio manager for its pooled investment fund maintain an overall weighted average credit rating of Baa/BBB or better by Moody's and Standard & Poor's rating services, respectively. In addition, the minimum acceptable credit quality rating for a new purchase is investment grade "Baa/BBB." In the event a bond is downgraded below investment grade, the investment manager shall immediately evaluate the fixed income portfolio position and take appropriate action. An exception to holding below investment grade bonds is the ownership by The Trust of bond index pooled vehicles.

At June 30, 2021, The Trust had fixed income securities and quality ratings as shown below:

				Quality Rating										
Investment Type Fair Value	air Value	,	Aaa/Aa		A	E	Baa/Ba	Ве	elow Ba	ι	Inrated			
U.S. Treasury Bonds	•	454.847	\$	454.847	\$		•		\$		\$	_		
U.S. Agency Bonds	Ψ	48,500	φ	46,590	φ	-	Ψ	-	φ	-	φ	1,910		
Corporate Bonds		929,978		127,106		525,275		244,021		33,576		-		
Mutual Bond Funds		190,573		-								190,573		
Totals	\$	1,623,898	\$	628,543	\$	525,275	\$	244,021	\$	33,576	\$	192,483		

Unrated investments include Money Market Funds which are invested in commercial paper and other short-term obligations rated by a nationally recognized rating organization in the highest short-term rating category, or, if unrated, of equivalent quality, and in other corporate obligations and municipal obligations rated in the two highest rating categories, or if unrated, of equivalent quality.

**Concentration of Credit Risk**: Concentration of credit risk is the risk of loss attributed to the magnitude of The Trust's investment in a single issuer. The Trust's policy for reducing this risk of loss is to require each investment manager to limit the investment in any one issuer to a maximum of 5% for equity investments and 10% for fixed income investments (except for securities issued by the U.S. government and its agencies). There were no investments with concentrations above the stated thresholds at June 30, 2021. The Trust's Board of Directors reviews substantial equity positions for the entire investment pool on a quarterly basis.

Foreign Currency Risk: Foreign currency risk is the risk of loss arising from changes in exchange rates for investments denominated in foreign currencies. The Trust foreign currency risk policy states: "The Trust Board of Directors is aware of the risk from fluctuating currency values in that portion of the fund which is invested in international securities. Investment managers who invest in international securities may purchase and sell currencies to facilitate currency exchange rates. Such currency transactions are at the discretion of the international investment manager(s) and it is recognized by the Board of Directors of The Trust that while entering into forward currency transactions could minimize the risk of loss due to decline in the value of the hedged currency, such transactions could also limit any potential gain that may result from an increase in the value of the currency." As of June 30, 2021, the Trust had no investments with foreign currency risk.

## The Military College of South Carolina Notes to the Financial Statements June 30, 2021

## NOTE 2—CASH AND CASH EQUIVALENTS, OTHER DEPOSITS, AND INVESTMENTS, Continued

## **Investment in Limited Partnership**

In December 2009, The Trust's Board of Directors approved a motion to pursue a co-investment relationship with an affiliate, TCF, in The Richmond Fund, LP, a Virginia limited partnership (the "Fund") managed by Spider Management Company, LLC ("Spider"), a Virginia limited liability company and wholly-owned subsidiary of the University of Richmond (the "University"). On January 1, 2010, this transaction was consummated and \$25,000,000 of holdings at Smith Barney, a division of Citigroup Global Markets, Inc., were liquidated and invested in the Fund. During 2020, substantially all of The Trust's marketable securities were sold and then immediately used to purchase an additional interest in the Fund. Investment in the Fund is only available to tax-exempt organizations described in section 501(c) of the IRC to which contributions may be made that are deductible under IRC Section 170 and are "accredited investors" within the meaning set forth in Rule 501(a) of Regulation D under the Securities Act of 1933, as amended.

The Fund's investment objective is to provide steady gains during market upswings through a diverse array of public/private and domestic/international investments, while preserving capital during down market downswings. The Fund is invested as if it is part of the endowment of the University, and the time-weighted returns for the Fund and the University are blended on a quarterly basis. The assets of the Fund, when combined with the University's endowment assets on a pro forma basis, will be invested in accordance with the University Investment Policy Statement. The Trust's investment in the Fund is subject to an initial five-year lockup period and withdrawal restrictions.

At June 30, 2021, the fair value of the investment in the Fund was \$129,020,957 or 97% of total Trust investments. The Fund is audited on a semi-annual basis on June 30<sup>th</sup> and December 31<sup>st</sup>.

### Investments - The Citadel Alumni Association

In August 2013, The Trust's Board of Directors ratified a memorandum of understanding ("MOU") with The Citadel Alumni Association ("CAA") which allowed the CAA to invest in The Trust's unitized investment pool to gain access to The Trust's more diversified pool of investments. The CAA contributed \$3,100,000 in October 2013 and \$830,313 in March 2014. Per the MOU, these funds were invested in the same manner and with the same due care in which The Trust's funds are invested. The fair market value of the CAA investments at June 30, 2021 is \$7,429,000. These funds have been recorded on the Statement of Fiduciary Net Position. The Trust does not recognize any revenues from the investment returns on the CAA investments.

### Investments - Non-Governmental Discretely Presented Component Units

## The Citadel Brigadier Foundation

Investment earnings in pooled or common investments in which multiple funds are invested are allocated among the funds in a proportion of each fund's beginning fair value to the total.

## At December 31, 2020, TCBF's investments are as follows:

Investments carried at fair value	Cost	Fair Value		
Mutual funds- various	\$ 13,777,417	\$	16,744,518	
Common stock – equities	2,471,307		2,582,614	
Fixed income	4,693,472		4,716,998	
Partnerships	1,120,621		1,243,828	
Money market fund	1,060,083		1,060,083	
Total investments	\$ 23,122,900	\$	26,348,041	

# The Military College of South Carolina Notes to the Financial Statements June 30, 2021

## NOTE 2—CASH AND CASH EQUIVALENTS, OTHER DEPOSITS, AND INVESTMENTS, Continued

#### The Citadel Foundation

In February 2008, TCF initiated a co-investment relationship with Spider. TCF acquired limited partnership interests in the Fund through contributions of capital. At December 31, 2020, TCF's investment with Spider accounted for 98% of the total value of TCF's investments.

TCF maintains master investment accounts for its individual accounts. Realized and unrealized gains and losses and income from securities in the master investment accounts are allocated periodically to the individual accounts based on the relationship of the market value of each individual account to the total market value of the master investment accounts, as adjusted for additions to or deductions from those accounts.

At December 31, 2020, TCF investments were composed of the following:

vestments carried at fair value	Cost	Fair Value
Investment in The Richmond Fund, LP Mutual funds – various equities	\$ 161,889,168	\$ 233,809,723
and fixed income Cash and money	3,530,733	4,163,068
market funds	120,959	120,959
Total investments	\$ 165,540,860	\$ 238,093,750

#### **NOTE 3—FAIR VALUE MEASUREMENTS**

The Trust has adopted applicable accounting standards for its financial assets and liabilities which clarify that fair value is an exit price, representing the price that would be received to sell an asset or paid to transfer a liability in an orderly transaction between market participants at the measurement date. The Trust utilizes market data or assumptions that market participants would use in pricing the asset or liability. The standards establish a hierarchy which gives the highest priority to unadjusted quoted prices in active markets for identical assets or liabilities (Level 1 measurements) and the lowest priority to unobservable inputs (Level 3 measurements). The three levels of the hierarchy are as follows:

Investments that are measured and reported at fair value are classified according to the following hierarchy:

- Level 1: Investments reflect prices quoted in active markets.
- Level 2: Investments reflect prices that are based on similar observable asset either directly or indirectly, which may include inputs in markets that are not considered to be active.
- Level 3: Investments reflect prices based upon unobservable sources.

The categorization of investments within the hierarchy is based upon the pricing transparency of the instrument and should not be perceived as the particular investment's risk.

Debt securities, equity securities, and mutual funds classified in Level 1 of the fair value hierarchy are valued directly from a predetermined primary external pricing vendor. Assets classified in Level 2 are subject to pricing by an alternative pricing source due to lack of information available by the primary vendor. There are no assets classified as Level 3 for the year ended June 30, 2021.

# The Military College of South Carolina Notes to the Financial Statements June 30, 2021

## NOTE 3—FAIR VALUE MEASUREMENTS, Continued

The tables below present the balances of assets and liabilities measured at fair value on a recurring basis by level within the hierarchy at June 30, 2021:

June 30 2021	Level 1	_	-		
		L	evel 2	Leve	3
454,847 48,500 929.978	\$ - - -	\$	454,847 48,500	\$	-
1,433,325	-		1,433,325		
239,604	239,604		-		
239,604	239,604		-		
944,015 190,573 1,018,792	944,015 190,573 1,018,793		- - -		- - -
2,153,380	2,153,380		-		_
3,826,309	\$ 2,392,984	\$	1,433,325	\$	
	49,500 929,978 1,433,325 239,604 239,604 944,015 190,573 1,018,792 2,153,380	48,500 - 929,978 -  1,433,325 -  239,604 239,604  239,604 239,604  944,015 944,015 190,573 190,573 1,018,792 1,018,793 2,153,380 2,153,380	48,500 - 929,978 -  1,433,325 -  239,604 239,604  239,604 239,604  944,015 944,015 190,573 190,573 1,018,792 1,018,793 2,153,380 2,153,380	48,500     -     48,500       929,978     -     929,978       1,433,325     -     1,433,325       239,604     239,604     -       239,604     239,604     -       944,015     944,015     -       190,573     190,573     -       1,018,792     1,018,793     -       2,153,380     2,153,380     -	48,500     -     48,500       929,978     -     929,978       1,433,325     -     1,433,325       239,604     239,604     -       239,604     239,604     -       944,015     -     -       190,573     190,573     -       1,018,792     1,018,793     -       2,153,380     2,153,380     -

Investments Measured at the Net Asset Value (NAV)	
Investment in Richmond Fund, LP	\$ 121,591,957
Investment in Richmond Fund, LP Fiduciary Fund	7,429,000
Total Investments Measured at NAV	129,020,957
Total Investments	\$ 132,847,266

The valuation method for investments measured at NAV per share, or equivalent, is presented in the table below.

	June 30		
	2021	Redemption	Frequency
Investments	·		
Investment in Richmond Fund, LP <sup>(1)</sup>	\$ 129,020,957	_ (a)	(a)

There were no unfunded commitments at June 30, 2021.

# The Military College of South Carolina Notes to the Financial Statements June 30, 2021

## NOTE 3—FAIR VALUE MEASUREMENTS, Continued

- 1) The Fund consists of investments in securities and investment funds to achieve investment returns that mirror that investment returns achieved by the University's endowment through a blended rate of return agreement.
  - Each Limited Partner in The Fund has the right to withdraw an amount not to exceed 10% of its capital account as of the last business day of each fiscal quarter upon at least 60 days' prior written notice to the General Partner stating the amount to be withdrawn, provided that the Limited Partner must maintain a capital account of not less than \$50,000,000, after giving effect to the partial withdrawal, subject to the right of the General Partner to waive such thresholds. Each Limited Partner has the right to withdraw an amount not to exceed 50% of its capital account as of the last business day of the fiscal quarter upon at least one year's prior written notice to the General Partner stating the amount to be withdrawn, provided that the partner became a Limited Partner at least five years prior to the date of such withdrawal and provided further that the capital account balance shall be at least \$50,000,000 following such withdrawal. In the event that a Limited Partner requests the withdrawal of all its capital account, 50% will be distributed pursuant to the above and the balance shall be distributed over time as reasonably practical as cash becomes available. Distributions of any capital withdrawals by a Limited Partner shall equal the ownership interest of the partner's capital less any expenses of the Fund in connection with the withdrawal and any early withdrawal penalty fee. The five-year period and one-year notice period described above may be waived upon an early employee withdrawal event or an early investment withdrawal event. An early employee withdrawal event occurs if there is a change in management of the Partnership by the General Partner without approval from two-thirds of the Limited Partners. An early investment withdrawal event occurs if there is a change of greater than 15% from one fiscal quarter to the immediately following fiscal quarter in any asset allocation in the Fund's investment policy. Upon either of the abovementioned early withdrawal events, a Limited Partner shall have three months to provide the General Partner with notice of its intention to withdraw all, but not less than all, of its capital account. Such withdrawals shall be distributed as reasonably practical as cash becomes available over a two-year period on the last day of each fiscal quarter.

## **NOTE 4—ACCOUNTS RECEIVABLES**

## **Accounts Receivable**

Accounts receivable as of June 30, 2021 are summarized as follows:

	The <u>Citadel</u>	The Citadel Trust	Total	
Receivables:	Φ 0.007.050	•	Φ 0.007.050	
Student fees	\$ 3,027,852	\$ -	\$ 3,027,852	
Grants and contracts	8,481,162	-	8,481,162	
Accrued interest	-	76,167	76,167	
Customers-Auxiliaries	3,137,749		3,137,749	
Gross receivables Less allowance for uncollectible:	14,646,763	76,167	14,722,930	
Student fees	(532,518)	-	(532,518)	
Customers	(283,894)		(283,894)	
Accounts receivable, net	\$ 13,830,351	\$ 76,167	\$ 13,906,518	

# The Military College of South Carolina Notes to the Financial Statements June 30, 2021

## NOTE 4—ACCOUNTS RECEIVABLES, Continued

## Accounts Receivable, Continued

Allowances for estimated uncollectible accounts receivable are established and will be evaluated annually based upon the following aging methodology adopted by The Citadel in the current fiscal year. Receivable balances aged less than one-year are considered current, balances aged between one year and three years are reserved for via the allowance for uncollectible accounts, and all balances aged greater than three years are written off.

#### **Contributions Receivable**

Contributions receivable are comprised of pledges for gifts to support the College. Contributions receivable are accounted for at their estimated net realizable value or the present value of long-term pledges. Discount to present value was calculated using a 1% interest rate for 2021.

The composition of contributions receivable at June 30, 2021 is summarized as follows:

	 The Citadel	Cit	The adel Trust	 Total
Gift Pledges Outstanding: Operations	\$ 360,995	\$	261,482	\$ 622,477
Total gift pledges outstanding				
Less:				
Unamortized discount to present value	(44,704)		(50,190)	(94,894)
Allowance for doubtful accounts	 (30,191)		(47,167)	 (77,358)
Total contributions receivable, net	\$ 286,100	\$	164,125	\$ 450,225

Payments on contributions receivable as of June 30, 2020 are expected to be received in the following years ending June 30:

	The Citadel	The Citadel Trust	Total
2022	\$ 122,007	\$ 20,266	\$ 142,273
2023	60,044	128,152	188,196
2024	49,379	7,684	57,063
2025	31,071	3,404	34,475
2026	4,757	2,735	7,492
Due after 2026	18,842	1,884	20,726
	\$ 286,100	\$ 164,125	\$ 450,225

Pledges for permanent endowments do not meet the eligibility requirements, as defined by GASB Statement No. 33, until the related gift is received. Accordingly, permanent endowment pledges to The Trust totaling \$286,099 are not recognized as assets in the accompanying financial statements. Because of uncertainties with regard to their realizability and valuation, bequest intentions and other conditional promises are not recognized as assets until the specified conditions are met.

# The Military College of South Carolina Notes to the Financial Statements June 30, 2021

## NOTE 4—ACCOUNTS RECEIVABLES, Continued

#### **Student Loans Receivable**

Loans receivable consists of loans made through The Trust's loan program and loans made through the Federal Perkins Loan Program. The Trust's student loans receivable are broken down into two classifications: (1) those payments that will be received within the following fiscal year are classified as "current portion of loans receivable" and (2) the remaining payments are classified as noncurrent loans receivable. All Perkins student loans receivable are classified as noncurrent loans receivable.

The Perkins Loan Program provides various repayment options; students have the right to repay the loans over periods up to 10 years depending on the amount of the loan and loan cancellation privileges the student may exercise. As the College determines that loans are uncollectible, the loans are written off and assigned to the U.S. Department of Education. The Trust's loan program is administered similarly; except these loans are noncancelable and written-off loans are not assigned to the U.S. Department of Education. The Trust has provided an allowance for uncollectible loans, which, in management's opinion, is sufficient to absorb loans that will ultimately be written off.

Student loans receivable at June 30, 2021 are summarized as follows:

	 The itadel	Ci	The tadel Trust	Total
Loans receivable Less allowance for uncollectible loans	\$ 3,379	\$	160,298 (160,298)	\$ 163,677 (160,298)
Net loans receivable	\$ 3,379	\$		\$ 3,379

# The Military College of South Carolina Notes to the Financial Statements June 30, 2021

## **NOTE 5—RESTRICTED ASSETS**

The purposes and amounts of restricted assets at June 30, 2021 are as follows:

Asset /Restricted for	The Citadel			The Citadel Trust		
Current:						
Cash and cash equivalents:						
Donor/sponsor specified	\$	5,447,976	\$	38,936		
Debt service		9,593,191		-		
College administered loan program		-		-		
Capital projects		48,556,211				
Total cash and cash equivalents	\$	63,597,378	\$	38,936		
Marketable securities (at fair value):						
Donor/sponsor specified		-		985,745		
Capital projects				107,164		
Total marketable securities (at fair value)			\$	1,092,909		
Investment in limited partnership (at fair value):						
Donor/sponsor specified	\$	-	\$	14,515,339		
Contributions Receivable, net:						
Donor/sponsor specified	\$	74,694	\$	16,416		
Capital projects		47,313				
Total contributions receivable, net		122,007	\$	16,416		
Accounts Receivable, net:						
Donor/sponsor specified	\$	-	\$	70,047		
Capital projects		<u> </u>		50		
Total accounts receivable, net	\$	-	\$	70,097		
Due from other funds:	•		•	0 44= 40=		
Endowment			\$	2,447,425		
Noncurrent:						
Cash and cash equivalents:						
Endowment		-	\$	2,037,442		
Marketable securities (at fair value):						
Endowment	\$		\$	2,649,318		
Investment in limited partnership (at fair value):		_				
Endowment	\$	_	\$	94,609,868		
Contributions Receivable, net:			Ψ	01,000,000		
Donor/sponsor specified	\$	73,871	\$	136,122		
Capital projects	Ψ	90,222	Ψ	100,122		
Total contributions receivable, net	\$	164,093	\$	136,122		
Student Loans Receivable, net:	<u> </u>	,		.00,122		
Federal Perkins Loan Program	\$	3,379	\$	_		
Cash Surrender Value of Life Insurance:	Φ	5,513	Ψ			
Endowment	\$		\$	85,356		

# The Military College of South Carolina Notes to the Financial Statements June 30, 2021

## **NOTE 6—CAPITAL ASSETS**

Capital asset activity for the year ended June 30, 2021 is summarized as follows:

	J	luly 1, 2020	l	ncreases	Decreases	Ju	ne 30, 2021
Capital assets not being depreciated:							
Land and improvements	\$	4,903,347	\$	-	\$ (107,856)	\$	4,795,491
Construction-in-progress		4,034,084		10,265,504	(9,622,083)		4,677,505
Fine arts		368,801		-			368,801
Total capital assets not being depreciated		9,306,232		10,265,504	 (9,729,939)		9,841,797
Other capital assets:							
Land improvements		13,889,396		-	-		13,889,396
Buildings and improvements		197,169,255		12,758,315	-		209,927,570
Machinery, equipment, and other		8,917,182		796,909	(1,589,995)		8,124,096
Vehicles		707,129		109,431	(24,853)		791,707
Intangibles		6,903,404		-	(154,875)		6,748,529
Total other capital assets at historical cost		227,586,366		13,664,655	(1,769,723)		239,481,298
Less accumulated depreciation for:							
Land improvements		11,469,168		291,918	-		11,761,086
Buildings and improvements		90,188,088		4,049,743	-		94,237,831
Machinery, equipment, and other		6,903,915		594,347	(1,577,020)		5,921,242
Vehicles		517,218		74,974	(24,853)		567,339
Intangibles		2,632,088		272,085	(154,875)		2,749,298
Total accumulated depreciation		111,710,477		5,283,067	(1,756,748)		115,236,795
Other capital assets, net		115,875,889		8,381,588	 (12,975)		124,244,502
Capital assets, net of accumulated							
depreciation	\$	125,182,121	\$	18,647,092	\$ (9,742,914)	\$	134,086,299

## **NOTE 7—UNEARNED REVENUES**

The composition of unearned revenues at June 30, 2021 is summarized as follows:

	Т	he Citadel	itadel ust
Advance collection of student fees	\$	2,875,653	\$ -
Advance payment for box and club suites		565,816	-
Deposits for event rentals		128,424	-
Advance fall football tickets sales		50,478	-
Other unearned revenue		120,000	-
Total unearned revenue	\$	3,740,371	\$ -

# The Military College of South Carolina Notes to the Financial Statements June 30, 2021

#### **NOTE 8—BONDS AND NOTES PAYABLE**

## **Bonds Payable**

At June 30, 2021, bonds payable consisted of the following:

	Interest Rate	Maturity Dates	Balance June 30, 2021	Debt Retired in Fiscal Year 2021
Revenue Bonds Series 2015	Fixed at 3.49%	04/01/2029	\$ 6,975,000	\$ 745,000
Athletic Facilities Revenue Bonds Series 2015	Fixed at 4.67%	02/01/2031	8,495,000	645,000
GO State Institution Bonds Series 2021 Premium Total Bonds Payable	Fixed at 5.00%	06/30/2040	30,505,000 8,142,910 \$ 54,117,910	- - \$ 1,390,000

General revenue bonds are payable from and secured by a pledge of net revenues derived by The Citadel from the operation of the facilities constructed with the bond proceeds. These bonds are additionally secured by a pledge of additional funds. Additional funds are all available funds and academic fees of The Citadel which are not (1) otherwise designated or restricted; (2) funds derived from appropriations; and (3) tuition funds pledged to the repayment of state institution bonds. Athletic facilities revenue bonds are payable from and secured by a pledge of three sources of revenue: the Athletic Facility Fee, Athletic Fee, and Skybox & Club Seat Revenues.

The outstanding bonds, as described above, contain (1) a provision that in an event of default, the timing of repayment of outstanding amounts, including principal and interest, become immediately due and throughout the continuance of the default, all moneys, securities, gross revenues, payments and receipts in its possession and the income therefrom shall be owed to the Trustee (South Carolina State Treasurer). The outstanding bonds, as described above, also contain a subjective acceleration clause that allows the lender to accelerate payment of the entire principal amount, plus all interest accrued thereon and which will accrue thereon to the date of payment, to become immediately due in the Event of Default.

As of June 30, 2021, management believes it is in compliance with all related bond covenants of its issued debt.

All bonds are payable in semiannual installments plus interest. The scheduled maturities of bonds payable by type are as follows:

	Principal	Interest	Payments
Revenue Bonds	<u> </u>		
2022	\$ 2,455,000	\$ 1,990,194	\$ 4,445,194
2023	2,570,000	1,881,315	4,451,315
2024	2,680,000	1,767,238	4,447,238
2025	2,800,000	1,648,154	4,448,154
2026	2,930,000	1,523,639	4,453,639
Thereafter	32,540,000	8,956,892	41,496,892
Add: Unamortized premium	8,142,910		
	\$ 54,117,910	\$ 17,767,432	\$ 63,742,432

# The Military College of South Carolina Notes to the Financial Statements June 30, 2021

## NOTE 8—BONDS AND NOTES PAYABLE, Continued

For the year ended June 30, 2021, The Citadel paid principal and interest on the bonds as follows:

Bond Type	P	rincipal	I	nterest
Revenue Bonds	\$	745,000	\$	269,428
Athletic Facilities Revenue Bonds		645,000		426,838
GO State Institution Bonds				236,259
	\$	1,390,000	\$	932,525

Included in interest expense on the Statement of Revenues, Expenses, and Changes in Net Position is \$700,483 related to bond issuance costs.

## **NOTE 9—LEASE OBLIGATIONS**

The Citadel's future commitments for capital leases having remaining noncancelable terms in excess of one year as of June 30, 2021 were as follows:

Year ending June 30,	Principal	
2022	\$	64,620
2023		60,585
2024		17,929
2025		4,610
2026		1,321
Present value of minimum lease payments	\$	149,065

All leases are with parties outside of State government.

## **Capital Leases**

Capital leases for various pieces of equipment are payable in monthly installments from current resources. Expenditures for fiscal year 2021 were \$87,683, of which \$12,384 represented interest and \$0 represented executory costs. Total principal paid on capital leases was \$75,299 for the year ended June 30, 2021. The following is a summary of the carrying values of assets held under capital lease at June 30, 2021.

Equipment acquired under capital leases Less accumulated amortization	\$ 317,550 (168,485)
Equipment acquired under capital leases, net	\$ 149,065

## **Operating Leases**

The Citadel's noncancelable operating leases provide for renewal options for periods from one to five years at their fair rental value at the time of renewal. In the normal course of business, operating leases are generally renewed or replaced by other leases. Operating leases are generally payable on a monthly basis. In the current fiscal year, The Citadel did not have any noncancelable operating leases.

# The Military College of South Carolina Notes to the Financial Statements June 30, 2021

#### **NOTE 10—PENSION PLANS**

The South Carolina Public Employee Benefit Authority ("PEBA"), created July 1, 2012 and governed by an 11-member board, is the state agency responsible for the administration and management of the various Retirement Systems and retirement programs of the State of South Carolina, including the State Optional Retirement Program ("State ORP") and the South Carolina Deferred Compensation Program, as well as the State's employee insurance programs. As such, PEBA is responsible for administering the South Carolina Retirement Systems' ("Systems") five defined benefit pension plans. The Retirement Funding and Administration Act of 2017, which became effective July 1, 2017, increased the employer and employee contribution rates, established a ceiling on the South Carolina Retirement System ("SCRS") and South Carolina Police Officers Retirement System ("PORS") employee contribution rates, lowered the assumed rate of return, required a scheduled reduction of the funding periods, and addressed various governance issues including the assignment of the PEBA Board as custodian of the retirement trust funds and assignment of the Retirement Systems Investment Commission ("RSIC") and PEBA as co-trustees of the assets of the retirement trust funds. By law, the State Fiscal Accountability Authority ("SFAA"), which consists of five elected officials, also reviews certain PEBA Board decisions regarding the actuary of the Systems.

For purposes of measuring the net pension liability, deferred outflows and inflows of resources related to pensions, and pension expense, information about the fiduciary net position of the Systems and additions to/deductions from the Systems fiduciary net position have been determined on the accrual basis of accounting as they are reported by the Systems in accordance with generally accepted accounting principles. For this purpose, revenues are recognized when earned and expenses are recognized when incurred. Benefit and refund expenses are recognized when due and payable in accordance with the terms of the plan. Investments are reported at fair value.

PEBA issues a CAFR containing financial statements and required supplementary information for the Systems' Pension Trust Funds. The CAFR is publicly available through the Retirement Benefits' link on PEBA's website at www.peba.sc.gov, or a copy may be obtained by submitting a request to PEBA, 202 Arbor Lake Drive, Columbia, South Carolina 29223. PEBA is considered a division of the primary government of the State of South Carolina and, therefore, retirement trust fund financial information is also included in the CAFR of the State of South Carolina.

## **Plan Descriptions**

SCRS, a cost–sharing, multiple-employer defined benefit pension plan, was established effective July 1, 1945, pursuant to the provisions of Section 9-1-20 of the South Carolina Code of Laws for the purpose of providing retirement and other benefits for teacher and employees of the state and political subdivisions. SCRS covers employees of state agencies, public school districts, higher education institutions, other participating local subdivisions of government and individuals newly elected to the South Carolina General Assembly at or after the 2012 general election.

The State ORP is a defined contribution plan that is offered as an alternative to SCRS to certain newly hired employees of state agencies, institutions of higher education, public school districts and individuals first elected to the General Assembly at or after the general election in November 2012. State ORP participants direct the investment of their funds into a plan administered by one of four third party service providers. PEBA assumes no liability for State ORP benefits. Rather, the benefits are the liability of the four third party service providers. For this reason, State ORP assets are not part of the retirement systems' trust funds for financial statement purposes.

PORS, a cost–sharing, multiple-employer defined benefit pension plan, was established effective July 1, 1962, pursuant to the provisions of Section 9-11-20 of the South Carolina Code of Laws for the purpose of providing retirement and other benefits for police officers and firefighters. PORS also covers peace officers, coroners, probate judges, and magistrates.

# The Military College of South Carolina Notes to the Financial Statements June 30, 2021

## NOTE 10—PENSION PLANS, Continued

## Membership

Membership requirements are prescribed in Title 9 of the South Carolina Code of Laws. A brief summary of the requirements under each system is presented below:

**SCRS**: Generally, all employees of covered employers are required to participate in and contribute to the system as a condition of employment. This plan covers general employees, teachers, and individuals newly elected to the South Carolina General Assembly beginning with the November 2012 general election. An employee member of the system with an effective date of membership prior to July 1, 2012, is a Class Two member. An employee member of the system with an effective date of membership on or after July 1, 2012, is a Class Three member.

**State ORP:** As an alternative to membership in SCRS, newly hired state, public school, and higher education employees and individuals newly elected to the South Carolina General Assembly beginning with the November 2012 general election have the option to participate in the State ORP. Contributions to the State ORP are at the same rates as SCRS. A direct remittance is required from the employers to the member's account with the ORP service provider for the employee contribution and a portion of the employer contribution (5%). A direct remittance is also required to SCRS for the remaining portion of the employer contribution and an incidental death benefit contribution, if applicable, which is retained by SCRS.

**PORS:** To be eligible for PORS membership, an employee must be required by the terms of his employment, by election or appointment, to preserve public order, protect life and property, and detect crimes in the State; to prevent and control property destruction by fire; or to serve as a peace officer employed by the Department of Corrections, the Department of Juvenile Justice, or the Department of Mental Health. Probate judges and coroners may elect membership in PORS. Magistrates are required to participate in PORS for service as a magistrate. PORS members, other than magistrates and probate judges, must also earn at least \$2,000 per year and devote at least 1,600 hours per year to this work, unless exempted by statute. An employee member of the system with an effective date of membership prior to July 1, 2012, is a Class Two member. An employee member of the system with an effective date of membership on or after July 1, 2012, is a Class Three member.

## **Benefits**

Benefit terms are prescribed in Title 9 of the South Carolina Code of Laws. PEBA does not have the authority to establish or amend benefit terms without a legislative change in the code of laws. Key elements of the benefit calculation include the benefit multiplier, years of service, and average final compensation/current annual salary. A brief summary of the benefit terms for each system is presented below:

**SCRS**: A Class Two member who has separated from service with at least five or more years of earned service is eligible for a monthly pension at age 65 or with 28 years credited service regardless of age. A member may elect early retirement with reduced pension benefits payable at age 55 with 25 years of service credit. A Class Three member who has separated from service with at least eight or more years of earned service is eligible for a monthly pension upon satisfying the Rule of 90 requirement that the total of the member's age and the member's creditable service equals at least 90 years. Both Class Two and Class Three members are eligible to receive a reduced deferred annuity at age 60 if they satisfy the five- or eight-year earned service requirement, respectively. An incidental death benefit is also available to beneficiaries of active and retired members of employers who participate in the death benefit program.

# The Military College of South Carolina Notes to the Financial Statements June 30, 2021

## NOTE 10—PENSION PLANS, Continued

The annual retirement allowance of eligible retirees or their surviving annuitants is increased by the lesser of 1% or \$500 every July 1. Only those annuitants in receipt of a benefit on July 1 of the preceding year are eligible to receive the increase. Members who retire under the early retirement provisions at age 55 with 25 years of service are not eligible for the benefit adjustment until the second July 1 after reaching age 60 or the second July 1 after the date they would have had 28 years of service credit had they not retired.

**PORS:** A Class Two member who has separated from service with at least five or more years of earned service is eligible for a monthly pension at age 55 or with 25 years of service regardless of age. A Class Three member who has separated from service with at least eight or more years of earned service is eligible for a monthly pension at age 55 or with 27 years of service regardless of age. Both Class Two and Class Three members are eligible to receive a deferred annuity at age 55 with five or eight years of earned service, respectively. An incidental death benefit is also available to beneficiaries of active and retired members of employers who participate in the death benefit program. Accidental death benefits are also provided upon the death of an active member working for a covered employer whose death was a natural and proximate result of an injury incurred while in the performance of duty.

The retirement allowance of eligible retirees or their surviving annuitants is increased by the lesser of 1% or \$500 every July 1. Only those annuitants in receipt of a benefit on July 1 of the preceding year are eligible to receive the increase.

#### Contributions

Actuarial valuations are performed annually by an external consulting actuary to ensure applicable contribution rates satisfy the funding parameters specified in Title 9 of the South Carolina Code of Laws. Under these provisions, SCRS and PORS contribution requirements must be sufficient to maintain an amortization period for the financing of the unfunded actuarial accrued liability (UAAL) over a period that does not exceed the number of years scheduled in state statute. Legislation in 2017 increased, but also established a ceiling for SCRS and PORS employee contribution rates. Effective July 1, 2017, employee rates were increased to a capped rate of 9.00% for SCRS and 9.75% for PORS. The legislation also increased employer contribution rates beginning July 1, 2017 for both SCRS and PORS by two percentage points and further scheduled employer contribution rates to increase by a minimum of one percentage point each year through July 1, 2022. If the scheduled contributions are not sufficient to meet the funding periods set in state statute, the board shall increase the employer contribution rates as necessary to meet the funding periods set for the applicable year. The maximum funding period of SCRS and PORS is scheduled to be reduced over a 10-year schedule from 30 years beginning fiscal year 2018 to 20 years by fiscal year 2028.

Additionally, the board is prohibited from decreasing the SCRS and PORS contribution rates until the funded ratio is at least 85 percent. If the most recent annual actuarial valuation of the Systems for funding purposes shows a ratio of the actuarial value of system assets to the actuarial accrued liability of the system (the funded ratio) that is equal to or greater than 85 percent, then the board, effective on the following July first, may decrease the then current contribution rates upon making a finding that the decrease will not result in a funded ratio of less than 85 percent. If contribution rates are decreased pursuant to this provision, and the most recent annual actuarial valuation of the system shows a funded ratio of less than 85 percent, then effective on the following July first, and annually thereafter as necessary, the board shall increase the then current contribution rates until a subsequent annual actuarial valuation of the system shows a funded ratio that is equal to or greater than 85 percent.

# The Military College of South Carolina Notes to the Financial Statements June 30, 2021

## **NOTE 10—PENSION PLANS, Continued**

## Contributions (continued):

Required employee contribution rates<sup>1</sup> are as follows:

	Fiscal Year 2021	Fiscal Year 2020
SCRS:		
Employee Class Two	9.00%	9.00%
Employee Class Three	9.00%	9.00%
State ORP:		
Employee	9.00%	9.00%
PORS:		
Employee Class Two	9.75%	9.75%
Employee Class Three	9.75%	9.75%

Required employer contribution rates<sup>1</sup> are as follows:

,	Fiscal Year 2021	Fiscal Year 2020
SCRS:		
Employer Class Two	15.41%	15.41%
Employer Class Three	15.41%	15.41%
Employer Incidental Death Benefit	0.15%	0.15%
State ORP:		
Employer Contribution <sup>2</sup>	15.41%	15.41%
Employer Incidental Death Benefit	0.15%	0.15%
PORS:		
Employer Class Two	17.84%	17.84%
Employer Class Three	17.84%	17.84%
Employer Incidental Death Benefit	0.20%	0.20%
Employer Accidental Death Program	0.20%	0.20%

<sup>&</sup>lt;sup>1</sup> Calculated on earnable compensation as defined in Title 9 of the South Carolina Code of Laws.

As described above, total required employer contributions to the SCRS, State ORP, and PORS pension plans from the College were \$3,755,282, \$2,215,020, and \$166,285 for the year ended June 30, 2021, respectively.

Of this employer contribution, 5% of earnable compensation must be remitted by the employer directly to the ORP vendor to be allocated to the member's account with the remainder of the employer contribution remitted to the SCRS.

# The Military College of South Carolina Notes to the Financial Statements June 30, 2021

## NOTE 10—PENSION PLANS, Continued

## **Actuarial Assumptions and Methods**

Actuarial valuations of the plans involve estimates of the reported amounts and assumptions about the probability of occurrence of events far into the future. Examples include assumptions about future employment, mortality, and future salary increases. Amounts determined regarding the net pension liability are subject to continual revision as actual results are compared with past expectations and new estimates are made about the future. South Carolina State statute requires that an actuarial experience study be completed at least once in each five-year period. An experience report on the Systems was most recently issued for the period ended June 30, 2015.

The June 30, 2020 SCRS and PORS data are based on actuarial valuation performed as of July 1, 2019. The pension liability was rolled forward from the valuation date to the plans' fiscal year-end, June 30, 2020, using generally accepted actuarial principles.

The following table provides a summary of the actuarial assumptions and methods used to calculate the pension liability as of June 30, 2020:

	SCRS	PORS
Actuarial cost method	Entry age normal	Entry age normal
Investment rate of return <sup>1</sup>	7.25%	7.25%
Projected salary increases	3.0% to 12.5% (varies by service) <sup>1</sup>	3.5% to 9.5% (varies by service) <sup>1</sup>
Benefit adjustments  1 Includes inflation at 2.25%	Lesser of 1% or \$500 annually	Lesser of 1% or \$500 annually

The post-retiree mortality assumption is dependent upon the member's job category and gender. The base mortality assumptions, the 2016 Public Retirees of South Carolina ("PRSC") Mortality table, was developed using the Systems' mortality experience. These base rates are adjusted for future improvement in mortality using published Scale AA projected from the year 2016.

Assumptions used in the determination of the June 30, 2020 pension liability are as follows:

Former Job Class	Males	Females
Educators	2016 PRSC Males multiplied by 92%	2016 PRSC Females multiplied by 98%
General Employees and Members of the General Assembly	2016 PRSC Males multiplied by 100%	2016 PRSC Females multiplied by 111%
Public Safety and Firefighters	2016 PRSC Males multiplied by 125%	2016 PRSC Females multiplied by 111%

# The Military College of South Carolina Notes to the Financial Statements June 30, 2021

## **NOTE 10—PENSION PLANS, Continued**

## **Long-Term Expected Rate of Return**

The long-term expected rate of return on pension plan investments is based upon 20-year capital market assumptions. The long-term expected rate of returns represent assumptions developed using an arithmetic building block approach primarily based on consensus expectations and market based inputs. Expected returns are net of investment fees.

The expected returns, along with the expected inflation rate, form the basis for the target asset allocation adopted at the beginning of the 2019 fiscal year. The long-term expected rate of return is produced by weighting the expected future real rates of return by the target allocation percentage and adding expected inflation and is summarized in the following table. For actuarial purposes, the 7.25% assumed annual investment rate of return used in the calculation includes a 5.00% real rate of return and a 2.25% inflation component.

	Target Asset	Expected Arithmetic Real Rate	Long-Term Expected Portfolio Real
Asset Class	Allocation	of Return	Rate of Return
Global Equity	51.0%		
Global Public Equity	35.0%	7.81%	2.73%
Private Equity	9.0%	8.91%	0.80%
Equity Options Strategies	7.0%	5.09%	0.36%
Real Assets	12.0%		
Real Estate (Private)	8.0%	5.55%	0.44%
Real Estate (REITs)	1.0%	7.78%	0.08%
Infrastructure (Private)	2.0%	4.88%	0.10%
Infrastructure (Public)	1.0%	7.05%	0.07%
Opportunistic	8.0%		
Global Tactical Asset Allocation	7.0%	3.56%	0.25%
Other Opportunistic Strategies	1.0%	4.41%	0.04%
Credit	15.0%		
High Yield Bonds/Bank Loans	4.0%	4.21%	0.17%
Emerging Markets Debt	4.0%	3.44%	0.14%
Private Debt	7.0%	5.79%	0.40%
Conservative Fixed Income	14.0%		
Core Fixed Income	13.0%	1.60%	0.21%
Cash and Short Duration (Net)	1.0%	0.56%	0.01%
Total Expected Return	100.0%	<del></del> ,	5.80%
Inflation for Actuarial Purposes			2.25%
Total Expected Nominal Return			8.05%

# The Military College of South Carolina Notes to the Financial Statements June 30, 2021

## NOTE 10—PENSION PLANS, Continued

#### **Discount Rate**

The discount rate used to measure the pension liability was 7.25%. The projection of cash flows used to determine the discount rate assumed that contributions from participating employers in SCRS and PORS will be made based on the actuarially determined rates based on provisions in the South Carolina Code of Laws. Based on those assumptions, the System's fiduciary net position was projected to be available to make all the projected future benefit payments of current plan members. Therefore, the long-term expected rate of return on pension plan investments was applied to all periods of projected benefit payments to determine the pension liability.

## **Sensitivity Analysis**

The following table presents the College's proportionate share of the net pension liability of the respective plan calculated using the discount rate of 7.25%, as well as what the College's net pension liability would be if it were calculated using a discount rate that is 1.00 % lower (6.25%) or 1.00% higher (8.25%) than the current rate.

ensitivity of the Net Pension Liability to Changes in the Discount Rate			
System	1.00% Decrease (6.25%)	Current Discount Rate (7.25%)	1.00% Increase (8.25%)
SCRS	\$119,811,888	\$96,671,046	\$77,348,135
PORS	\$2,920,562	\$2,206,127	\$1,632,511

## **Net Pension Liability**

At June 30, 2021, the College reported liabilities of \$96,671,046 and \$2,206,127 for its proportionate shares of the SCRS and PORS net pension liabilities, respectively. The net pension liabilities were measured as of June 30, 2020, and the total pension liabilities used to calculate the net pension liabilities were determined by an actuarial valuation as of July 1, 2019 projected forward to June 30, 2020. The College's proportionate shares of the net pension liabilities were based on a projection of the College's long-term share of contributions to the pension plans relative to the projected contributions of all participating employers, actuarially determined. At June 30, 2020, the College's proportionate shares of the SCRS and PORS plans were .378334% and .066526%, respectively, which was the same as its proportionate shares of the net pension liabilities measured as of June 30, 2020.

#### **Pension Expense**

For the year ended June 30, 2021, the College recognized pension expense for the SCRS and PORS plans of \$11,360,680 and \$363,173, respectively.

# The Military College of South Carolina Notes to the Financial Statements June 30, 2021

## NOTE 10—PENSION PLANS, Continued

#### **Deferred Inflows of Resources and Deferred Outflows of Resources**

At June 30, 2021, the College reported deferred outflows of resources and deferred inflows of resources related to pensions from the following sources for the combined plans:

	SCRS and PORS	
	Deferred Outflows of Resources	Deferred Inflows of Resources
Net difference between projected and actual earnings on		
pension plan investments	\$ 7,336,859	\$ -
Assumption changes	145,359	-
Contributions subsequent to the measurement date	3,921,567	-
Changes in proportion and differences between the College's		
contributions and proportionate share of contributions	1,300,752	1,630,614
Difference in expected and actual experience in liability		
measurement	1,162,339	375,265
Total	\$ 13,866,876	\$ 2,005,879

The \$3,921,567 reported as deferred outflows of resources related to pensions resulting from College contributions subsequent to the measurement date for the SCRS and PORS plans during the year ended June 30, 2021 will be recognized as a reduction of the net pension liabilities in the year ending June 30, 2022.

Other amounts reported as deferred outflows of resources and deferred inflows of resources related to pensions will be recognized in pension expense as follows for the SCRS and PORS plans, respectively:

	SCRS
Years Ending June 30:	
2021	\$ (1,865,914)
2022	(1,786,094)
2023	(1,961,476)
2024	(1,814,484)
	\$ (7,427,968)
	PORS
Years Ending June 30:	
2021	\$ (153,492)
2022	(169,517)
2023	(123,708)
2024	(64,745)
	\$ (511,462)

During the year ended June 30, 2021, the College recognized a combined SCRS and PORS revenue amount of \$445,540 through a non-employer contribution appropriated in the State of South Carolina's budget. In an effort to help offset a portion of the burden of the increased contribution requirement for employers, the General Assembly funded 1.0% of the SCRS and PORS contribution increases for the SCRS and PORS year ended June 30, 2020. The State of South Carolina's budget appropriated these funds directly to PEBA for the SCRS and PORS trust funds. This non-employer contribution balance is recorded within other nonoperating revenues on the Statement of Revenues, Expenses, and Changes in Net Position.

# The Military College of South Carolina Notes to the Financial Statements June 30, 2021

## NOTE 10—PENSION PLANS, Continued

#### **Additional Financial and Actuarial Information**

Detailed information regarding the fiduciary net position of the plans administered by PEBA is available in the Systems' audited financial statements for the fiscal year ended June 30, 2020, which includes the accounting and financial reporting actuarial valuation as of June 30, 2020 (including the unmodified audit opinion on the financial statements). Additional actuarial information is available in the accounting and financial reporting actuarial valuation as of July 1, 2019.

## NOTE 11—POSTEMPLOYMENT BENEFITS OTHER THAN PENSIONS

In accordance with the South Carolina Code of Laws and the annual Appropriations Act, the State of South Carolina provides postemployment health and dental and long-term disability benefits through the South Carolina Retiree Health Insurance Trust Fund ("SCRHITF") and the South Carolina Long-Term Disability Insurance Trust Fund ("SCLTDITF"), collectively referred to as the OPEB Trust Funds ("OPEB Trusts"), to retired state and school district employees and their covered dependents.

## **Plan Description**

The OPEB Trusts were established by the State of South Carolina as Act 195, which became effective on May 2008. The SCRHITF was created to fund and account for the employer costs of the State's retiree health and dental plans. The SCLTDITF was created to fund and account for the employer costs of the State's Basic Long-Term Disability Income Benefit Plan. In accordance with Act 195, the OPEB Trusts are administered by the PEBA – Insurance Benefits and the State Treasurer is the custodian of the funds held in trust. The Board of Directors of PEBA has been designated as the Trustee. The OPEB Trusts are cost-sharing, multiple-employer, defined benefit plans. Article 5 of the State Code of Laws defines the two plans and authorizes the Trustee to at any time adjust the plans, including its benefits and contributions, as necessary to insure the fiscal stability of the plans. In accordance with the South Carolina Code of Laws and the annual Appropriations Act, the state provides post-employment health and dental and long-term disability benefits to retired state and school district employees and their covered dependents.

## **Benefits**

The SCRHITF is a healthcare plan that covers retired employees of the State of South Carolina, including all agencies and public-school districts. The SCRHITF provides health and dental insurance benefits to eligible retirees. Generally, retirees are eligible for the health and dental benefits if they have established at least ten years of retirement service credit. For new hires beginning employment May 2, 2008 and after, retirees are eligible for benefits if they have established 25 years of service for 100% employer funding and 15 to 24 years of service for 50% employer funding.

The SCLTDITF is a long-term disability plan that covers employees of the State of South Carolina, including all agencies and public-school districts and all participating local governmental entities. The SCLTDITF provides disability payments to eligible employees that have been approved for disability.

#### **Contributions and Funding Policies**

Section 1-11-710 of the South Carolina Code of Laws of 1976, as amended, requires these postemployment and long-term disability benefits to be funded through non-employer and employer contributions for active employees and retirees to the PEBA – Insurance Benefits. Non-employer contributions consist of an annual appropriation by the General Assembly and the statutorily required transfer from PEBA – Insurance Benefits' reserve.

# The Military College of South Carolina Notes to the Financial Statements June 30, 2021

#### NOTE 11—POSTEMPLOYMENT BENEFITS OTHER THAN PENSIONS, Continued

## Contributions and Funding Policies, Continued

The SCRHITF is funded through participating employers that are mandated by state statute to contribute at a rate assessed each year by the Department of Administration Executive Budget Office on active employee covered payroll. The covered payroll surcharge for the year ended June 30, 2020, was 6.25%. The SCRS collects the monthly covered payroll surcharge for all participating employers and remits it directly to the SCRHITF. Other sources of funding for the SCRHITF also include the implicit subsidy, or age-related subsidy inherent in the healthcare premium's structure. The implicit subsidy represents a portion of the health care expenditures paid on behalf of the employer's active employees. For purposes of GASB Statement No. 75, this expenditure on behalf of the active employee is reclassified as a retiree health care expenditure so that the employer's contributions towards the plan reflect the underlying age-adjusted, retiree benefit costs. Non-employer contributions include the mandatory transfer of accumulated PEBA – Insurance Benefits' reserves and the annual appropriation budgeted by the General Assembly. It is also funded through investment income.

The SCLTDITF is funded through employer contributions for active employees that elect health insurance coverage. For this group of active employees, PEBA – Insurance Benefits bills and collects premiums charged to state agencies, public school districts, and other participating local governments. The monthly premium per active employee was \$3.22 for the fiscal year ended June 30, 2020. The SCLTDITF premium is billed monthly by PEBA – Insurance Benefits and transferred monthly to the SCLTDITF. It is also funded through investment income.

The allocation percentage of the OPEB amounts are calculated differently for each OPEB Trust. For the SCRHITF, the allocation percentage is based on the covered payroll surcharge contribution for each employer.

For purposes of measuring the net OPEB liability, deferred outflows and inflows of resources related to OPEB, and OPEB expense, information about the fiduciary net position of the OPEB Trusts, and additions to and deductions from the OPEB Trusts fiduciary net position have been determined on the same basis as they were reported by the OPEB Trusts. For this purpose, revenues are recognized when earned and expenses are recognized when incurred. Therefore, benefit and administrative expenses are recognized when due and payable. Investments are reported at fair value.

Total required employer contributions to the SCRHITF and SCLTDITF from the College were \$3,091,455 and \$23,042 for the year ended June 30, 2021, respectively.

# The Military College of South Carolina Notes to the Financial Statements June 30, 2021

## NOTE 11—POSTEMPLOYMENT BENEFITS OTHER THAN PENSIONS, Continued

## **Actuarial Assumptions and Methods**

Actuarial valuations of an ongoing plan involve estimates of the value of reported amounts and assumptions about the probability of occurrence of events far into the future. Examples include assumptions about future employment, mortality, and the healthcare cost trend. Actuarially determined amounts are subject to continual revision as actual results are compared with past expectations and new estimates are made about the future.

Projections of benefits for financial reporting purposes are based on the substantive plans (as understood by the employer and plan participants) and include the types of benefits provided at the time the valuation and the historical pattern of sharing of benefit costs between the employer and plan members to that point.

Additional information as of the latest actuarial valuation for SCRHITF:

Valuation Date: June 30, 2019
Actuarial Cost Method: Entry Age Normal

Inflation: 2.25%

**Investment Rate of Return**: 2.75%, net of OPEB Plan investment expenses; including inflation.

Single Discount Rate: 2.45% as of June 30, 2020.

**Demographic Assumptions**: Based on the experience study performed for the SCRS for the 5-

year period ending June 30, 2015.

**Mortality**: For healthy retirees, the 2016 PRSC Mortality Table for Males and

the 2016 PRSC Mortality Table for Females are used with fully generational mortality projections based on Scale AA from the year 2016. Multipliers are applied to the base tables based on gender

and employment type.

Health Care Trend Rate: Initial trend starting at 6.40% and gradually decreasing to an

ultimate trend rate of 4.00% over a period of 15 years

**Retiree Participation**: 79% for retirees who are eligible for funded premiums.

59% participation for retirees who are eligible for partial funded

premiums.

20% participation for retirees who are eligible for non-funded

premiums.

**Notes**: There were no benefit changes during the year; the discount rate

changed from 3.13% as of June 30, 2019 to 2.45% as of June 30, 2020; minor updates were made to the healthcare trend rate assumption, including an adjustment to reflect the repeal of the

"Cadillac Tax".

# The Military College of South Carolina Notes to the Financial Statements June 30, 2021

#### NOTE 11—POSTEMPLOYMENT BENEFITS OTHER THAN PENSIONS, Continued

#### **Actuarial Assumptions and Methods, Continued**

Additional information as of the latest actuarial valuation for SCLTDITF:

Valuation Date:June 30, 2019Actuarial Cost Method:Entry Age Normal

Inflation Rate: 2.25%

Investment Rate of Return: 3.00%, net of Plan investment expense; including

inflation.

Single Discount Rate: 2.83% as of June 30, 2020.

Salary, Termination, and Retirement Rates: Based on the experience study performed for the

SCRS for the 5-year period ending June 30, 2015.

**Disability Incidence**: The rates used in the valuation are based on the rates

developed for the SCRS pension plans.

**Disability Recovery**: For participants in payment, 1987 CGDT Group

Disability; for active employees, 60% were assumed to recover after the first year and 92% were assumed to

recover after the first two years.

Offsets: 40% are assumed to be eligible for Social Security

benefits; assumed percentage who will be eligible for a pension plan offset varies based on employee group.

Expenses: Third party administrative expenses were included in

the benefit projections.

Notes: There were no benefit changes during the year. The

discount rate changed from 3.04% as of June 30, 2019

to 2.83% as of June 30, 2020.

## **Net OPEB Liability**

At June 30, 2021, the College reported liabilities of \$97,822,413 and \$933 for its proportionate share of the SCRHITF and SCLTDITF net OPEB liabilities, respectively. The net OPEB liabilities were measured as of June 30, 2019, with update procedures being performed to roll forward the OPEB liabilities to June 30, 2020. The College's proportionate shares of the collective net OPEB liabilities and collective OPEB expense was determined using the College's payroll-related contributions over the measurement period. At June 30, 2020, the College's proportionate shares of the SCRHITF and SCLTDITF were .541909% and .307601%, which was the same as its proportionate shares of the net OPEB liabilities as of June 30, 2020, respectively.

## **OPEB Expense**

For the year ended June 30, 2021, the College recognized OPEB expense for the SCRHITF and SCLTDITF plans of \$7,448,467 and \$24,996, respectively.

# The Military College of South Carolina Notes to the Financial Statements June 30, 2021

## NOTE 11—POSTEMPLOYMENT BENEFITS OTHER THAN PENSIONS, Continued

## **Single Discount Rate**

The Single Discount Rate of 2.45% was used to measure the total OPEB liability for the SCRHITF. The accounting policy for this plan is to set the Single Discount Rate equal to the prevailing municipal bond rate. Due to the plan's investment and funding policies, the difference between a blended discount rate and the municipal bond rate would be less than several basis points (several hundredths of one percent).

A Single Discount Rate of 2.83% was used to measure the total OPEB liability for the SCLTDITF. This Single Discount Rate was based on an expected rate of return on plan investments of 3.00% and a municipal bond rate of 2.45%. The projection of cash flows to determine this Single Discount Rate assumed that employer contributions will remain \$38.64 per year for each covered active employee. Based on these assumptions, the plan's Fiduciary Net Position and future contributions were sufficient to finance the benefit payments through the year 2041. As a result, the long-term expected rate of return on plan investments was applied to project benefit payments through the year 2041, and the municipal bond rate was applied to all benefit payments after that date.

## **Long-Term Expected Rate of Return**

The long-term expected rate of return represent assumptions developed using an arithmetic building block approach primarily based on consensus expectations and market based inputs. The expected returns, along with the expected inflation rate, form the basis for the target asset allocation adopted at the beginning of the 2018 fiscal year. The long-term expected rate of return is produced by weighting the expected future real rates of return by the target allocation percentage and adding expected inflation. This information is summarized in the following table:

South	South Carolina Retiree Health Insurance Trust Fund									
Asset Class	Target Asset Allocation	Expected Arithmetic Real Rate of Return	Allocation-Weighted Long-Term Expected Real Rate of Return							
U.S. Domestic Fixed Income	80.00%	0.60%	0.48%							
Cash equivalents	20.00%	0.35%	0.07%							
Total	100.00%	_	0.55%							
Expected Inflation			2.25%							
Total Return			2.80%							
Investment Return Assumption			2.75%							

Asset Class	Target Asset Allocation	Expected Arithmetic Real Rate of Return	Allocation-Weighted Long-Term Expected Real Rate of Return
U.S. Domestic Fixed Income	80.00%	0.95%	0.76%
Cash equivalents	20.00%	0.35%	0.07%
Total	100.00%	_	0.83%
Expected Inflation			2.25%
Total Return			3.08%
Investment Return Assumption			3.00%

# The Military College of South Carolina Notes to the Financial Statements June 30, 2021

## NOTE 11—POSTEMPLOYMENT BENEFITS OTHER THAN PENSIONS, Continued

## **Sensitivity Analysis**

The following table presents the SCRHITF's net OPEB liability calculated using a Single Discount Rate of 2.45%, as well as what the plan's net OPEB liability would be if it were calculated using a Single Discount Rate that is 1% lower or 1% higher:

		Current	
-	1% Decrease	Discount Rate	1% Increase
Plan	(1.45%)	(2.45%)	(3.45%)
SCRHITF net OPEB liability	\$116,721,775	\$97,822,413	\$82,720,410

Regarding the sensitivity of the SCRHITF's net OPEB liability to changes in the healthcare cost trend rates, the following table presents the plan's net OPEB liability, calculated using the assumed trend rates as well as what the plan's net OPEB liability would be if were calculated using a trend rate that is 1% lower or 1% higher:

Curront

		Healthcare Cost	
Plan	1% Decrease	<b>Trend Rate</b>	1% Increase
SCRHITF net OPEB liability	\$79,177,854	\$97,822,413	\$82,720,410

The following table presents the SCLTDITF's net OPEB liability calculated using a Single Discount Rate of 2.83%, as well as what the plan's net OPEB liability would be if it were calculated using a Single Discount Rate that is 1% lower or 1% higher:

		Current		
Plan	1% Decrease (1.83%)	Discount Rate (2.83%)	1% Increase (3.83%)	
SCLTDITF net OPEB liability (asset)	\$5,496	\$933	\$(3,599)	

The SCLTDITF's net OPEB liability is not affected by changes in the healthcare cost trend rates due to the method used to calculate benefit payments. Therefore, the sensitivity to changes in the healthcare cost trend rates have not been calculated.

# The Military College of South Carolina Notes to the Financial Statements June 30, 2021

## NOTE 11—POSTEMPLOYMENT BENEFITS OTHER THAN PENSIONS, Continued

#### Deferred outflows and inflows of resources:

At June 30, 2021, the College reported deferred outflows of resources and deferred inflows of resources related to OPEB from the following sources for the combined plans:

	SCI	RHITF ar	nd SCL	TDITF
	Defer	red		Deferred
	Outflov	vs of	lr	nflows of
	Resou	rces	R	esources
Net difference between projected and actual investment	•			_
experience	\$	-	\$	235,991
Net difference between projected and actual experience in				
liability measurement	2,79	7,810		2,231,639
Assumption changes	14,56	1,104		3,896,254
Changes in proportion and differences between the College's				
contributions and proportionate share of contributions	1,38	3,832		1,914,722
Contributions subsequent to the measurement date	3,11	4,497		
Total	\$ 21,85	7,243	\$	8,278,606

## **Difference Between Expected and Actual Experience**

The \$3,114,497 reported as deferred outflows of resources related to pensions resulting from College contributions subsequent to the measurement date for the SCRHITF and SCLTDITF plans during the year ended June 30, 2021, will be recognized as a reduction of the net OPEB liabilities in the year ending June 30, 2022.

Other amounts reported as deferred outflows of resources and deferred inflows of resources related to pensions will be recognized in pension expense as follows for the SCRHITF and SCLTDITF plans:

	SC	CLTDITF
Years Ending June 30:		
2022	\$	1,324,683
2023		1,292,173
2024		1,241,345
2025		2,109,345
2026		2,362,527
Thereafter		2,134,067
	\$ 1	0,464,140

## Additional Financial and Actuarial Information

PEBA – Insurance Benefits issues audited financial statements and required supplementary information for the OPEB Trust Funds. This information is publicly available through the PEBA – Insurance Benefits' link on PEBA's website at www.peba.sc.gov or a copy may be obtained by submitting a request to PEBA – Insurance Benefits, 202 Arbor Lake Drive, Columbia, South Carolina 29223. PEBA is considered a division of the primary government of the State of South Carolina and therefore, OPEB Trust Funds financial information is also included in the CAFR of the State of South Carolina.

# The Military College of South Carolina Notes to the Financial Statements June 30, 2021

## **NOTE 12—LONG-TERM LIABILITIES**

Long-term liability activity for the year ended June 30, 2021 was as follows:

	Ju	ıly 1, 2020		Additions	R	eductions	J	une 30, 2021	_	ue Within One-Year
Bonds and Notes Payable and Capital	l									
Lease Obligations:										
Revenue Bonds	\$	7,720,000	\$	-	\$	745,000	\$	6,975,000	\$	770,000
Athletic Facilities Revenue Bonds		9,140,000		-		645,000		8,495,000		680,000
Go State Institution Bonds		-		30,505,000		-		30,505,000		1,005,000
Premium		-		8,142,910		-		8,142,910		57,315
Capital Leases		-		211,980		62,915		149,065		64,620
Total Bonds Payable and Capital										
Lease Obligations		16,860,000	_	38,859,890		1,452,915	_	54,266,975		2,576,935
Other Liabilities										
Accrued compensated absences		3,503,058		500,612		935,159		3,068,511		1,743,871
Deposits		4,991,314		391,608		1,124,585		4,258,337		4,022,073
Unearned revenues		3,423,148		459,632		142,409		3,740,371		3,680,371
Net pension liability		90,255,080		8,622,093		-		98,877,173		-
Net OPEB liability		84,127,696		13,695,650		-		97,823,346		-
Total Other Liabilities		186,300,296		23,669,595		2,202,153		207,767,738		9,446,315
Total Long-Term Liabilities	\$ 2	203,160,296	\$	62,529,485	\$	3,655,068	\$	262,034,713	\$	12,023,250

Additional information regarding Bonds and Notes Payable is included in Note 8. Additional information regarding leases payable is included in Note 9. Additional information regarding Unearned Revenues is included in Note 7. Additional information regarding Net Pension Liabilities is included in Note 10. Additional information regarding OPEB Liabilities is included in Note 11.

## **NOTE 13—DEFERRED INFLOWS OF RESOURCES**

The composition of deferred inflows of revenues at June 30, 2021 is summarized as follows:

	Т	he Citadel	 itadel ust	 Total
Amounts related to net OPEB liabilities	\$	8,278,606	\$ -	\$ 8,278,606
Amounts related to net pension liabilities		2,005,879	-	2,005,879
Total deferred inflows of resources	\$	10,284,485	\$ -	\$ 10,284,485

See Note 10 for a description of the deferred inflows of resources related to the pension liabilities. See Note 11 for a description of the deferred inflows of resources related to the OPEB liabilities.

# The Military College of South Carolina Notes to the Financial Statements June 30, 2021

#### NOTE 14—CONSTRUCTION COSTS AND COMMITMENTS

## Capitalized

The Citadel has obtained the necessary funding for the acquisition, construction, renovation, and equipping of certain facilities which will be capitalized in the applicable plant asset categories upon completion. Management estimates that The Citadel has sufficient resources available and/or future resources identified to satisfactorily complete the construction of these projects which are expected to be completed in varying phases over the next three years at an estimated cost of \$82,444,358. Of the total estimated cost, \$68,195,763 was unexpended at June 30, 2021. Of the unexpended balance at June 30, 2021, The Citadel had remaining commitment balances of approximately \$4,181,731 with certain property owners, engineering firms, construction contractors, and vendors related to these projects. During the current year, The Citadel capitalized substantially complete and in-use projects in the amount of \$9,571,090.

Major capital projects at June 30, 2021, which constitute construction-in-progress that will be capitalized when completed, are listed below.

The amount expended includes only capitalized project expenditures for projects that are less than 99% complete and does not include any non-capitalized expenditures.

Project Title		Estimated Cost	Amount Expended		
Capers Hall Replacement	\$	67,074,358	\$	3,757,788	
Boat Center Redevelopment		8,000,000		7,902,809	
Supplemental Housing		1,700,000		1,668,281	
Byrd Hall Renovation		2,500,000		53,098	
Daniel Lib HVAC Repl-State		3,050,000		815,626	
North Campus Transformer Upgrade		120,000		50,993	
	\$	82,444,358	\$	14,248,595	

#### Non-Capitalized

At June 30, 2021, The Citadel had in progress other capital projects which are not to be capitalized when complete. These projects are for replacements, repairs, and/or renovations to existing facilities. Estimated costs of open projects on these non-capitalized projects total \$5,163,761. This amount includes costs incurred to date of \$2,743,415 and estimated costs to complete of \$2,420,346.

The Citadel anticipates funding these projects out of current resources, current and future bond issues, private gifts, student fees, and state bond proceeds. The state has provided capital reserve funds, lottery appropriations, and research infrastructure bonds to fund improvements and expansion of state facilities.

The Citadel is not obligated to repay these funds to the State. Authorized funds can be requested as needed once state authorities have given approval to begin specific projects and project expenditures have been incurred.

# The Military College of South Carolina Notes to the Financial Statements June 30, 2021

#### **NOTE 15—DONOR RESTRICTED ENDOWMENTS**

The Trust manages most donor-restricted endowments. If a donor has not provided specific instructions, state law generally permits The Trust's Board of Directors to authorize for expenditure the net appreciation (realized and unrealized) of the investments of endowment funds. Any net appreciation that is spent is required to be spent for the purposes for which the endowment was established.

The Trust chooses to spend only a portion of the investment income (including changes in the value of investments) each year. Under the policy established by The Trust's Board of Directors, 5% of the average market value of endowment investments at the end of the previous five years has been authorized for expenditure. The remaining amount, if any, is retained to be used in future years when the amount computed using the spending policy exceeds the investment income. At June 30, 2021, net appreciation of \$4,821,556 is available to be spent, of which \$3,949,504 is restricted to specific purposes.

## **NOTE 16—SPLIT INTEREST AGREEMENTS**

In December 1993, a benefactor established a charitable remainder uni-trust, consisting of publicly traded common stock valued at \$60,000,000, to which The Trust is entitled to one-third of the remaining assets upon the benefactor's death. During fiscal year 2003, the above donor distributed approximately \$1 million of stock from this charitable remainder uni-trust to each of the three beneficiaries. Annually the uni-trust is to pay to the benefactor 6% of the net fair market value of the assets in the charitable remainder trust, valued as of the first day of each taxable year of such trust. If income from these assets is insufficient to pay this amount, it will be paid from principal. The uni-trust is irrevocable and is not managed by The Citadel or The Trust. Since the ultimate amount received cannot be reasonably estimated and the eligibility requirement for the gift has not been met, these uni-trust assets are not included in these financial statements.

During fiscal year 1999, another donor established a charitable remainder trust ("CRT"), consisting of assets valued at less than \$600,000, to which The Trust is entitled to all of the remaining assets upon the death of the CRT beneficiaries. The pledge for the CRT is restricted for scholarships. The CRT is irrevocable and is not managed by The Citadel or The Trust. Since the ultimate amount received cannot be reasonably estimated and the eligibility requirement for this gift has not been met, these trust assets are not included in these financial statements.

#### NOTE 17—DISCRETELY PRESENTED COMPONENT UNITS

Certain separately chartered legal entities whose activities are related to those of The Citadel exist primarily to provide financial assistance and other support to the College and its educational program. They include TCF, TCBF, and TCREF. Because the activities and resources of these entities are for the sole benefit of The Citadel, they are considered component units of the College and are discretely presented in The Citadel's financial statements as non-governmental reporting entities. Following is a more detailed discussion of each of these entities and a summary of the significant transactions between these entities and The Citadel for the year ended June 30, 2021.

# The Military College of South Carolina Notes to the Financial Statements June 30, 2021

#### NOTE 17—DISCRETELY PRESENTED COMPONENT UNITS, Continued

#### The Citadel Foundation

For the fiscal year ended June 30, 2021, TCF received current year contributions of \$6,388,640 on behalf of The Citadel and The Trust, \$4,656,605 of this total was recorded as gifts, \$748,548 was recorded as additions to permanent endowments, and \$983,487 was recorded as capital gifts in nonoperating revenues. The Trust paid TCF a fee of \$565,721 for its fundraising services.

The Citadel and The Trust recorded non-governmental grants of \$6,500,742 from TCF for the fiscal year ended June 30, 2021. These funds were used to support scholarships, salaries, and various academic programs and at the College. In addition, TCF provided a grant of \$134,838 to support stadium debt service.

The amount due to or from TCF varies during the fiscal year based on amounts due for grants and expenses incurred on behalf of TCF and contributions collected by TCF on behalf of The Citadel. TCF's Statement of Financial Position dated December 31, 2020, shows a grant payable to The Citadel of \$5,955,992. At June 30, 2021, the net amount due to TCF from The Citadel was \$659,226.

#### The Citadel Real Estate Foundation

The Citadel Real Estate Foundation is a supporting organization of TCF. During the year ended June 30, 2021, The Citadel received approximately \$6,980,114 of agency fund capital contributions from TCREF related to construction of the Bastin Hall School of Business on The Citadel's campus, with approximately \$6,746,052 in construction costs being incurred. As of June 30, 2021, The Citadel is holding net 2020 and 2021 unexpended agency fund capital contributions from TCREF in the amount of \$45,836. These funds are restricted for construction costs for the future Bastin Hall School of Business on The Citadel's campus and are included in funds held for others. \$684,053 remained outstanding between TCREF and The Citadel at June 30, 2021.

## The Citadel Brigadier Foundation

The Citadel and The Trust recorded non-governmental grants of \$1,950,000 from TCBF in the fiscal year ended June 30, 2021. These grants were used to support athletic scholarships at the College. TCBF did not have an outstanding payable to The Citadel at June 30, 2021 related to these grants.

TCBF reimburses The Citadel for certain expenses incurred on behalf of TCBF. The reimbursement totaled \$13,937 for the year ended June 30, 2021. No amounts remained outstanding between TCBF and The Citadel at June 30, 2021.

## **NOTE 18—RELATED PARTIES**

#### Citadel Alumni Association

Citadel Alumni Association is a separately chartered corporation organized exclusively to promote alumni activities at The Citadel. CAA's activities are governed by its Board of Directors.

As described in Note 2, CAA has an investment in The Trust's unitized investment pool. As of June 30, 2021, CAA's portion of this investment is \$7,429,000, and is included as investment in limited partnership on the Statement of Fiduciary Net Position.

# The Military College of South Carolina Notes to the Financial Statements June 30, 2021

## **NOTE 18—RELATED PARTIES, Continued**

The activities of CAA are not included in The Citadel's financial statements. However, The Citadel's statements include transactions between the College and the CAA. Following is a summary of the significant transactions between The Citadel and CAA for the year ended June 30, 2021.

The College shares the costs of operating the John Monroe Holliday Alumni Center building with CAA. Expenses related to routine operations of the alumni center are allocated based on the joint use of the building by The Citadel staff who function as both the College Alumni Office and the Alumni Association Office. All expenses related to income production are borne by the CAA. CAA prepares an annual accounting of the net income of rental activities each May. After covering CAA income producing costs, any amount remaining is split on the same basis as building operating expenses. For the year ended June 30, 2021, The Citadel's share of John Monroe Holliday Alumni operating profits was \$338,493.

CAA reimburses The Citadel for certain expenses incurred on behalf of CAA. The reimbursement totaled \$747,651 for the year ended June 30, 2021, of which \$192,838 was for activity for the year ended June 30, 2021, with \$60,761 remaining payable to The Citadel as of June 30, 2021.

#### **NOTE 19—TRANSACTIONS WITH STATE ENTITIES**

The Citadel is granted an annual appropriation for operating purposes as authorized by the General Assembly of the State of South Carolina. State appropriations are recognized as revenue when received and available. Amounts that are not expended by fiscal year-end lapse and are required to be returned to the General Fund of the state unless the College receives authorization from the General Assembly to carry the funds over to the next year.

The original appropriation is The Citadel's base budget amount presented in the General Funds column of Section 8, Part IA, of the 2011-12 Appropriation Act.

The following is a reconciliation of the original appropriation as enacted by the General Assembly to state appropriations revenue reported in the financial statements for the fiscal year ended June 30, 2021:

Φ.	
\$	12,500,686
	10,879
	267,288
\$	12,778,853
	\$

The Citadel received substantial funding from the Commission on Higher Education ("CHE") for scholarships on behalf of students that is accounted for as operating state grants and contracts. Additional amounts received from CHE are accounted for as nonoperating revenue. The Citadel also receives state funds from various other state agencies for public service projects.

# The Military College of South Carolina Notes to the Financial Statements June 30, 2021

## NOTE 19—TRANSACTIONS WITH STATE ENTITIES, Continued

The following is a summary of amounts received from state agencies for scholarships, sponsored research, and public service projects for the fiscal year ended June 30, 2021:

Other amounts received from state agencies	Operating Revenue	erating enue
Received from the Commission on Higher Education (CHE):		
LIFE Scholarships	\$ 3,606,250	\$ -
Palmetto Fellows Scholarships	532,550	-
Need-Based Grants	314,025	-
Hope Scholarships	295,400	-
SC National Guard	308,093	-
Other Operational Grants	127,225	
	\$ 5,183,543	\$ -

The Citadel provided no significant services free of charge to any state agency during the fiscal year. Services received at no cost from state agencies include maintenance of certain accounting records by the Comptroller General; banking, bond trustee, and investment services from the State Treasurer; legal services from the Attorney General; and grants services from the Governor's Office.

Other services received at no cost from the various offices of the State Budget and Control Board include pension plan administration, insurance plans administration, audit services, personnel management, assistance in the preparation of the State Budget, review and approval of certain budget amendments, procurement services, and other centralized functions.

The Citadel had financial transactions with various state agencies during the fiscal year. Significant payments were made to divisions of the State Budget and Control Board for pension and insurance plans, employee and employer contributions, insurance coverage, office supplies, and interagency mail. Significant payments were also made for unemployment and workers' compensation coverage for employees to the Employment Security Commission and State Accident Fund. The amounts of 2021 expenditures applicable to related transactions with state entities are not readily available.

## **NOTE 20—RISK MANAGEMENT**

The Citadel is exposed to various risks of loss and maintains state or commercial insurance coverage for each of those risks. Management believes such coverage is sufficient to preclude any significant uninsured losses for the covered risks. Settlement claims have not exceeded this coverage in any of the past three years.

The State of South Carolina believes it is more economical to manage certain risks internally and set aside assets for claim settlement. Several State funds accumulate assets, and the State itself assumes substantially all the risk for the following claims of covered employees:

- 1. Unemployment compensation benefits
- 2. Worker's compensation benefits for job-related illnesses or injuries
- 3. Health and dental insurance benefits
- 4. Long-term disability and group-life insurance benefits

# The Military College of South Carolina Notes to the Financial Statements June 30, 2021

#### NOTE 20—RISK MANAGEMENT, Continued

Employees elect health insurance coverage either through a health maintenance organization or through the state's self-insured plan.

The Citadel and other entities pay premiums to the South Carolina Insurance Reserve Fund ("SCIRF"), which issues policies, accumulates assets to cover the risk of loss, and pays claims incurred for covered losses relating to the following activities:

- 1. Theft, damage to, or destruction of assets
- 2. Real property, its contents, and other equipment
- 3. Motor vehicles and watercraft
- 4. Torts
- 5. Natural disasters
- 6. Medical malpractice claims against the Infirmary

The IRF is a self-insurer and purchases reinsurance to obtain certain services and to limit losses in certain areas. The IRF's rates are determined actuarially.

The Citadel obtains coverage through a commercial insurer for employee fidelity bond insurance for all employees for losses arising from theft or misappropriation.

In management's opinion, claim losses in excess of insurance coverage, if any, are unlikely, and, if incurred, would be insignificant to the College's financial position. Furthermore, there is no evidence of asset impairment or other information to indicate that a loss expenditure and liability should be recorded at year-end. Therefore, no loss accrual has been recorded for underinsured and uninsured losses.

## **NOTE 21—CONTINGENCIES AND LITIGATION**

The Citadel currently has fourteen lawsuits pending, seven of which involve The Citadel's former summer camp (collectively, "summer camp cases"). In the opinion of management and counsel, the risk of material loss in excess of insurance coverage for these cases is not likely. Therefore, an estimated liability has not been recorded. In the opinion of management and counsel, the risk of material loss in excess of insurance coverage for the remaining four, state court cases, is not likely.

## **Summer Camp Cases**

## Background:

From 1957 until 2006, The Citadel operated a summer camp for children between 10 and 15 years old. Between 1997 and 2001, "Counselor 1", a 1997 graduate of The Citadel, served in various positions as counselor at the camp. During the summers of 2001, 2002, and 2003, "Counselor 2" served as a counselor, likewise serving in various positions.

In 2001, a camper accused Counselor 1 of sexually assaulting him during the camp. Those accusations ultimately led to Counselor 1's court-martial. Five former campers subsequently filed suit alleging Counselor 1 had assaulted them while at the camp. The Citadel and its general liability insurer, the SCIRF, settled those claims in 2006 for \$3,850,000. The SCIRF paid approximately \$3,300,000 to settle those cases; The Citadel contributed \$500,000 to settle the cases. In 2011, a sixth former camper filed suit against The Citadel. In 2014, a seventh former camper, the older brother of the sixth former camper, also filed suit. In June 2014, the SCIRF, The Citadel's insurer, settled those cases.

# The Military College of South Carolina Notes to the Financial Statements June 30, 2021

#### NOTE 21—CONTINGENCIES AND LITIGATION, Continued

In 2007, a camper from 2002 reported that Counselor 2 had allegedly engaged in sexual misconduct with him during 2002. The former camper alleged Counselor 2 had engaged in similar conduct with other campers during 2001. The Citadel, through its General Counsel, investigated the allegations but found no corroboration. The Citadel did not report the allegations to law enforcement.

In 2011, Counselor 2 was arrested for sexually abusing numerous boys in the Charleston area. In 2012, he was sentenced to 50 years of imprisonment.

## Litigation:

Counselor 1: As noted above, seven former campers filed a total of eight cases against The Citadel related to Counselor 1's conduct (Camper Six filed both a general liability lawsuit against The Citadel in state court and a Section 1983 lawsuit against individual defendants in federal court). The original five plaintiffs settled their claims with The Citadel and the SCIRF in June 2006. Campers six and seven settled their claims in June 2014.

Counselor 2: Eleven plaintiffs filed a total of 22 cases against The Citadel and four of its employees in connection with Counselor 2's actions. All 11 filed cases in state court against The Citadel alleging gross negligence against the school. The Citadel settled two of the cases during the Spring of 2017. Thirteen of those cases have been dismissed in total: all ten cases filed in federal court are ended, and three of the twelve cases filed in state court have ended. The Citadel, through the South Carolina Insurance Reserve Fund, has settled two more. The Citadel believes the seven remaining cases, all of which are still pending in state court, are controlled by the opinions issued by the South Carolina Court of Appeals in 2016. Those opinions affirmed the trial court's decision to grant The Citadel summary judgment in two cases several years ago. The plaintiffs asked the Supreme Court to reverse those decisions, but that Court denied those requests in early 2018.

In the meantime, the trial court informally stayed any further proceedings in the remaining cases, pending a final decision by the Supreme Court. The Citadel strongly believes the Court of Appeals' decisions mandates dismissal of the remaining cases, and is working with plaintiffs' counsel to obtain voluntary dismissals in them. If the attorneys refuse, the school will move for summary judgment, and expects the same trial judge that previously granted summary judgment to the school to do so again.

Six of these plaintiffs also filed suit in federal court against the President of The Citadel (the "President"), the General Counsel of The Citadel, the former director of the summer camp, and the former executive assistant to the President. The plaintiffs brought claims pursuant to Section 1983, alleging the defendants either (1) conspired to violate their civil rights by failing to report Counselor 2 in 2007 or (2) violated their civil rights by failing to report Counselor 2 in 2007. However, in 2014, the District Court granted the President summary judgment in two nearly identical cases. The Fourth Circuit Court of Appeals subsequently affirmed the District Court's decision, and in January 2016, the United States Supreme Court denied those plaintiffs' petitions for a writ of certiorari. As a direct result of the United States Supreme Court's action, the District Court immediately granted summary judgment in two additional cases, and the plaintiffs in those cases immediately appealed. The District Court stayed the remaining four cases pending the decision of the Fourth Circuit in the two cases currently before it. In November 2016, the Fourth Circuit affirmed the trial court's grant of summary judgment to The Citadel. The plaintiffs did not petition for reconsideration or petition the United States Supreme Court for a writ of certiorari, therefore those cases have ended. The remaining four cases pending in District Court have also ended, as the Court's stay became a final order of dismissal upon the Fourth Circuit's affirmance in November.

The SCIRF has defended The Citadel pursuant to a \$1 million insurance policy in all of these cases. Under the Tort Claims Act, The Citadel's liability is capped at \$300,000 per plaintiff, and \$600,000 per occurrence.

# The Military College of South Carolina Notes to the Financial Statements June 30, 2021

## NOTE 21—CONTINGENCIES AND LITIGATION, Continued

#### **Other Cases**

In August 2019 a cadet at The Citadel from August 2015 until May 2018, filed suit against the College alleging sexual misconduct by an employee of The Citadel during the 2017-2018 academic year. When The Citadel learned of the allegations against the employee in May 2018, The Citadel immediately removed him from service and prohibited him from having any interaction with cadets. The Citadel also reported the student's allegations to the South Carolina Law Enforcement Division ("SLED"), which immediately launched an investigation into the cadet's allegations. SLED arrested the employee and charged him with criminal sexual conduct, third degree, and providing alcohol to an underage person. The Citadel terminated the employee the following day. The Ninth Circuit Solicitor's Office subsequently dismissed the charge of criminal sexual conduct, but the charge of providing alcohol is still pending.

Doe has alleged causes of action against The Citadel for negligence/gross negligence in failing to protect him from the employee's action, and also for negligence/gross negligence in hiring, retaining and supervising the employee. Doe also alleges The Citadel violated Title IX by failing to have processes and procedures in place to prevent harassment and abuse. Doe further alleges causes of action against the employee and The Citadel for reckless infliction of emotional distress, intentional infliction of emotional distress, invasion of privacy, assault, battery, false imprisonment and sexual harassment. At the same time that The Citadel notified SLED of Doe's allegations, it also commissioned an independent Title IX investigation into those claims, as well as the school's knowledge and response. Based, in part, on that investigation, The Citadel does not believe the case poses a threat beyond the limits of its insurance.

The Citadel is involved in other legal proceedings and claims with various parties which arose in the normal course of business and cover a range of matters. Included among these matters are two lawsuits by former cadets who allege the school violated their civil rights in the course of disciplining them. One of those cadets returned to The Citadel, graduated, and subsequently worked for the school. The other former cadet withdrew and never returned. A third matter includes a lawsuit by a former cadet who alleged that The Citadel infirmary failed to diagnose certain medical conditions. In the opinion of management and counsel, the risk of material loss in excess of insurance coverage for all of these matters is remote, and the outcome of the legal proceedings is not expected to have a material effect on the financial position of The Citadel. Therefore, an estimated liability has not been recorded.

## **Other Possible Contingencies**

The Citadel participates in certain federal programs. These programs are subject to financial and compliance audits by the grantor or its representatives. Such audits could lead to requests for reimbursement to the grantor agency for expenditures disallowed under terms of the grant. Management believes disallowances, if any, will not be material.

# The Military College of South Carolina Notes to the Financial Statements June 30, 2021

#### NOTE 22—OPERATING EXPENSES BY FUNCTION

For the year ended June 30, 2021, operating expenses by functional classification are summarized as follows:

	and	pensation Employee Senefits	ipplies and Services	Util	ities	holarships and ellowships	Depre	eciation	Total	
Instruction	\$	36,540,008	\$ 2,588,455	\$	-	\$ 90,612	\$	-	\$ 39,219,	074
Research		758,124	990,247		-	519,894		-	2,268,	,265
Public Service		91,262	102,235		-	491		-	193,	,988
Academic Support		7,651,593	1,719,702		-	504,452		-	9,875,	,747
Student Services		8,112,854	1,957,878		221	1,488,426		-	11,559,	,379
Institutional Support Operations and		9,568,059	3,992,417		-	32,165		-	13,592,	641
Maintenance of Plant Scholarships and		7,551,598	2,654,186	2,4	02,307	-		-	12,608,	091
Fellowships		-	360,476		-	2,084,861		-	2,445,	,337
Auxiliary Enterprises		11,511,592	18,808,054	1,1	98,024	30,500		-	31,548,	,169
Depreciation		<u> </u>	 <u> </u>			 <u> </u>	5,2	252,479	5,252,	,479
Total Operating Expenses	\$	81,785,090	\$ 33,173,650	\$ 3,6	00,552	\$ 4,751,401	\$ 5,2	252,479	\$128,563,	172

#### **NOTE 23—ATHLETIC GRANT-IN-AID**

The College's athletic grant-in-aid is athletic scholarships funded by private donations through TCBF to The Citadel. The Citadel annually awards athletic scholarships in excess of the support from TCBF, thus additional budgeted supplements are required from The Trust and The Citadel (via auxiliary surpluses) to help fund this aid. The Citadel's Athletic Department is a self-supporting operating unit that is responsible for covering any unfunded balances in athletic grant-in-aid through its annual operating surpluses.

The Athletic Department revenues are largely dependent upon attendance at sporting events, while expenses are driven by scholarships, faculty maintenance, and compensation. The College closely monitors the financial position of the department to ensure long-term success. The College's bondholder of the Series 2015 Athletic Faculties Revenue Board requires a bond coverage ratio of 100%. As of June 30, 2021, management believes the College reported an above adequate bond coverage ratio for the Series 2015 Athletic Faculties Revenue Bond.

#### NOTE 24—COVID-19

In March 2020, the World Health Organization declared the outbreak of public health emergency associated with the 2019 Novel Coronavirus ("COVID-19") a pandemic. The Citadel has not been immune to the impact of the COVID-19 pandemic. During fiscal year 2021, various events were cancelled or rescheduled to later dates due to the evolving nature of the COVID-19 pandemic which led to decreased revenues. Prior to fiscal year-end, The Citadel received \$3,698,438 from the Higher Education Relief Fund II (HEERF II) which was authorized under the Coronavirus Response and Relief Supplemental Appropriations Act (CRRSAA) of 2021. The HEERF II funds are included in nonoperating federal grants and contracts on the Schedule of Revenues, Expenses, and Changes in Net position. The student aid portion of the funds totaled \$1,249,579 and the institutional portion of the funds totaled \$2,488,859. The student aid portion was distributed directly to students as emergency financial aid grants as required under the federal program and the institutional portion of the funds were used for COVID-19 related expenses and recovery of lost revenue due to COVID-19. The Citadel received \$6,849,696 from the SC Accelerate program from the State of South Carolina as direct reimbursement of COVID-19 related expenses during fiscal year 2021.

# The Military College of South Carolina Notes to the Financial Statements June 30, 2021

## **NOTE 25—SUBSEQUENT EVENTS**

The Citadel has evaluated subsequent events through October 1, 2021, which is the date the financial statements were available to be issued.

THE CITADEL

# The Military College of South Carolina Schedule of The Citadel's Proportionate Share of the Net Pension Liability For the Years Ended June 30, 2014 Through June 30, 2021

Fiscal Year	The Citadel's Proportion of the Net Pension Liability	Pr S	he Citadel's oportionate hare of the Net Pension Liability	To Pa	he Citadel's otal Covered nyroll During Measurement Period	The Citadel's Proportionate Share of the Net Pension Liability as a Percentage of Total Covered Payroll	Plan Fiduciary Net Position as a Percentage of the Total Pension Liability
South Carolina Re	etirement System (S	CRS	5)				
2021	0.378334%	\$	96,671,046	\$	48,486,865	199.38%	50.70%
2020	0.387627%		88,511,328		48,964,334	180.77%	54.40%
2019	0.387908%		86,917,934		47,770,656	181.95%	54.10%
2018	0.368970%		83,060,931		47,067,006	176.47%	53.30%
2017	0.365879%		78,151,289		43,430,316	179.95%	52.90%
2016	0.368400%		69,867,963		42,226,239	165.46%	56.99%
2015	0.364117%		62,688,876		40,281,067	155.63%	59.90%
2014	0.364117%		65,309,600		39,597,063	164.94%	56.39%
Police Officers' Re	etirement System (F	OR	S)				
2021	0.066526%	\$	2,206,127	\$	976,411	225.94%	58.80%
2020	0.060844%		1,743,752		987,936	176.50%	62.70%
2019	0.495790%		1,404,845		882,669	159.16%	61.70%
2018	0.052500%		1,438,160		686,248	209.57%	60.90%
2017	0.060320%		1,530,078		769,034	198.96%	64.60%
2016	0.061650%		1,343,594		763,719	175.93%	64.57%
2015	0.063290%		1,311,984		760,247	172.57%	62.98%
2014	0.063290%		1,311,934		760,247	172.57%	62.98%

This data is presented for those years in which information is available.

# The Military College of South Carolina Schedule of The Citadel's Pension Contributions (Unaudited) For the Years Ended June 30, 2011 Through June 30, 2021

Fiscal Year	Actuarial Required Pension Contribution	Actual Pension Contributions	Contribution Deficiency (Excess)	The Citadel's Total Covered Payroll	Contributions as a Percentage of Total Covered Payroll
South Carol	lina Retirement Syst	em (SCRS)			
2021	\$ 3,755,282	\$ 3,755,282	\$ -	\$ 48,964,334	7.67%
2020	3,857,503	3,857,503	-	47,770,656	8.08%
2019	3,567,024	3,567,024	-	47,067,006	7.58%
2018	3,362,502	3,362,502	-	43,430,316	7.74%
2017	4,234,165	4,234,165	-	42,226,239	10.03%
2016	3,919,630	3,919,630	-	40,281,067	9.73%
2015	3,765,017	3,765,017	-	39,597,063	9.51%
2014	3,545,182	3,545,182	-	39,597,063	8.95%
2013	3,458,611	3,458,611	-	37,171,451	9.30%
2012	2,864,624	2,864,624	-	35,317,858	8.11%
Police Offic	ers' Retirement Syst	em (PORS)			
2021	\$ 166,285	\$ 166,285	\$ -	\$ 987,936	16.83%
2020	168,341	168,341	-	882,669	19.07%
2019	140,735	140,735	-	686,248	20.51%
2018	100,803	100,803	-	706,945	14.26%
2017	97,840	97,840	-	769,034	12.72%
2016	105,665	105,665	-	763,719	13.84%
2015	102,415	102,415	-	761,174	13.45%
2014	97,735	97,735	-	760,247	12.86%
2013	93,510	93,510	-	728,123	12.84%
2012	85,649	85,649	-	681,226	12.57%

# The Military College of South Carolina Schedule of The Citadel's Proportionate Share of the Net OPEB Liability (Unaudited) For the Years Ended June 30, 2017 Through June 30, 2021

Fiscal Year	ear Liability		The Citadel's Proportionate Share of the Net OPEB Liability		he Citadel's otal Covered ayroll During Measurement Period	The Citadel's Proportionate Share of the Net OPEB Liability as a Percentage of Total Covered Payroll	Plan Fiduciary Net Position as a Percentage of the Total OPEB Liability	
South Caro	lina Retiree Health	Insu	rance Trust Fu	nd (S	CRHITF)			
2021	0.541909%	\$	97,822,413	\$	49,463,276	197.77%	8.39%	
2020	0.556303%		84,121,495		49,952,269	168.40%	8.44%	
2019	0.553743%		78,468,622		48,653,325	161.28%	7.91%	
2018	0.540944%		73,269,979		47,753,254	153.43%	7.60%	
2017	0.540944%		78,267,191		44,199,350	177.08%	Not Available	
South Caro	lina Long-term Disa	bilit	y Insurance Tru	ust Fu	ind (SCLTDITF)			
2021	0.307601%	\$	933		(1)	(1)	99.29%	
2020	0.315036%		6,201		(1)	(1)	95.17%	
2019	0.319095%		9,768		(1)	(1)	92.20%	
2018	0.318105%		5,767		(1)	(1)	95.29%	
2017	0.318105%		2,208		(1)	(1)	Not Available	

<sup>(1)</sup> Contributions to the SCLTDITF are based upon a fixed fee per covered employee. Therefore covered payroll is not applicable to the SCLTDITF.

This data is presented for those years in which information is available.

# The Military College of South Carolina Schedule of The Citadel's OPEB Contributions (Unaudited) For the Years Ended June 30, 2017 Through June 30, 2021

Fiscal Year South Care	·			ctual OPEB		Contribution Deficiency (Excess)		he Citadel's otal Covered Payroll	Contributions as a Percentage of Total Covered Payroll	
2021	\$	3,091,455	\$	3,091,455	\$	-	\$	49,952,269	6.19%	
2021	Y	3,122,017	Ą	3,122,017	Y	_	Ų	48,653,325	6.42%	
				•						
2019		2,943,526		2,943,526		-		47,753,254	6.16%	
2018		2,626,429		2,626,429		-		44,199,350	5.94%	
2017		2,431,382		2,431,382		-		42,989,958	5.66%	
South Card	olina L	ong-term Disa	ability	Insurance Tru	ust F	und (SCLTDITF)				
2021	\$	23,042	\$	23,042	\$	-		(1)	(1)	
2020		23,249		23,249		-		(1)	(1)	
2019		23,226		23,226		-		(1)	(1)	
2018		23,094		23,094		-		(1)	(1)	
2017		23,026		23,026		-		(1)	(1)	

<sup>(1)</sup> Contributions to the SCLTDITF are based upon a fixed fee per covered employee. Therefore covered payroll is not applicable to the SCLTDITF.

This data is presented for those years in which information is available.



# Report of Independent Auditor on Internal Control over Financial Reporting and on Compliance and Other Matters Based on an Audit of Financial Statements Performed in Accordance with Government Auditing Standards

To the Members of the Board of Visitors The Citadel, The Military College of South Carolina Charleston, South Carolina

We have audited, in accordance with the auditing standards generally accepted in the United States of America and the standards applicable to financial audits contained in Government Auditing Standards issued by the Comptroller General of the United States, the financial statements of the business-type activities, the fiduciary activities and the non-governmental discretely presented component units of The Citadel, The Military College of South Carolina ("The Citadel"), a component unit of the state of South Carolina, as of and for the year ended June 30, 2021, and the related notes to the financial statements, which collectively comprise The Citadel's basic financial statements, and have issued our report thereon dated October 1, 2021. Our report includes a reference to other auditors who audited the financial statements of The Citadel Foundation. The Citadel Brigadier Foundation, and The Citadel Real Estate Foundation (non-governmental discretely presented component units of The Citadel), as described in our report on The Citadel's financial statements. The financial statements of The Citadel Foundation, The Citadel Brigadier Foundation, and The Citadel Real Estate Foundation (nongovernmental discretely presented component units of The Citadel) were not audited in accordance with Government Auditing Standards, and accordingly, this report does not include reporting on internal control over financial reporting or compliance and other matters associated with The Citadel Foundation, The Citadel Brigadier Foundation, and The Citadel Real Estate Foundation (non-governmental discretely presented component units of The Citadel) or that are reported on separately by those auditors who audited the financial statements of The Citadel Foundation, The Citadel Brigadier Foundation, and The Citadel Real Estate Foundation (nongovernmental discretely presented component units of The Citadel).

## **Internal Control over Financial Reporting**

In planning and performing our audit of the financial statements, we considered The Citadel's internal control over financial reporting ("internal control") as a basis for designing audit procedures that are appropriate in the circumstances for the purpose of expressing our opinions on the financial statements, but not for the purpose of expressing an opinion on the effectiveness of The Citadel's internal control. Accordingly, we do not express an opinion on the effectiveness of The Citadel's internal control.

A *deficiency in internal control* exists when the design or operation of a control does not allow management or employees, in the normal course of performing their assigned functions, to prevent, or detect and correct, misstatements on a timely basis. A *material weakness* is a deficiency, or a combination of deficiencies, in internal control, such that there is a reasonable possibility that a material misstatement of the entity's financial statements will not be prevented, or detected and corrected on a timely basis. A *significant deficiency* is a deficiency, or a combination of deficiencies, in internal control that is less severe than a material weakness, yet important enough to merit attention by those charged with governance.

Our consideration of internal control was for the limited purpose described in the first paragraph of this section and was not designed to identify all deficiencies in internal control that might be material weaknesses or significant deficiencies. Given these limitations, during our audit we did not identify any deficiencies in internal control that we consider to be material weaknesses. However, material weaknesses may exist that have not been identified.

## **Compliance and Other Matters**

As part of obtaining reasonable assurance about whether The Citadel's financial statements are free from material misstatement, we performed tests of its compliance with certain provisions of laws, regulations, contracts, and grant agreements, noncompliance with which could have a direct and material effect on the financial statements. However, providing an opinion on compliance with those provisions was not an objective of our audit and, accordingly, we do not express such an opinion. The results of our tests disclosed no instances of noncompliance or other matters that are required to be reported under *Government Auditing Standards*.

## **Purpose of this Report**

The purpose of this report is solely to describe the scope of our testing of internal control and compliance and the results of that testing, and not to provide an opinion on the effectiveness of The Citadel's internal control or on compliance. This report is an integral part of an audit performed in accordance with *Government Auditing Standards* in considering The Citadel's internal control and compliance. Accordingly, this communication is not suitable for any other purpose.

Greenville, South Carolina

Cherry Beleasert LLP

October 1, 2021