ANNEX J- Dress Whites

A. Dress Whites

1. Authorization for Wear: The Dress White uniform is authorized for seasonal wear by all members of the Corps of Cadets. The cadet dress white uniform is intended for wear during periods of duty requiring a more formal uniform (formal ceremonies, Chapel, President's Office), authorized leave and other occasions as directed by The Commandant—usually during warm weather. May be worn under arms (See Para VI).

2. Fit.

- i. Knee-length Skirts— skirt length will not be more than one inch above or 2 inches below the crease in the back of the knee.
- ii. The length of the coat will be even with the bottom of the wearer's buttocks.


3. Composition:

- i. White Dress Blouse.
- ii. White regular or high-rise Trousers—high-rise trousers worn with suspenders
 - a. Females may substitute white skirt for leave, chapel, or dances
- iii. Black web belt, with brass tips; belt buckle, solid brass.
- iv. White crew neck undershirt.
- v. Black Oxford shoes, with black socks.
 - b. Female cadets may wear plain black military pumps (without straps or buckles) with 1 ½ inch heel, with neutral or off-black panty hose when wearing the white uniform skirt.
- vi. Headgear—white service cap.
- vii. Shoulder Boards— blue with appropriate class stripe, affixed.
 - a. Class insignia of approved pattern will be worn to designate a cadet's class:
 - b. Three stripes for First Class; two stripes for Second Class; one stripe for Third Class. See picture, this Chapter).
 - c. Cadets holding rank will wear the appropriate insignia on each shoulder board, with the bottom of the rank two inches from the outside edge of each shoulder board.
- viii. Wool sash—red or blue.
 - c. Red sash is the badge of cadet rank for cadet officers and those NCOs authorized to carry the sword.
 - d. Blue sash is the badge for Presidential Aides and Chapel Ushers.
- ix. Purse—black military style, 8 ½ x 11 inch, with or without strap (Optional-females only).

4. Insignia and Accouterments:

- i. On the Dress White Blouse, ribbons are worn centered and 1/8 inch from the top of the left breast pocket. Ribbons are worn from wearer's right to left in order of precedence. If more than one row of ribbons is required, the top row of ribbons will be higher in precedence.
- ii. When marksmanship and Dean's List badges are worn together, the space between is 1 inch
- iii. If authorized, gold stars will be worn on each side of the collar, centered in the middle of the collar band, one inch back from the SC device.
- iv. Authorized insignia and accouterments:
 - a. Rank insignia, non-subdued.
 - S.C. Devices: Will be worn on both sides of the collar of the Dress White Blouse, centered from top to bottom, parallel to and one inch back from front edge of collar.
 - c. Gold academic stars.

- i. If authorized, one ¾ inch five pointed gold star will be worn on each side of the collar, centered in the middle of the collar band, one inch back from the SC Insignia.
- d. Dean's List badge
 - i. When worn alone, it will be centered on the flap of the left breast pocket of the Dress White Blouse with the point of the wreath even with the top seam of the pocket. The Dean's List badge takes precedence when worn with other badges. It is placed to the wearer's right of these badges.
- e. R.O.T.C contract/ scholarship badge.
- f. R.O.T.C. distinguished cadet badge.
- g. U.S. Military branch insignia (for seniors who have been assigned branch designations).
- h. Foreign Military contract or scholarship badge.
- i. RECONDO badge.
- j. Special skill identifier badges (basic parachutist, rigger, air assault, etc).
- k. Citadel award or participation ribbons.
- I. U.S. Military award ribbons (not to be worn mixed with Citadel ribbons).






Dress Whites with Skirt



Dress Whites




Rank centered with bottom two inches from end of board

Shoulder Board Class Stripe/Rank Insignia, Dress Whites



Drill Master badge worn centered On wearers right pocket





Dress Whites Under Arms, Sword

Webbing routed through epaulets

Top of chest plate is oriented towards wearers right shoulder

Chest plate covers second button. Top and Bottom are in line with vertical seam of blouse

Right side of buckle in line with vertical seam of blouse and covers 2nd button from bottom





Bottom of cross webbing tucked neatly under waist belt

Cartridge box parallel to waist belt, top flush with bottom edge of waist belt

Dress Whites Under Arms, Rifle

This Page Intentionally Left Blank